



FEDERAL BUREAU OF PRISONS ANNUAL FINANCIAL STATEMENTS FISCAL YEAR 2012

U.S. Department of Justice Office of the Inspector General Audit Division

> Audit Report 13-09 January 2013

FEDERAL BUREAU OF PRISONS ANNUAL FINANCIAL STATEMENTS FISCAL YEAR 2012

OFFICE OF THE INSPECTOR GENERAL COMMENTARY AND SUMMARY

This audit report contains the Annual Financial Statements of the Federal Bureau of Prisons (BOP) for the fiscal years (FY) ended September 30, 2012, and September 30, 2011. Under the direction of the Office of the Inspector General (OIG), KPMG LLP performed the BOP's audit in accordance with auditing standards generally accepted in the United States of America. The audit resulted in an unqualified opinion on the FY 2012 financial statements. An unqualified opinion means that the financial statements present fairly, in all material respects, the financial position and the results of the entity's operations in conformity with U.S. generally accepted accounting principles. For FY 2011, the BOP also received an unqualified opinion on its financial statements (OIG Report No. 12-09).

KPMG LLP also issued reports on internal control over financial reporting and on compliance and other matters. For FY 2012, the auditors did not identify any significant deficiencies in the *Independent Auditors' Report on Internal Control over Financial Reporting*.

No instances of non-compliance or other matters that are required to be reported under *Government Auditing Standards* were identified during the audit in the FY 2012 *Independent Auditors' Report on Compliance and Other Matters.* Additionally, KPMG LLP's tests disclosed no instances in which the BOP financial management systems did not substantially comply with the *Federal Financial Management Improvement Act of 1996*.

The OIG reviewed KPMG LLP's reports and related documentation and made necessary inquiries of its representatives. Our review, as differentiated from an audit in accordance with *Government Auditing Standards*, was not intended to enable us to express, and we do not express, an opinion on the BOP's financial statements, conclusions about the effectiveness of internal control, conclusions on whether the BOP's financial management systems substantially complied with the *Federal Financial Management Improvement Act of 1996*, or conclusions on compliance with laws and regulations. KPMG LLP is responsible for the attached auditors' reports dated November 5, 2012, and the conclusions expressed in the

reports. However, our review disclosed no instances where KPMG did not comply, in all material respects, with auditing standards generally accepted in the United States of America.

FEDERAL BUREAU OF PRISONS ANNUAL FINANCIAL STATEMENTS FISCAL YEAR 2012

TABLE OF CONTENTS

MANAGEMENT'S DISCUSSION AND ANALYSIS
INDEPENDENT AUDITORS' REPORTS
REPORT ON FINANCIAL STATEMENTS
REPORT ON INTERNAL CONTROL OVER FINANCIAL REPORTING23
REPORT ON COMPLIANCE AND OTHER MATTERS
PRINCIPAL FINANCIAL STATEMENTS AND RELATED NOTES
CONSOLIDATED BALANCE SHEETS
CONSOLIDATED STATEMENTS OF NET COST
CONSOLIDATED STATEMENTS OF CHANGES IN NET POSITION
COMBINED STATEMENTS OF BUDGETARY RESOURCES
NOTES TO THE PRINCIPAL FINANCIAL STATEMENTS
REQUIRED SUPPLEMENTARY INFORMATION
CONSOLIDATED DEFERRED MAINTENANCE
COMBINING STATEMENTS OF BUDGETARY RESOURCES BROKEN DOWN BY MAJOR BUDGET ACCOUNT
OTHER ACCOMPANYING INFORMATION
COMBINED SCHEDULE OF SPENDING71
TREASURY SYMBOL MATRIX
PRISONER CAPACITY REQUIREMENTS73
OPERATING LEASES AS OF SEPTEMBER 30, 201274

This page intentionally left blank.

U.S. DEPARTMENT OF JUSTICE

BUREAU OF PRISONS

MANAGEMENT'S DISCUSSION & ANALYSIS (UNAUDITED)



This page intentionally left blank.



U.S. Department of Justice Bureau of Prisons Management's Discussion & Analysis

MISSION

It is the mission of the Federal Bureau of Prisons to protect society by confining offenders in the controlled environments of prisons and community-based facilities that are safe, humane, cost-efficient, and appropriately secure, and that provide work and other self-improvement opportunities to assist offenders in becoming law-abiding citizens.

ORGANIZATION STRUCTURE

The Bureau of Prisons (BOP) encompasses the activities of the Trust Fund and appropriated activities. It does not include the Federal Prison Industries, Inc. (FPI) (also called UNICOR) which is a separate reporting component of the Department of Justice (DOJ).

As of September 30, 2012, the **BOP** was comprised of 118 institutions, six regional offices, two staff training centers, 28 community corrections offices, and a Central Office, or headquarters, in Washington, D.C. The Executive Office of the Director provides overall direction for agency operations, with nine central office divisions, each led by a member of the BOP's Executive Staff, providing operational and policy direction. The Central Office manages the security and correctional operations of the BOP, the medical and psychiatric programs, and food and nutritional programs. Additionally, the Central Office plans for the acquisition, construction, staffing of new facilities, oversees budget development and execution, contracting, property management, and financial management. Additional operational support and direction are provided for community corrections and detention programs, legal counsel, public affairs, information resources, and human resources management.

The **National Institute of Corrections** (NIC), one of the BOP's Salaries and Expenses activities, provides technical assistance and training for state and local correctional agencies across the nation. The NIC supports the BOP's goal of building partnerships with community, state, local, and other entities. The **Program Review Division** (PRD) performs oversight over the BOP's programs through a rigorous review process that measures program effectiveness and adequacy of internal controls. The **Administration Division** (ADM) provides resources and support for the BOP to perform effectively and efficiently. This includes the development of budget requests, the stewardship of financial resources, and procurement and property management; the coordination and analysis of information related to capacity; the selection of sites for new prison construction; the design and construction of new correctional facilities; and the renovation and maintenance of existing facilities. The **Correctional Programs Division**



(CPD) develops activities and programs designed to appropriately classify inmates, eliminate inmate idleness, and develop the skills necessary to facilitate the successful reintegration of inmates into their communities upon release. The Health Services Division (HSD) has responsibilities in medical care, safety and environmental health, and food services. The health care mission is to deliver necessary health care to inmates. The occupational safety and environmental health mission is to provide a safe and healthy environment for staff and inmates. The food service mission is to provide healthy and appetizing meals that meet the needs of the general population. The Human Resource Management Division (HRMD) is designed to oversee and administer personnel policy and programs developed to address the needs of Bureau employees covering all areas of personnel management. The Industries, Education, and Vocational Training Division (IE&VT) encompasses the FPI program and the Bureau's Education and Inmate Transition Program. The Education Branch oversees the Bureau's recreation programs and the Bureau's education and vocational training programming. The Inmate Transition Branch works to enhance inmates' post-release employment opportunities and also oversees the Bureau's Volunteer Management Program. The Information, Policy and Public Affairs Division (IPPA) collects, develops, and disseminates useful, accurate, and timely information to BOP staff, DOJ, Congress, other government agencies, and the public. The Office of General Counsel (OGC) provides effective legal advice, assistance, and representation to officials of the Federal Bureau of Prisons.

The **Trust Fund** was created in the early 1930s to allow inmates a means to purchase additional products and services above the necessities provided by appropriated Federal funds (e.g., personal grooming products, snacks, postage stamps, and telephone services). The Trust Fund is a self-sustaining trust revolving fund account that is funded through sales of goods and services to inmates.

The BOP is subdivided into **six geographical regions** (see Attachment A), each managed by a Regional Director. Regions are staffed with personnel who provide operational guidance and support to the field locations in management and administrative areas such as financial management, budgeting, technical assistance, personnel, and correctional management.

In the fiscal year 2012, the BOP operated 118 institutions spanning four main security levels in its efforts to provide secure and cost effective housing to a broad spectrum of offenders. Institutions are assigned a security classification based in part on the physical design of each facility. The four security levels are minimum, low, medium, and high. In addition, **administrative** facilities are institutions with special missions, including: detention of noncitizen or pretrial offenders, treatment of inmates with serious or chronic medical problems, and containment of extremely violent or dangerous inmates. Administrative facilities are capable of housing inmates of all security categories.



FINANCIAL STRUCTURE

The BOP was provided two appropriations by Congress for fiscal year 2012: **Salaries and Expenses** and **Buildings and Facilities.** The Salaries and Expenses (S&E) portion includes annual and multi-year appropriations, while Buildings and Facilities (B&F) is a no-year appropriation. The **Trust Fund** receives spending authority from offsetting collections for revenue earned through the sale of goods and services.

The S&E appropriations are annual and multi-year appropriations that support costs associated with the care and custody of all Federal offenders in Federal institutions and contract facilities, and the maintenance and operational costs associated with the upkeep of Federal facilities, regional offices, staff training centers, and administrative offices.

The B&F appropriation is a no-year appropriation that supports site planning, acquisition, and construction of new facilities. The B&F appropriation also supports the remodeling, renovating, and equipping of existing facilities for penal and correctional use.

ANALYSIS OF FINANCIAL STATEMENTS

Highlights of the financial and budgetary information presented in the financial statements follows.

Assets: The BOP's Consolidated Balance Sheets as of September 30, 2012, shows \$7.798 billion in total assets, a decrease of \$99 million from the previous year's total assets of \$7.897 billion. General Property, Plant and Equipment, Net was \$6.287 billion, which represents 81 percent of total assets.

Liabilities: Total BOP liabilities were \$1.988 billion as of September 30, 2012, an increase of \$12 million from the previous year's total liabilities of \$1.976 billion. Actuarial FECA liabilities were \$853 million and Accounts Payable was \$340 million, which represents 43 percent and 17 percent of total liabilities respectively.

Net Cost of Operations: The Consolidated Statements of Net Cost presents the BOP's gross and net cost by strategic goals 2 and 3. The net cost of the BOP's operations totaled \$7.097 billion for the fiscal year ended September 30, 2012, an increase of \$263 million (4 percent) from the previous year's net cost of operations of \$6.834 billion.



Consistent with the Government Performance and Results Act (GPRA), the BOP has a formal strategic planning process that feeds into the Department's strategic plan. The BOP sets goals, measures performance, and reports annually on its actual performance compared to its goals. The Office of Management and Budget (OMB) Circular A-136 and the Statement of Federal Financial Accounting Standard (SFFAS) No. 15, "Management's Discussion and Analysis – Standards," require agencies to present the most significant performance measures related to information on major goals from the agency's strategic plan. Reported measures are also linked to the DOJ Strategic Goal 2, "Prevent Crime, Protect the Rights of the American People, and Enforce Federal Law," and Strategic Goal 3, "Ensure and Support the Fair, Impartial, Efficient, and Transparent Administration of Justice at the Federal, State, Local, Tribal, and International Levels." Tables 1 and 2 summarize the activity on the BOP's Consolidated Statements of Changes in Net Position and Consolidated Statements of Net Cost. The tables show the funds provided to the BOP for the fiscal years ended September 30, 2012 and 2011 for the purpose of achieving the strategic goals.



Table 1. Source of BOP Resources(Dollars in Thousands)

Source	FY 2012	FY 2011	Change %	
Earned Revenue	\$ 410,305	\$ 385,676	6%	
Budgetary Financing Sources				
Appropriations Received	6,641,281	6,394,155	4%	
Appropriations Transferred-In/Out	(562)	(1,834)	-69%	
Other Adjustments and Other Budgetary Financing Sources	(45,000)	(12,788)	252%	
Other Financing Sources				
Donations and Forfeitures of Property	30	226	-87%	
Transfers-In/Out Without Reimbursement	151,645	1,413	10,632%	
Imputed Financing from Costs Absorbed by Others	238,018	262,524	-9%	
Total	\$ 7,395,717	\$ 7,029,372	5%	

Table 2. How BOP Resources are Spent
(Dollars in Thousands)

Strategic Goal (SG)	FY 2012	FY 2011	Change %
SG 2: Prevent Crime, Protect the Rights of the American People, and Enforce Federal Law			
Gross Cost	\$ 7,242	\$ 6,613	
Less: Earned Revenue	-	-	
Net Cost	\$ 7,242	\$ 6,613	10%
SG 3: Ensure and Support the Fair, Impartial, Efficient, and Transparent Administration of Justice at the Federal, State, Local, Tribal, and International Levels			
Gross Cost	\$ 7,499,577	\$ 7,213,365	
Less: Earned Revenue	410,305	385,676	
Net Cost	\$ 7,089,272	\$ 6,827,689	4%
Total Gross Cost	\$ 7,506,819	\$ 7,219,978	
Less: Total Earned Revenue	410,305	385,676	
Total Net Cost of Operations	\$ 7,096,514	\$ 6,834,302	4%



2012 Financial Highlights

Strategic Goal 2: Prevent Crime, Protect the Rights of the American People, and Enforce Federal Law

Strategic Goal 2, Prevent Crime, Protect the Rights of the American People, and Enforce Federal Law, includes preventing, suppressing and intervening in crimes against children. The Adam Walsh Child Protection and Safety Act (Walsh Act) includes a provision for the civil commitment of sexually dangerous persons due for release from BOP custody. To initiate court commitment proceedings, the BOP must certify the inmate as a "sexually dangerous person" as specified in the statute. The BOP does not have an existing performance measure for its Walsh Act efforts.

Strategic Goal 3: Ensure and Support the Fair, Impartial, Efficient, and Transparent Administration of Justice at the Federal, State, Local, Tribal, and International Levels

Strategic Goal 3, Ensure and Support the Fair, Impartial, Efficient, and Transparent Administration of Justice at the Federal, State, Local, Tribal, and International Levels, includes maintaining secure, safe, and humane correctional institutions for sentenced offenders placed in custody. The BOP develops and operates correctional programs that seek a balanced application of the concepts of punishment and deterrence with opportunities to prepare the offender for successful reintegration into society. Through the NIC, the BOP provides assistance to international, Federal, state, and local correctional agencies. The BOP conducts its incarceration function using a range of the BOP operated institutions of varying security levels, as well as the use of privately operated facilities, which includes half-way houses. In addition, the BOP houses all Washington, D.C. adult felons sentenced to a term of confinement. In FY 2012, Goal 3 net costs increased by 4 percent. This is due primarily to the 919 increased number of inmates in the BOP's custody.



PERFORMANCE INFORMATION

Data Reliability And Validity

The BOP views data reliability and validity as critically important in the planning and assessment of our performance. As such, this document includes a discussion of data validation, verification, and any identified data limitations for each performance measurement presented. Each reporting component ensures that data reported meets the following criteria:

At a minimum, performance data are considered reliable if transactions and other data that support reported performance measures are properly recorded, processed, and summarized to permit the preparation of performance information in accordance with criteria stated by management. Performance data need not be perfect to be reliable, particularly if the cost and effort to secure the best performance data possible will exceed the value of any data so obtained.

FY 2012 REPORT ON SELECTED RESULTS

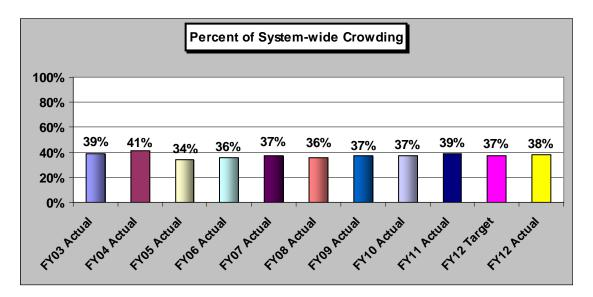
STRATEGIC GOAL 2: Prevent Crime, Protect the Rights of the American People, and Enforce Federal Law. 1 percent of the BOP's Net Costs support this Goal.

STRATEGIC GOAL 3: Ensure and Support the Fair, Impartial, Efficient, and Transparent Administration of Justice at the Federal, State, Local, Tribal, and International Levels. 99.9 percent of the BOP's Net Costs support this Goal.



Performance Measure: Percent of System-wide Crowding in Federal Prisons (% over rated capacity)

Background/Program Objectives: The BOP constantly monitors and reports weekly on facility capacity, population growth, and prisoner crowding. As federal inmate population levels are projected to increase and continue to exceed the rated capacity of the BOP, every possible action is being taken to protect the community, while keeping institutional crowding at manageable proportions to ensure that federal inmates continue to serve their sentences in a safe and humane environment.



FY 2012 Target: 37% FY 2012 Actual: 38%

Discussion of FY 2012 Results: The target crowding level was developed using the DOJ Strategic Plan goal to reduce system-wide crowding in BOP facilities to 30 percent by 2016. During FY 2012, the overall BOP population increased by 919. Although the BOP did not achieve its target for FY 2012, the institution population decreased by 378 and capacity from activating facilities (FCI Mendota, CA and FCI Berlin, NH) increased by 564 beds to achieve a 1 percent reduction in system-wide crowding from FY 2011. Reducing overcrowding remains a high priority for both BOP and DOJ.

The BOP will continue the activation process at FCI Berlin, NH, and the Secure Female FCI Aliceville, AL, in FY 2013, in addition to completing construction of FCI Hazelton, WV, and USP Yazoo City, MS. Dependent on funding, this additional capacity should help alleviate crowding in FY 2013.

U.S. Department of Justice



Data Definitions: The crowding levels are based on a mathematical ratio of the number of inmates divided by the rated capacity of the institutions at each of the specific security levels. The percent of crowding represents the rate of crowding that is over rated capacity. For example, if an institution had a number of inmates that equaled the rated capacity, this would represent 100 percent occupancy, which equals 0 percent crowding. Any occupancy above 100 percent represents a percentage of crowding. System-wide: represents all inmates in BOP facilities and all rated capacity, including secure and non-secure facilities, low, medium, and high security levels, as well as administrative maximum, detention, medical, holdover, and other special housing unit categories. Minimum security facilities: non-secure facilities that generally house non-violent, low risk offenders with shorter sentences. These facilities have limited or no perimeter security fences or armed posts. Low security facilities: double-fenced perimeters, mostly dormitory housing, and strong work/program components. Medium security facilities: strengthened perimeters, mostly cell-type housing, work and treatment programs and a lower inmate-to-staff ratio than low security facilities. High security facilities: also known as U.S. Penitentiaries, highly secure perimeters, multiple and single cell housing, lowest inmate-to-staff ratio, close control of inmate movement.

Data Collection and Storage: Data are gathered from several computer systems. Inmate data are collected on the BOP on-line system (SENTRY). The BOP also utilizes a population forecast model to plan for future contracting and construction requirements to meet capacity needs.

Data Validation and Verification: Subject matter experts review and analyze population and capacity levels daily, both overall and by security level. BOP institutions print a SENTRY report, which provides the count of inmates within every institution cell house. The report further subdivides the cell houses into counting groups, based on the layout of the institution. Using this report, institution staff conduct an official inmate count five times per day to confirm the inmate count within SENTRY. The BOP Capacity Planning Committee (CPC), comprised of top BOP officials, meets bi-monthly to review, verify, and update population projections and capacity needs for the BOP. Offender data are collected regularly from the Administrative Office of the U.S. Courts by the BOP Office of Research and Evaluation in order to project population trends. The CPC reconciles bed space needs and crowding trends to ensure that all available prison space is fully utilized, both in federal prisons and in contract care.

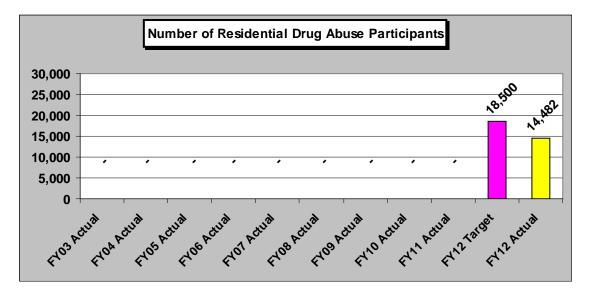
Data Limitations: None known at this time.



Performance Measure (NEW MEASURE): Number of inmate participants in the Residential Drug Abuse Program (RDAP)

Background/Program Objectives: In response to the rapid growth of federal inmates with a diagnoses of a drug use disorder (40 percent of inmates entering the BOP), the BOP continues to develop evidence based treatment practices to manage and treat drug-using offenders. More than half of the BOP's facilities operate an RDAP. RDAP programs are located in a separate unit, away from the general population. The RDAP is based on Cognitive Behavioral Therapy (CBT), wrapped into a modified therapeutic community model of treatment. CBT and therapeutic communities are proven-effective treatment models with inmate populations.

Inmates who participate in RDAP continue with drug abuse treatment when transferred to a Residential Reentry Center in the community while still in BOP custody. The BOP contracts with community-based treatment providers, often the same treatment providers who will continue the offender's course of treatment when released to community supervision. This ensures a continuity of treatment and supervision.



FY 2012 Target: 18,500 FY 2012 Actual: 14,482

Discussion of FY 2012 Results: The Director approved 120 additional RDAP positions expanding the RDAP to allow an additional 1,616 inmates to participate. The BOP opened a RDAP in a United States Penitentiary for the first time in 15 years. A Spanish Language RDAP was approved this year with activation to occur in FY 2013.



Discussion of FY 2012 Results (continued): The target of 18,500 was generated utilizing a calculation of all inmate movement into and out of the RDAP. Through closer review, it was determined this methodology resulted in the potential for the same inmate to be counted twice within the same fiscal year. A more refined methodology to calculate RDAP participation, with significantly less potential for duplication, was recently developed. This more precise methodology will be utilized going forward. Thus, while this change has resulted in the number of participants during the fiscal year being less than the target number, it is a preferred method to report inmate participation in RDAP.

Data Definitions: RDAP - data reported is the actual number of BOP inmates who participated in the RDAP within the Fiscal Year.

Data Collection and Storage: Data is collected/entered into the BOP's SENTRY data system and the Psychology Data System (PDS). Data is collected/entered primarily by Case Managers, Drug Abuse Treatment Specialists and Drug Abuse Treatment Coordinators in the institutions. SENTRY data tracks the inmate's status in RDAP. PDS tracks the inmate's clinical progress, including: treatment plans; 60 day treatment reviews; group contacts; individual contacts; treatment summaries, etc. Current and historical data uploads from SENTRY are provided monthly. (Although weekly data is available for current participants, it is necessary to use the monthly files to match the historical data). A Statistical Analysis Software (SAS) program was written to identify the number of offenders in BOP custody who were identified in SENTRY as DAP PART (Drug Abuse Program Participation) or DAP PART D (Drug Abuse Program Participation Dually Diagnosed – Mental Illness and Drug Abuse) assignments from October 1, 2011 and September 30, 2012. Both SENTRY and PDS are stored electronically. Signed documents are inserted in the inmate's Central File.

Data Validation and Verification: Validation is conducted by the Drug Abuse Program Coordinator through regular treatment meetings, supervision and inmate file and data reviews. Data Verification is conducted through SENTRY data which are monitored by Central Office and the Regional Offices no less than monthly. Also verification is done through routine review of PDS records in the course of daily activities of inmate documentation related to the RDAP. Examples of reviews conducted include, but are not limited to: programs are operating as intended; participant status and progress are documented appropriately; PDS documentation meets the clinical standard as outlined by policy and training; inmates are interviewed for RDAP appropriately; and to ensure all inmates qualified for the RDAP are receiving the RDAP before their release from BOP custody.

Data Limitations: None known at this time.

U.S. Department of Justice



ANALYSIS OF SYSTEMS, CONTROLS, AND LEGAL COMPLIANCE

Federal Managers' Financial Integrity Act of 1982

The Federal Managers' Financial Integrity Act of 1982 (Integrity Act or FMFIA) provides the statutory basis for management's responsibility for and assessment of internal accounting and administrative controls. Such controls include program, operational, and administrative areas, as well as accounting and financial management. The Integrity Act requires Federal agencies to establish controls that reasonably ensure obligations and costs are in compliance with applicable law; funds, property, and other assets are safeguarded against waste, loss, unauthorized use, or misappropriation; and revenues and expenditures are properly recorded and accounted for to maintain accountability over the assets. The Integrity Act also requires agencies to annually assess and report on the internal controls that protect the integrity of Federal programs (FMFIA Section 2) and whether financial management systems conform to related requirements (FMFIA Section 4).

Guidance for implementing the Integrity Act is provided through OMB Circular A-123. In addition to requiring agencies to provide an assurance statement on the effectiveness of programmatic internal controls and conformance with financial systems requirements, the Circular requires agencies to provide an assurance statement on the effectiveness of internal control over financial reporting. The Department requires components to provide both of the assurance statements in order to have the information necessary to prepare the agency assurance statements.

FMFIA Assurance Statement

The Director of the BOP provides Reasonable Assurance that management controls and financial systems met the objectives of Sections 2 and 4 of the FMFIA.

Controls

The BOP has a management control and financial management systems review program as required by the FMFIA. The PRD facilitates, monitors, and evaluates the BOP's implementation of the FMFIA by coordinating management assessments, thereby providing a quality assurance mechanism for the program review process. The PRD conducts reviews for all BOP programs that examine compliance with laws, regulations, and policy. In addition, reviews examine the adequacy of controls, efficiency of operations, and effectiveness in achieving program results. During fiscal years 2012 and 2011, 27 and 35 Financial Management Program Reviews were conducted at field sites and the Central Office, respectively. The reviews covered the areas of Accounting, Budgeting, Laundry, Employee Organizations, Property Management, Commissary, and Warehouse.



Systems

For fiscal year 2012, the BOP's official reports were generated from the Financial Management Information System (FMIS) General Ledger, Cost Reporting, and Expenditure and Allotment reporting facilities. The FMIS General Ledger is supported by the following other systems: SENTRY Property Management System; SENTRY Real Property Management System; Trust Fund Accounting and Commissary System; and National Finance Center Payroll System.

Improper Payments

The Improper Payments Information Act (IPIA) requires a risk assessment in all programs to identify those that are susceptible to significant erroneous payments. Significant erroneous payments are defined by the OMB as annual erroneous payments in a program exceeding both 2.5 percent of program payments and \$10 million. Based on risk assessment comprised of Independent Audit Reports and Internal Control Reviews, in FY 2012, the BOP has determined there were no significant risk programs in which improper payments exceed both 2.5 percent of program payments and \$10 million.

FMFIA Section 2 – Material Weaknesses

Management of the Bureau of Prisons is responsible for establishing and maintaining effective internal control and financial management systems that meet the objectives of the FMFIA. The BOP assessed its internal control over the effectiveness and efficiency of operations and compliance with the applicable laws and regulations in accordance with OMB Circular A-123, Management's Responsibility for Internal Control, as required by Section 2 of the FMFIA. Based on the results of this assessment, the BOP can provide reasonable assurance that its internal control over the effectiveness and efficiency of operations and compliance with applicable laws and regulations as of September 30, 2012, was operating effectively, except for one material weakness of system-wide prison crowding.

The BOP manages the continually growing Federal inmate population by contracting with the private sector and using State and local facilities for certain groups of low-security inmates, expanding existing institutions, and building new facilities. The continued use of these approaches is expected to allow the BOP to keep pace with the growing inmate population and gradually reduce the crowding rate, thereby ensuring safe and secure operations in facilities housing Federal inmates.



FMFIA Section 4 – Material Nonconformances

The BOP management is responsible for ensuring compliance with applicable laws and regulations. To ensure compliance, reviews are performed as discussed above. Specifically, the BOP performed a review of its financial management systems pursuant to Section 4 provisions of the FMFIA. No significant financial management non-conformance was found in this review.

Federal Financial Management Improvement Act of 1996

The Federal Financial Management Improvement Act of 1996 (FFMIA) was designed to improve Federal financial and program managers' accountability, provide better information for decision-making, and improve the efficiency and effectiveness of Federal programs. FFMIA requires agencies to have financial management systems that substantially comply with Federal financial management systems requirements, applicable Federal accounting standards, and the U.S. Standard General Ledger (USSGL) at the transaction level. Furthermore, the Act requires independent auditors to report on agency compliance with the three requirements in the financial statement audit report. The Federal Information Security Management Act (FISMA) states that to be substantially compliant with FFMIA, there are to be no significant deficiencies in information security policies, procedures, or practices.

FFMIA Compliance Determination

During FY 2012, the BOP assessed its financial management systems for compliance with FFMIA and determined that they substantially comply with FFMIA. This determination is based on the results of testing performed for OMB Circular A-123, Appendix A. Consideration was also given to any issues identified during the BOP's financial statement audit.

POSSIBLE FUTURE EFFECTS OF EXISTING EVENTS AND CONDITIONS

Crowding in Federal Prisons

Most of the challenges affecting the BOP today relate to growth of the Federal inmate population. The BOP continues to rely on funding to build and acquire additional facilities to help manage its growing inmate population and reduce the crowding rate. With increasing Federal law enforcement efforts, the BOP is projecting population increases for the next several years.



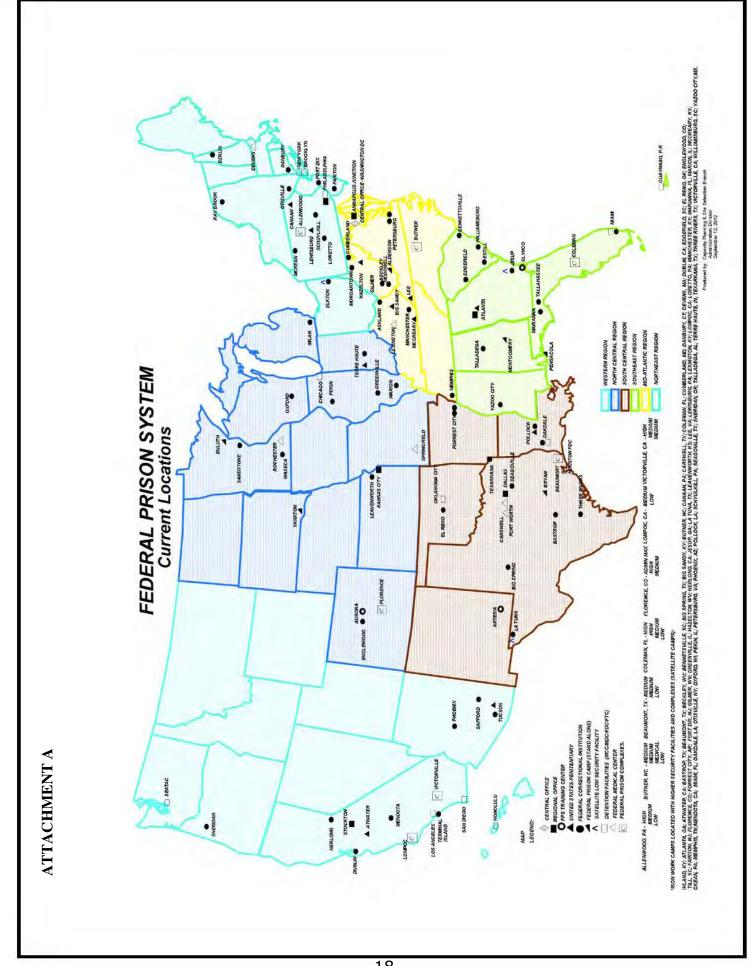
IMPROPER PAYMENTS ELIMINATION AND RECOVERY ACT (IPERA) REPORTING

In accordance with OMB Circular A-123, Appendix C, Requirements for Effective Measurement and Remediation of Improper Payments, and the Departmental guidance for implementing the Improper Payments Elimination and Recovery Act (IPERA), the Department implemented a topdown approach to assess the risk of significant improper payments across all five of the Department's mission-aligned programs, and to identify and recapture improper payments through a payment recapture audit program. The approach promotes consistency across the Department and enhances internal control related to preventing, detecting, and recovering improper payments. Because of the OMB requirement to assess risk and report payment recapture audit activities by agency programs, the results of the Department's risk assessment and recapture activities are reported at the Department-level only.

In accordance with the Departmental approach for implementing IPERA, the BOP assessed its activities for susceptibility to significant improper payments. The BOP also conducted its payment recapture audit program in accordance with the Departmental approach. The BOP provided the results of both the risk assessment and payment recapture audit activities to the Department for the Department-level reporting in the FY 2012 Performance and Accountability Report.

LIMITATIONS OF THE FINANCIAL STATEMENTS

- The principal financial statements have been prepared to report the financial position and results of operations of the BOP, pursuant to the requirements of 31 U.S.C. 3515(b).
- While the statements have been prepared from the books and records of the BOP in accordance with U.S. generally accepted accounting principles for Federal entities and the formats prescribed by OMB, the statements are in addition to the financial reports used to monitor and control budgetary resources which are prepared from the same books and records.
- The statements should be read with the realization that they are for a component of the U.S. Government, a sovereign entity.



^{18 -}-

U.S. DEPARTMENT OF JUSTICE

BUREAU OF PRISONS

INDEPENDENT AUDITORS' REPORTS



This page intentionally left blank.



KPMG LLP Suite 12000 1801 K Street, NW Washington, DC 20006

Independent Auditors' Report on Financial Statements

Inspector General U.S. Department of Justice

Director Federal Bureau of Prisons U.S. Department of Justice

We have audited the accompanying consolidated balance sheets of the U.S. Department of Justice Federal Bureau of Prisons (BOP) as of September 30, 2012 and 2011, and the related consolidated statements of net cost and changes in net position, and the combined statements of budgetary resources, (hereinafter referred to as "consolidated financial statements" or "basic financial statements") for the years then ended. These consolidated financial statements are the responsibility of the BOP's management. Our responsibility is to express an opinion on these consolidated financial statements based on our audits.

We conducted our audits in accordance with auditing standards generally accepted in the United States of America; the standards applicable to financial audits contained in *Government Auditing Standards*, issued by the Comptroller General of the United States; and Office of Management and Budget (OMB) Bulletin No. 07-04, *Audit Requirements for Federal Financial Statements*, as amended. Those standards and OMB Bulletin No. 07-04 require that we plan and perform the audits to obtain reasonable assurance about whether the consolidated financial statements are free of material misstatement. An audit includes consideration of internal control over financial reporting as a basis for designing audit procedures that are appropriate in the circumstances, but not for the purpose of expressing an opinion on the effectiveness of the BOP's internal control over financial reporting. Accordingly, we express no such opinion. An audit also includes examining, on a test basis, evidence supporting the amounts and disclosures in the consolidated financial statements, assessing the accounting principles used and significant estimates made by management, as well as evaluating the overall consolidated financial statement presentation. We believe that our audits provide a reasonable basis for our opinion.

In our opinion, the consolidated financial statements referred to above present fairly, in all material respects, the financial position of the U.S. Department of Justice Federal Bureau of Prisons as of September 30, 2012 and 2011, and its net costs, changes in net position, and budgetary resources for the years then ended in conformity with U.S. generally accepted accounting principles.

As discussed in Note 1.X to the consolidated financial statements, the BOP changed its presentation for reporting the combined statement of budgetary resources in fiscal year 2012, based on new reporting requirements under OMB Circular No. A-136, *Financial Reporting Requirements*. As a result, the BOP's combined statement of budgetary resources for fiscal year 2011 has been adjusted to conform to the current year presentation.

U.S. generally accepted accounting principles require that the information in *Required Supplementary Information*, including *Management's Discussion and Analysis*, be presented to supplement the basic financial statements. Such information, although not a part of the basic financial statements, is required by



Independent Auditors' Report on Financial Statements Page 2 of 2

the Federal Accounting Standards Advisory Board who considers it to be an essential part of financial reporting for placing the basic financial statements in an appropriate operational, economic, or historical context. We have applied certain limited procedures to the required supplementary information in accordance with auditing standards generally accepted in the United States of America, which consisted of inquiries of management about the methods of preparing the information and comparing the information for consistency with management's responses to our inquiries, the basic financial statements, and other knowledge we obtained during our audits of the basic financial statements. We do not express an opinion or provide any assurance on the information because the limited procedures do not provide us with sufficient evidence to express an opinion or provide any assurance.

Our audits were conducted for the purpose of forming an opinion on the basic financial statements as a whole. The information in the *Other Accompanying Information* section is presented for the purpose of additional analysis and is not a required part of the basic financial statements. Such information has not been subjected to the auditing procedures applied in the audits of the basic financial statements, and accordingly, we do not express an opinion or provide any assurance on it.

In accordance with *Government Auditing Standards*, we have also issued our reports dated November 5, 2012, on our consideration of the BOP's internal control over financial reporting and our tests of its compliance with certain provisions of laws, regulations, contracts, and other matters. The purpose of those reports is to describe the scope of our testing of internal control over financial reporting and compliance and the results of that testing, and not to provide an opinion on the internal control over financial reporting or on compliance. Those reports are an integral part of an audit performed in accordance with *Government Auditing Standards* and should be read in conjunction with this report in assessing the results of our audits.



November 5, 2012



KPMG LLP Suite 12000 1801 K Street, NW Washington, DC 20006

Independent Auditors' Report on Internal Control over Financial Reporting

Inspector General U.S. Department of Justice

Director Federal Bureau of Prisons U.S. Department of Justice

We have audited the consolidated balance sheets of the U.S. Department of Justice Federal Bureau of Prisons (BOP) as of September 30, 2012 and 2011, and the related consolidated statements of net cost and changes in net position, and the combined statements of budgetary resources (hereinafter referred to as "consolidated financial statements") for the years then ended, and have issued our report thereon dated November 5, 2012. As discussed in Note 1.X to the consolidated financial statements, the BOP changed its presentation for reporting the combined statement of budgetary resources in fiscal year 2012, based on new reporting requirements under OMB Circular No. A-136, *Financial Reporting Requirements*.

We conducted our audits in accordance with auditing standards generally accepted in the United States of America; the standards applicable to financial audits contained in *Government Auditing Standards*, issued by the Comptroller General of the United States; and Office of Management and Budget (OMB) Bulletin No. 07-04, *Audit Requirements for Federal Financial Statements*, as amended. Those standards and OMB Bulletin No. 07-04 require that we plan and perform the audits to obtain reasonable assurance about whether the consolidated financial statements are free of material misstatement.

The management of the BOP is responsible for establishing and maintaining effective internal control over financial reporting. In planning and performing our fiscal year 2012 audit, we considered the BOP's internal control over financial reporting by obtaining an understanding of the BOP's internal control, determining whether internal controls had been placed in operation, assessing control risk, and performing tests of controls as a basis for designing our auditing procedures for the purpose of expressing our opinion on the consolidated financial statements, but not for the purpose of expressing an opinion on the effectiveness of the BOP's internal control over financial reporting. Accordingly, we do not express an opinion on the effectiveness of the BOP's internal control over financial reporting. We did not test all internal controls relevant to operating objectives as broadly defined by the *Federal Managers' Financial Integrity Act of 1982*.

A deficiency in internal control exists when the design or operation of a control does not allow management or employees, in the normal course of performing their assigned functions, to prevent, or detect and correct misstatements on a timely basis. A material weakness is a deficiency, or a combination of deficiencies, in internal control such that there is a reasonable possibility that a material misstatement of the entity's financial statements will not be prevented, or detected and corrected on a timely basis.

Our consideration of internal control over financial reporting was for the limited purpose described in the third paragraph of this report and was not designed to identify all deficiencies in internal control over



Independent Auditors' Report on Internal Control over Financial Reporting Page 2 of 2

financial reporting that might be deficiencies, significant deficiencies, or material weaknesses. In our fiscal year 2012 audit, we did not identify any deficiencies in internal control over financial reporting that we consider to be material weaknesses, as defined above.

This report is intended solely for the information and use of the BOP's management, the U.S. Department of Justice Office of the Inspector General, OMB, the U.S. Government Accountability Office, and the U.S. Congress and is not intended to be and should not be used by anyone other than these specified parties.



November 5, 2012



KPMG LLP Suite 12000 1801 K Street, NW Washington, DC 20006

Independent Auditors' Report on Compliance and Other Matters

Inspector General U.S. Department of Justice

Director Federal Bureau of Prisons U.S. Department of Justice

We have audited the consolidated balance sheets of the U.S. Department of Justice Federal Bureau of Prisons (BOP) as of September 30, 2012 and 2011, and the related consolidated statements of net cost and changes in net position, and the combined statements of budgetary resources (hereinafter referred to as "consolidated financial statements") for the years then ended, and have issued our report thereon dated November 5, 2012. As discussed in Note 1.X to the consolidated financial statements, the BOP changed its presentation for reporting the combined statement of budgetary resources in fiscal year 2012, based on new reporting requirements under OMB Circular No. A-136, *Financial Reporting Requirements*.

We conducted our audits in accordance with auditing standards generally accepted in the United States of America; the standards applicable to financial audits contained in *Government Auditing Standards*, issued by the Comptroller General of the United States; and Office of Management and Budget (OMB) Bulletin No. 07-04, *Audit Requirements for Federal Financial Statements*, as amended. Those standards and OMB Bulletin No. 07-04 require that we plan and perform the audit to obtain reasonable assurance about whether the consolidated financial statements are free of material misstatement.

The management of the BOP is responsible for complying with laws, regulations, and contracts applicable to the BOP. As part of obtaining reasonable assurance about whether the BOP's consolidated financial statements are free of material misstatement, we performed tests of the BOP's compliance with certain provisions of laws, regulations, and contracts, noncompliance with which could have a direct and material effect on the determination of the consolidated financial statement amounts, and certain provisions of other laws and regulations specified in OMB Bulletin No. 07-04, including the provisions referred to in Section 803(a) of the *Federal Financial Management Improvement Act of 1996* (FFMIA). We limited our tests of compliance to the provisions described in the preceding sentence, and we did not test compliance with all laws, regulations, and contracts applicable to the BOP. However, providing an opinion on compliance with those provisions was not an objective of our audit, and accordingly, we do not express such an opinion.

The results of our tests of compliance described in the preceding paragraph, exclusive of those referred to in FFMIA, disclosed no instances of noncompliance or other matters that are required to be reported herein under *Government Auditing Standards* or OMB Bulletin No. 07-04.

The results of our tests of FFMIA disclosed no instances in which the BOP's financial management systems did not substantially comply with the (1) federal financial management system requirements, (2) applicable federal accounting standards, and (3) application of the United States Government Standard General Ledger at the transaction level.



Independent Auditors' Report on Compliance and Other Matters Page 2 of 2

This report is intended solely for the information and use of the BOP's management, the U.S. Department of Justice Office of the Inspector General, OMB, the U.S. Government Accountability Office, and the U.S. Congress and is not intended to be and should not be used by anyone other than these specified parties.



November 5, 2012

U.S. DEPARTMENT OF JUSTICE

BUREAU OF PRISONS

PRINCIPAL FINANCIAL STATEMENTS AND RELATED NOTES



U.S. Department of Justice Bureau of Prisons Consolidated Balance Sheets As of September 30, 2012 and 2011



Dollars in Thousands	2012	2011
ASSETS (Note 2)		
Intragovernmental		
Fund Balance with U.S. Treasury (Note 3)	\$ 1,305,195	\$ 1,468,669
Accounts Receivable, Net (Note 6)	3,653	3,347
Other Assets (Note 9)	165,000	-
Total Intragovernmental	1,473,848	1,472,016
Cash and Monetary Assets (Note 4)	802	783
Accounts Receivable, Net (Note 6)	7,361	9,778
Inventory and Related Property, Net (Note 7)	19,609	18,180
General Property, Plant and Equipment, Net (Note 8)	6,286,908	6,387,481
Advances and Prepayments	4,622	3,899
Other Assets (Note 9)	4,701	4,473
Total Assets	\$ 7,797,851	\$ 7,896,610
LIABILITIES (Note 10)		
Intragovernmental		
Accounts Payable	\$ 47,558	\$ 37,098
Accrued Federal Employees' Compensation Act Liabilities	152,884	144,780
Other Liabilities (Note 13)	69,148	69,364
Total Intragovernmental	269,590	251,242
Accounts Payable	291,709	367,973
Actuarial Federal Employees' Compensation Act Liabilities	853,362	761,197
Accrued Payroll and Benefits	155,218	151,321
Accrued Annual and Compensatory Leave Liabilities	171,739	170,187
Environmental and Disposal Liabilities (Note 11)	64,222	62,722
Deferred Revenue	1,957	1,939
Contingent Liabilities (Note 14)	4,230	8,563
Capital Lease Liabilities (Note 12)	16,627	23,941
Other Liabilities (Note 13)	159,380	176,606
Total Liabilities	\$ 1,988,034	\$ 1,975,691
NET POSITION		
Unexpended Appropriations - All Other Funds	\$ 649,416	\$ 744,671
Cumulative Results of Operations - Earmarked Funds (Note 15)	86,212	83,557
Cumulative Results of Operations - All Other Funds	5,074,189	5,092,691
Total Net Position	\$ 5,809,817	\$ 5,920,919
Total Liabilities and Net Position	\$ 7,797,851	\$ 7,896,610

U.S. Department of Justice

The accompanying notes are an integral part of these financial statements.



U.S. Department of Justice Bureau of Prisons Consolidated Statements of Net Cost For the Fiscal Years Ended September 30, 2012 and 2011

Dollars in Thousands

				Gro	ss Costs	Less: Earned Revenues								Net	Cost of
F		Intra- governmental		With the Public		Total		Intra- governmental		With the Public		Total		Operations (Note 16)	
Goal 2	2012	•	-	\$	7,242	\$	7,242	\$	-	\$	-	\$	-	\$	7,242
	2011	\$	-	\$	6,613	\$	6,613	\$	-	\$	-	\$	-	\$	6,613
Goal 3	2012	· · · ·			834,650		,499,577		20,904		389,401		410,305		089,272
	2011	1,629,7	44	5,	583,621	7	,213,365		15,252		370,424		385,676	6	827,689
Total	2012	\$ 1,664,9	27	\$ 5,	841,892	\$ 7	,506,819	\$	20,904	\$	389,401	\$	410,305	\$ 7	096,514
	2011	\$ 1,629,7	44	\$ 5,	590,234	\$ 7	,219,978	\$	15,252	\$	370,424	\$	385,676	\$ 6	834,302

Goal 2 Prevent Crime, Protect the Rights of the American People, and Enforce Federal Law

Goal 3 Ensure and Support the Fair, Impartial, Efficient, and Transparent Administration of Justice at the Federal, State, Local, Tribal, and International Levels

U.S. Department of Justice

The accompanying notes are an integral part of these financial statements.



U.S. Department of Justice Bureau of Prisons Consolidated Statements of Changes in Net Position For the Fiscal Year Ended September 30, 2012

Dollars in Thousands

	2012						
		rmarked Funds		All Other Funds	Total		
Unexpended Appropriations		unus		1 unus		Total	
Beginning Balances	\$	-	\$	744,671	\$	744,671	
Budgetary Financing Sources							
Appropriations Received		-		6,641,281		6,641,281	
Appropriations Transferred-In/Out		-		(562)		(562)	
Other Adjustments		-		(45,000)		(45,000)	
Appropriations Used		-		(6,690,974)		(6,690,974)	
Total Budgetary Financing Sources		-		(95,255)		(95,255)	
Unexpended Appropriations	\$	-	\$	649,416	\$	649,416	
Cumulative Results of Operations							
Beginning Balances	\$	83,557	\$	5,092,691	\$	5,176,248	
Budgetary Financing Sources							
Appropriations Used		-		6,690,974		6,690,974	
Other Financing Sources							
Donations and Forfeitures of Property		-		30		30	
Transfers-In/Out Without Reimbursement Imputed Financing from Costs Absorbed		-		151,645		151,645	
by Others (Note 17)		4,346		233,672		238,018	
Total Financing Sources		4,346		7,076,321		7,080,667	
Net Cost of Operations		(1,691)		(7,094,823)		(7,096,514)	
Net Change		2,655		(18,502)		(15,847)	
Cumulative Results of Operations	\$	86,212	\$	5,074,189	\$	5,160,401	
Net Position	\$	86,212	\$	5,723,605	\$	5,809,817	

U.S. Department of Justice

The accompanying notes are an integral part of these financial statements.



U.S. Department of Justice Bureau of Prisons Consolidated Statements of Changes in Net Position (continued) For the Fiscal Year Ended September 30, 2011

Dollars in Thousands

			2011		
		rmarked	All Other		
		Funds	 Funds		Total
Unexpended Appropriations Beginning Balances	\$	-	\$ 894,623	\$	894,623
Budgetary Financing Sources					
Appropriations Received		-	6,394,155		6,394,155
Appropriations Transferred-In/Out		-	(1,834)		(1,834)
Other Adjustments		-	(12,788)		(12,788)
Appropriations Used		-	 (6,529,485)		(6,529,485)
Total Budgetary Financing Sources		-	 (149,952)		(149,952)
Unexpended Appropriations	\$	-	\$ 744,671	\$	744,671
Cumulative Results of Operations Beginning Balances	\$	69,853	\$ 5,147,049	\$	5,216,902
	Ŧ		-,,,,,,,,	Ŧ	-,,
Budgetary Financing Sources					
Appropriations Used		-	6,529,485		6,529,485
Other Financing Sources					
Donations and Forfeitures of Property		-	226		226
Transfers-In/Out Without Reimbursement Imputed Financing from Costs Absorbed		(72)	1,485		1,413
by Others (Note 17)		4,706	 257,818		262,524
Total Financing Sources		4,634	6,789,014		6,793,648
Net Cost of Operations		9,070	(6,843,372)		(6,834,302)
Net Change		13,704	(54,358)		(40,654)
Cumulative Results of Operations	\$	83,557	\$ 5,092,691	\$	5,176,248
Net Position	\$	83,557	\$ 5,837,362	\$	5,920,919

U.S. Department of Justice

The accompanying notes are an integral part of these financial statements.



U.S. Department of Justice Bureau of Prisons Combined Statements of Budgetary Resources For the Fiscal Years Ended September 30, 2012 and 2011

Dollars in Thousands		2012		2011
Pudgatawy Dagauwaga				
Budgetary Resources: Unobligated Balance, Brought Forward, October 1	\$	379,813	\$	377,906
Recoveries of Prior Year Unpaid Obligations		23,388		4,539
Other Changes in Unobligated Balance		(1,862)		(1,834
Unobligated Balance from Prior Year Budget Authority, Net		401,339		380,611
Appropriations (discretionary and mandatory)		6,597,581		6,381,367
Spending Authority from Offsetting Collections (discretionary and mandatory)		561,856		388,448
Total Budgetary Resources	\$	7,560,776	\$	7,150,420
Status of Budgetary Resources:				
Obligations Incurred (Note 18)		7,164,861		6,770,613
Unobligated Balance, End of Period:		7,104,001		0,770,015
Apportioned		232,512		258,217
Exempt from Apportionment		59,772		56,381
Unapportioned		103,631		65,215
Total Unobligated Balance - End of Period		395,915		379,813
Total Status of Budgetary Resources:	\$	7,560,776	\$	7,150,426
	<u> </u>			, , .
Change in Obligated Balance:				
Obligated Balance, Net - Brought Forward, October 1	¢	1 0 5 1 0 4 4	¢	
Unpaid Obligations, Gross	\$	1,051,944	\$	1,185,212
Less: Uncollected Customer Payments from Federal Sources		10,882		6,345
Total Obligated Balance, Net - Brought Forward, October 1		1,041,062		1,178,867
Obligations Incurred		7,164,861		6,770,613
Less: Outlays, Gross		7,324,472		6,899,342
Change in Uncollected Customer Payments from Federal Sources		844		(4,537
Less: Recoveries of Prior Year Unpaid Obligations		23,388		4,539
Obligated Balance, Net - End of Period				
Unpaid Obligations, Gross		868,945		1,051,944
Less: Uncollected Customer Payments from Federal Sources		10,038		10,882
Total Obligated Balance, Net - End of Period	\$	858,907	\$	1,041,062
Budgetary Authority and Outlays, Net:				
Budgetary Authority, Gross (discretionary and mandatory)		7,159,437		6,769,815
Less: Actual Offsetting Collections (discretionary and mandatory)		562,700		383,911
Change in Uncollected Customer Payments from Federal Sources		844		(4,537
(discretionary and mandatory)				
Budget Authority, Net (discretionary and mandatory)	\$	6,597,581	\$	6,381,367
Outlays, Gross (discretionary and mandatory)	\$	7,324,472	\$	6,899,342
Less: Actual Offsetting Collections (discretionary and mandatory)	Ψ	562,700	Ψ	383,911
Outlays, Net (discretionary and mandatory)		6,761,772		6,515,431
Less: Distributed Offsetting Receipts		5,452		3,306
Agency Outlays, Net (discretionary and mandatory)	\$	6,756,320	\$	6,512,125
regency outlays, not (discretionary and mandatory)	φ	0,150,520	φ	0,512,125

U.S. Department of Justice

The accompanying notes are an integral part of these financial statements.



Bureau of Prisons Notes to the Principal Financial Statements (Dollars in Thousands, Except as Noted)

1. Summary of Significant Accounting Policies

A. Reporting Entity

The U.S. Federal Bureau of Prisons (BOP) is a reporting entity under the Department of Justice (DOJ) and encompasses the appropriated activities of the BOP, as well as the activities of the Trust Fund. It does not include the Federal Prison Industries, Inc. (FPI) (also called UNICOR), which is a separate reporting component under the DOJ.

BOP

The BOP protects society by confining offenders in the controlled environments of prisons and community-based facilities that are safe, humane, cost-efficient, and appropriately secure, and that provide work and other self-improvement opportunities to assist offenders in becoming law-abiding citizens.

Trust Fund

The Trust Fund was created by two DOJ Orders, No. 2126 on April 1, 1930, and No. 2244 on January 1, 1932. The Trust Fund operates the Commissary to provide inmates with the opportunity to procure merchandise and services not ordinarily provided by the BOP. The Trust Fund is a self-sustaining trust revolving fund account that is funded through the sale of goods and services to inmates.

B. Basis of Presentation

These financial statements have been prepared to report the financial position and results of operations of the BOP as required by the Government Management Reform Act of 1994, Public Law 103-356, 108, Stat. 3515. These financial statements have been prepared from the books and records of the BOP in accordance with United States generally accepted accounting principles (GAAP) issued by the Federal Accounting Standards Advisory Board (FASAB) and presentation guidelines in the Office of Management and Budget (OMB) Circular A-136, "Financial Reporting Requirements." These financial statements are different from the financial reports prepared pursuant to OMB directives which are used to monitor and control the use of the BOP budgetary resources. To ensure that the BOP financial statements are meaningful at the entity level and to enhance reporting consistency within the Department, Other Assets and Other Liabilities as defined by OMB Circular A-136 have been disaggregated on the balance sheet. These include Advances and Prepayments, Accrued Federal Employees' Compensation Act (FECA) Liabilities, Accrued Payroll and Benefits, Accrued Annual and Compensatory Leave Liabilities.



C. Basis of Consolidation

The consolidated/combined financial statements include the accounts of the BOP. All significant proprietary intra-entity transactions and balances have been eliminated in consolidation. The Statements of Budgetary Resources are combined statements for the fiscal years ended September 30, 2012, and 2011 and as such, intra-entity transactions have not been eliminated.

D. Basis of Accounting

The financial statements have been prepared and transactions have been recorded on an accrual and budgetary bases of accounting. Under the accrual basis, revenues are recorded when earned and expenses are recorded when incurred, regardless of when cash is exchanged. Under the budgetary basis, however, funds availability is recorded based upon legal considerations and constraints. As a result, certain line items on the proprietary financial statements may not equal similar line items on the budgetary financial statements.

These statements were prepared in accordance with GAAP. GAAP for Federal entities are the standards prescribed by the FASAB, which is designated as the official accounting standards-setting body for the Federal Government by the American Institute of Certified Public Accountants. The Statements of Federal Financial Accounting Standards (SFFAS) that were in effect as of September 30, 2012, were followed in the preparation of these financial statements.

E. Non-Entity Assets

A portion of the BOP's Fund Balance with the U.S. Treasury (Treasury) and Accounts Receivable is accounted for as a Non-Entity Asset and disclosed in Note 2. Non-Entity assets are assets held by the BOP but are not available for use by the BOP. The majority of non-entity assets are comprised of prisoner monies held in trust by the Treasury. This amount also includes certain receivables and receipts of cash that are in suspense, clearing, deposit, or general fund accounts. These transactions were processed by commercial banks for deposit to fund accounts maintained at the Treasury.

F. Fund Balance with U.S. Treasury and Cash

Funds with the Treasury represent appropriated and trust funds available to pay current liabilities and finance future authorized purchases. Certain receipts are processed by commercial banks for deposit to the BOP appropriation or fund accounts. In addition, the BOP has been granted and maintains imprest funds at many locations that are also included in the BOP's cash balance.

U.S. Department of Justice



G. Investments

The Federal Government does not set aside assets to pay future benefits or other expenditures associated with the Trust Fund. The cash receipts collected from the public for an earmarked fund are deposited in the Treasury, which uses the cash for general Government purposes. Treasury securities are an asset to the BOP and a liability to the Treasury. Because the BOP and the Treasury are both parts of the Government, these assets and liabilities offset each other from the standpoint of the Government as a whole. For this reason, they do not represent an asset or a liability in the U.S. Government-wide financial statements.

Treasury securities provide the BOP with authority to draw upon the Treasury to make future benefit payments or other expenditures. When the BOP requires redemption of these securities to make expenditures, the Government finances those expenditures out of accumulated cash balances, by raising taxes or other receipts, by borrowing from the public or repaying less debt, or by curtailing other expenditures. This is the same way that the Government finances all other expenditures.

Beginning in fiscal year 1995, the Trust Fund was granted authority (Public Law 103-317, Section 107) to invest funds in excess of operating needs in securities guaranteed by the Treasury. In November 1994, the Trust Fund began participating in the Federal Investment Counseling Program through the Treasury. The Treasury charges no commissions or transaction fees for participating in the program. Investments are made in any Federal Treasury security available to the public. The amount and length of investments are determined after careful review of cash balances available to defray outstanding payables and other liabilities.

Investments in U.S. Government securities are reported at cost net of amortized discounts. Discounts are amortized into interest income over the term of the investment. The Trust Fund's intent is to hold investments to maturity, unless they are needed to sustain the operations of the Trust Fund. No provision is made for unrealized gains or losses on these securities because, in the majority of cases, they are held to maturity. The interest received on these securities is captured in the Trust Fund and is used to defray its general operating expenses.



H. Accounts Receivable

Accounts receivable are largely comprised of receivables with the Public. Net accounts receivable includes reimbursement and refund receivables due from Federal agencies and others, less the allowance for uncollectible accounts. The BOP establishes an allowance for uncollectible accounts when it is more likely than not that the accounts receivable will not be collected.

The allowance for uncollectible amounts is estimated by analyzing all individual accounts receivables. Loss estimation is based on the debtor's ability to pay, payment record, willingness to pay, and the probable recovery of amounts from secondary sources.

I. Inventory and Related Property

The Trust Fund Commissary inventories are comprised of merchandise on hand at 96 reporting sites located in the United States and Puerto Rico. Inventories consist of merchandise that is either not normally provided by the BOP or are of a different quality than is regularly issued. Inventory sales are restricted to inmates and consist primarily of foods and beverages, hobby craft items, stamps, clothing, health and hygiene commodities, and other sundry items.

The Trust Fund Commissary inventories are stated at latest acquisition cost, which is adjusted using the Consumer Price Index (CPI) for the year to approximate the value of the inventory under the First-In-First-Out (FIFO) accounting methodology.

J. General Property, Plant and Equipment

The BOP owns the majority of land and buildings in which it operates and capitalizes them on its records. Real property is capitalized based upon the total acquisition cost. Depreciation is applied to program areas based upon the percentage of space occupied. Real property acquisitions equal to or greater than \$100 thousand are capitalized. Real property acquisitions are capitalized and depreciated by the automated SENTRY Real Property Management System (SRPMS).

Personal property acquisitions are capitalized and depreciated by the automated SENTRY Property Management System (SPMS). Physical inventories are conducted annually and adjustments are made as necessary. Any equipment with an acquisition cost of less than \$5 thousand is expensed when purchased. Assets are depreciated using the straight-line method over the estimated useful lives of the assets.

U.S. Department of Justice



- **1.** Summary of Significant Accounting Policies (continued)
- J. General Property, Plant and Equipment (continued)

The following chart represents the maximum depreciation years for BOP's property:

BOP Depreciation Schedule		
Buildings	30	
Equipment	10	
Leasehold Improvements	*	
Other Structures & Facilities	20	
Internal Use Software	7	
Vehicles	10	
Assets Under Capital Lease	*	

* Depreciation based on the lesser of the lease term or useful life of the asset.

K. Advances and Prepayments

Advances and prepayments classified as assets of the BOP on the Balance Sheet represent funds disbursed to individuals and other organizations for which goods or services have not yet been provided.

This amount also includes the current balance of travel advances, issued to Federal employees in advance of official travel. Amounts issued are limited to per diem expenses expected to be incurred by the employees during official travel. For Federal employees who anticipate and plan for travel, advances are permitted up to 80 percent of per diem. Actual reimbursements are made at 100 percent of per diem.

The BOP's amount also includes advances that arise whenever the BOP provides money to state and local governmental agencies to fund correctional study programs. Advances and prepayments involving other Federal agencies are classified as other assets on the balance sheet.

L. Liabilities

Liabilities represent the monies or other resources that are likely to be paid by the BOP as the result of a transaction or event that has already occurred. However, no liability can be paid by the BOP absent proper budget authority. Liabilities that are not funded by the current year appropriation are classified as liabilities not covered by budgetary resources in Note 10.

U.S. Department of Justice



M. Contingencies and Commitments

Contingencies

The BOP is party to various administrative proceedings, legal actions, and claims related to contract disputes, employee claims under the Fair Labor Standards Act, and inmate claims under the Federal Tort Claim Act and other legal matters. These claims are of a nature considered normal for a government law enforcement agency. In accordance with SFFAS No. 5, "Accounting for Liabilities of the Federal Government" and SFFAS No. 12, "Recognition of Contingent liabilities from Litigation," the BOP has probable and reasonably possible losses arising from litigation. The balance sheet includes an estimated liability for those legal actions where management and the Chief Counsel consider adverse decisions "probable" and amounts are reasonably estimable. Legal actions where management and the Chief Counsel consider adverse decisions "probable" or "reasonably possible" and the amounts are reasonably estimable are disclosed in Note 14, Contingencies and Commitments. However, there are cases where amounts have not been accrued or disclosed because the amounts of the potential loss cannot be estimated or the likelihood of an unfavorable outcome is "remote."

N. Annual, Sick, and Other Leave

Annual and compensatory leave is expensed with an offsetting liability as it is earned and the corresponding liability is reduced as leave is taken. Each year, the balance in the accrued annual leave liability account is adjusted to reflect current pay rates. To the extent current or prior year appropriations are not available to fund annual and compensatory leave earned but not taken, funding will be obtained from future financing sources.

Sick leave and other types of non-vested leave are expensed as taken.

O. Interest on Late Payments

Pursuant to the Prompt Payment Act, 31 U.S.C. 3901-3907, Federal agencies must pay interest on payments for goods or services made to business concerns after the due date. The due date is generally 30 days after receipt of a proper invoice or acceptance of the goods or services.



P. Retirement Plans

With few exceptions, employees hired before January 1, 1984, are covered by the Civil Service Retirement System (CSRS) and employees hired after December 31, 1983, are covered by the Federal Employees Retirement System (FERS).

For employees covered by the CSRS, the BOP contributes 7 percent of the employee's gross pay for normal retirement or 7.5 percent for hazardous duty retirement. For employees covered by the FERS, the BOP contributes 11.9 percent of the employee's gross pay for normal retirement or 26.3 percent for hazardous duty retirement. All employees are eligible to contribute to the Federal Thrift Savings Plan (TSP). For those employees covered by the FERS, a TSP is automatically established, and the BOP is required to contribute an additional 1 percent of gross pay to this plan and match employee contributions up to 4 percent. No matching contributions are made to the TSPs established by the CSRS employees. The BOP does not report CSRS or FERS assets, accumulated plan benefits, or unfunded liabilities, if any, which may be applicable to its employees. Such reporting is the responsibility of the Office of Personnel Management (OPM).

SFFAS No. 5 requires employing agencies to recognize the cost of pensions and other retirement benefits during their employees' active years of service. Refer to Note 17, Imputed Financing from Costs Absorbed by Others.

Q. Federal Employee Compensation Benefits

The FECA provides income and medical cost protection to covered Federal civilian employees injured on the job, employees who have contracted a work-related occupational disease, and beneficiaries of employees whose death is attributable to a job-related injury or occupational disease. Claims incurred for benefits for BOP employees under FECA are administered by the Department of Labor (DOL) and are ultimately paid by the BOP. The total FECA liability consists of an actuarial and an accrued portion as discussed below.

Actuarial Liability: The DOL calculates the liability of the Federal Government for future compensation benefits, which includes the expected liability for death, disability, medical, and other approved costs. This method utilizes historical benefit payment patterns related to a specified incurred period to predict the ultimate payments related to that period. The projected annual benefit payments were discounted to present value. The resulting Federal Government liability was then distributed by the agency. The DOJ portion of this liability includes the estimated future cost of death benefits, workers' compensation, medical, and miscellaneous cost for approved compensation cases for the DOJ employees. The DOJ allocates the liability to the BOP on the basis of actual payments made to the FECA Special Benefits Fund (SBF) for the three prior years as compared to the total DOJ payments made over the same period.

U.S. Department of Justice



Q. Federal Employee Compensation Benefits (continued)

The FECA actuarial liability is recorded for reporting purposes only. This liability constitutes an extended future estimate of cost, which will not be obligated against budgetary resources until the fiscal year in which the cost is actually billed to the DOJ.

Accrued Liability: The accrued FECA liability is the difference between the FECA benefits paid by the FECA SBF and the agency's actual cash payments to the FECA SBF. For example, the FECA SBF will pay benefits on behalf of an agency through the current year. However, most agencies' actual cash payments during the current year to the FECA SBF will reimburse the FECA SBF for benefits paid through a prior fiscal year. The difference between these two amounts is the accrued FECA liability.

R. Intragovernmental Activity

Intragovernmental costs and exchange revenue represent transactions made between two reporting entities within the Federal Government. Costs and earned revenues with the public represent exchange transactions made between the reporting entity and a non-Federal entity. The classification of revenue or cost as "intragovernmental" or "with the public" is defined on a transaction-by-transaction basis. The purpose of this classification is to enable the Federal Government to prepare consolidated financial statements, not to match public and intragovernmental revenue with the costs incurred to produce public and intragovernmental revenue.

S. Revenues and Other Financing Sources

The BOP receives annual, multi-year, and no-year appropriations that may be used, within statutory limits, for operating and capital expenditures to support its programs. Appropriations are recognized as budgetary financing sources at the time the related program or administrative expenses are accrued. Additional amounts are obtained through reimbursements for services and donated property.

The BOP receives the majority of its exchange revenues for daily care, maintenance, and housing of State and Local offenders; medical services outside of BOP provided to United States Marshals Service prisoners; meals provided to the BOP staff; rental of staff housing on institution premises; utilities used by the FPI; purchase card rebates; and recycling income.

U.S. Department of Justice



S. Revenues and Other Financing Sources (continued)

The amount billed to house state prisoners is based on the average inmate per capita rate for the security level of the institution where the prisoner is housed. The price of meal tickets for institution employees is calculated using the annual per capita cost for providing meals to inmates. Rental rates for employee housing on institution premises are calculated using the Regional Survey Method: base rental rates are established by means of a series of economic models that utilize typical rates for comparable private rental housing in the established communities nearest to the sites in which the quarters are located. The amount charged for steam purchased by the FPI is the actual cost incurred by the BOP during the production of the utility provided. Purchase card rebates are calculated based on productivity and sales. Recycling income is based on the weight and/or volume of material being recycled.

Trust Fund profits are utilized for continued operations and programs that benefit the inmate population. The Trust Fund receives no appropriated funds. The Trust Fund receives the majority of its funding through revenues generated by the sale of merchandise, telephone services, and electronic messaging through the Trust Fund Limited Inmate Computer System (TRULINCS). TRULINCS was fully implemented as of February 2011, and provides inmates with some limited computer access. TRULINCS is funded completely by the Trust Fund Appropriation. Regular items sold through the institution commissaries are marked-up 30 percent from their per unit cost. They are then rounded to the nearest nickel to determine selling price. In rare instances when taxes (whether State, Local, or Federal) are included, the per unit tax amount is added to the marked-up price before rounding. Should the selling price ever exceed the manufacturer's printed price, the printed price shall be set even if it is on odd cents.

The Trust Fund also earned other revenue from medical co-payments, vendor commissions, and recycling income. As of March 2004, friends and family members are able to send money to inmates electronically. Funds are deposited directly to an inmate's account within a few hours. A commission based on transaction volume is received from the vendor. As of October 2005, inmates pay a \$2 per visit co-pay for in-house medical appointments. Twenty-five percent of the co-pay is retained by the Trust Fund and the other percent is paid to the Office of Justice Programs Crime Victims Fund. Trust Fund Debit Card Vending has been limited to the sale of credits through the commissary for services such as copies and the use of washer and dryers. Trust Fund revenue also includes investment income.

The Trust Fund has deferred revenue for the inmate Telephone System and the TRULINCS, which include the amount of phone credits and TRU-units purchased by inmates that have not been used as of September 30, 2012.

U.S. Department of Justice



T. Earmarked Funds

SFFAS No. 27, "Identifying and Reporting Earmarked Funds," defines 'earmarked funds' as being financed by specifically identified revenues, often supplemented by other financing sources, which remain available over time. These specifically identified revenues and other financing sources are required by statute to be used for designated activities, benefits, or purposes, and must be accounted for separately from the Government's general revenues. The three required criteria for an earmarked fund are:

- 1. A statute committing the Federal Government to use specifically identified revenues and other financing sources only for designated activities, benefits, or purposes;
- 2. Explicit authority for the earmarked fund to retain revenues and other financing sources not used in the current period for future use to finance the designated activities, benefits, or purposes; and
- 3. A requirement to account for and report on the receipt, use, and retention of the revenues and other financing sources that distinguishes the earmarked fund from the Government's general revenues.

The following fund meets the definition of an Earmarked Fund: Trust Fund – 15X8408.

U. Allocation Transfer of Appropriations

The BOP is a party to allocation transfers with another Federal agency as a transferring (parent) entity. Allocation transfers are legal delegations by one department of its authority to obligate budget authority and outlay funds to another department.

Generally, all financial activity related to these allocation transfers (e.g., budget authority, obligations, outlays) is reported in the financial statements of the parent entity, from which the underlying legislative authority, appropriations, and budget apportionments are derived.

The BOP allocates funds to the Public Health Service (PHS). The PHS provides a portion of the medical treatment for Federal inmates. Money is transferred from the BOP to PHS, and is designated and expended for current year obligations of PHS staff salaries, benefits, and applicable relocation expenses. The amounts transferred to PHS from the BOP totaled \$97 million and \$95 million for the fiscal years ended September 30, 2012 and 2011, respectively, and are not material to PHS, therefore they are included as part of these financial statements.

V. Tax Exempt Status

As an agency of the Federal Government, the BOP is exempt from all income taxes imposed by any governing body whether it is a Federal, state, commonwealth, local, or foreign government.



W. Use of Estimates

The preparation of financial statements requires management to make certain estimates and assumptions that affect the reported amounts of assets and liabilities and the reported amounts of revenue and expenses during the reporting period. Actual results could differ from those estimates.

X. Reclassifications

The FY 2011 financial statements were reclassified to conform to the FY 2012 Departmental financial statement presentation requirements. Changes to the presentation of the Combined and Combining Statements of Budgetary Resources were made, in accordance with guidance provided in OMB Circular A-136, "Financial Reporting Requirements" and as such, activity and balances reported on the FY 2011 Combined and Combining Statement of Budgetary Resources have been reclassified to conform to the presentation in the current year. Certain other prior year amounts have also been reclassified to conform with the current year presentation. The reclassifications had no material effect on total assets, liabilities, net position, change in net position or budgetary resources as previously reported.

Y. Subsequent Events

Subsequent events and transactions occurring after September 30, 2012 through the date of the auditors' opinion have been evaluated for potential recognition or disclosure in the financial statements. The date of the auditors' opinion also represents the date that the financial statements were available to be issued.



2. Non-Entity Assets

Non-entity assets are assets that are held by an entity but are not available for use by the entity. Non-entity assets as of September 30, 2012 and 2011 are presented in the following table.

	2012			2011	
Intragovernmental					
Fund Balance with U.S. Treasury	\$	51,175	\$	48,575	
With the Public					
Accounts Receivable, Net		295		2,152	
Total With the Public		295		2,152	
Total Non-Entity Assets		51,470		50,727	
Total Entity Assets		7,746,381	,	7,845,883	
Total Assets	\$	7,797,851	\$ '	7,896,610	

3. Fund Balance with U.S. Treasury

The Fund Balance with the Treasury as reported in the financial statements represents the unexpended cash balances in the BOP's accounting records for all the BOP Treasury Symbols at September 30, 2012 and 2011. The fund balances with the Treasury are presented in the following table.

As of September 30, 2012 and 2011		2012	 2011
Fund Balances			
Trust Fund	\$	86,948	\$ 80,240
General Funds		1,167,072	1,339,854
Other Fund Types		51,175	48,575
Total Fund Balances with U.S. Treasury	\$	1,305,195	\$ 1,468,669
Status of Fund Balances Unobligated Balance - Available Unobligated Balance - Unavailable Obligated Balance not yet Disbursed Other Funds (With)/Without Budgetary Resources Total Status of Fund Balances	\$ \$	292,284 103,631 858,907 50,373 1,305,195	\$ 314,598 65,215 1,041,062 47,794 1,468,669



3. Fund Balance with U.S. Treasury (continued)

The fund balance with the Treasury as reported in these financial statements and notes have been adjusted to account for the difference from that reported by the Treasury. The reported balance in the BOP's general ledger account, Fund Balance with the Treasury, before any adjustments, was \$790 and \$2,460 thousand greater than the actual fund balance reported by the Treasury as of September 30, 2012 and 2011, respectively. Routinely, two types of differences arise. First, differences are created between the accounting records of the BOP and the Treasury because of the timing of transaction inputs corresponding with cash receipts and disbursements. Second, differences are created by data input errors and remain until the necessary correcting entries are processed by the BOP's or the Treasury's accounting systems. The BOP operates a decentralized accounting system with 109 agency location codes. Any cause for reconciliation must be done individually by location.

For the Trust Fund, this amount represents the aggregate balance of the Trust Fund's cash accounts with the Treasury under the account symbol 15X8408. This item also represents the total amount of all obligated and unobligated undisbursed account balances with the Treasury as reflected in the Trust Fund's records. The Trust Fund's general ledger balance for Fund Balance with the Treasury, before any adjustments, was \$500 and \$459 thousand greater than the actual amount reported by each of the BOP's accounting stations to the Treasury as of September 30, 2012 and 2011, respectively.

The unobligated balance for annual and multi-year budget authority may be used to incur new obligations for the purpose specified by the appropriation act. Annual and multi-year budget authority expires at the end of its period of availability. During the first through the fifth expired years, the unobligated balance becomes unavailable and may be used to adjust obligations and disbursements that were recorded before the budgetary authority expired or to meet a legitimate or bona fide need arising in the fiscal year for which the appropriation was made. The unobligated balance for no-year budget authority may be used to incur obligations indefinitely for the purpose specified by the appropriation act. No-year budget authority unobligated balances are still subject to the annual apportionment and allotment process.

The total status of fund balances includes funds without budgetary resources. Other funds without budgetary resources are composed of prisoner monies held in trust by the Treasury and certain receivables and receipts of cash that are in suspense, clearing, deposit, or general fund accounts.



4. Cash and Monetary Assets

Cash and Monetary Assets, as reported in the financial statements, represent the total cash and cash equivalents under the control of the BOP as of September 30, 2012 and 2011, respectively.

As of September 30, 2012 and 2011	2	012	2011
Cash Imprest Funds	\$	802	\$ 783

The BOP's cash account is minimal given that the BOP does not, for the most part, maintain cash in commercial bank accounts. The BOP's cash account consists of imprest funds totaling \$802 and \$783 thousand as of September 30, 2012 and 2011, respectively. All of the listed amounts are available to pay current liabilities and finance future authorized purchases.

5. Investments, Net

The Trust Fund invests in non-marketable market-based Treasury securities issued by the Bureau of the Public Debt. These securities are available to the public but cannot be resold. These securities are purchased and redeemed at par value (the value at maturity) exclusively through the Treasury's Finance and Funding Branch, see Note 1.G. When securities are purchased, the investment is recorded at par value. Premiums and/or discounts are amortized through the end of the reporting period. As of September 30, 2012 and 2011, all Trust Fund security investments have matured. Therefore, the respective investment balances are zero.



6. Accounts Receivable, Net

Accounts Receivable represents the net amounts due to BOP as of September 30, 2012 and 2011, respectively, as shown in the following table.

2012		2011
\$ 3,653	\$	3,347
7,361		10,498
 -		(720)
7,361		9,778
\$ 11,014	\$	13,125
. <u></u>	7,361	\$ 3,653 \$ 7,361 7,361

7. Inventory and Related Property, Net

The Trust Fund Commissary inventory purchased for resale as of September 30, 2012 and 2011 is presented in the following table.

As of September 30, 2012 and 2011	2012	2011
Inventory Inventory Purchased for Resale	\$ 19,609	\$ 18,180



8. General Property, Plant and Equipment, Net

Property, Plant and Equipment (PP&E), as reported in the financial statements, are recorded at the acquisition cost net of accumulated depreciation at September 30, 2012 and 2011, respectively. See Note 1.J for method of depreciation, capitalization thresholds, and useful lives.

1		Acquisition Accumulated			Net Book		Useful	
		Cost	D	epreciation		Value	Life	
Land and Land Rights	\$	170,096	\$	-	\$ 170,096		N/A	
Construction in Progress		229,151		-		229,151	N/A	
Buildings, Improvements, and								
Renovations		9,086,681		(3,878,912)		5,207,769	2-30 yrs	
Other Structures & Facilities		850,789		(461,837)		388,952	20 yrs	
Vehicles		184,371		(113,288)		71,083	6-10 yrs	
Equipment		291,635		(169,196)		122,439	10 yrs	
Assets Under Capital Lease		89,625		(50,788)		38,837	5-30 yrs	
Leasehold Improvements		81,960		(46,161)		35,799	2-20 yrs	
Internal Use Software		42,326		(26,230)		16,096	5-7 yrs	
Internal Use Software in Development		6,686		-		6,686	N/A	
Total	\$	11,033,320	\$	(4,746,412)	\$	6,286,908		

As of September 30, 2011	Acquisition Accumulated Cost Depreciation		Net Book Value	Useful Life	
Land and Land Rights	\$ 174,827	\$ -	\$ 174,827	N/A	
Construction in Progress	532,453	-	532,453	N/A	
Buildings, Improvements, and					
Renovations	8,603,404	(3,582,926)	5,020,478	2-30 yrs	
Other Structures & Facilities	814,436	(423,893)	390,543	20 yrs	
Vehicles	167,175	(108,635)	58,540	6-10 yrs	
Equipment	268,452	(159,355)	109,097	10 yrs	
Assets Under Capital Lease	89,625	(47,800)	41,825	5-30 yrs	
Leasehold Improvements	71,395	(36,325)	35,070	2-20 yrs	
Internal Use Software	28,021	(20,835)	7,186	5-7 yrs	
Internal Use Software in Development	17,462		17,462	N/A	
Total	\$ 10,767,250	\$ (4,379,769)	\$ 6,387,481		

Leasehold improvements reflect capital improvements made to facilities occupied but not owned by the BOP. Capital improvements made to buildings and other structures owned by the BOP are reflected as buildings and other structures and facilities. The BOP had capitalized property purchases from Federal Sources and from the Public. These purchases totaled \$17,597 and \$29,768 thousand from Federal Sources, and \$282,830 and \$398,801 thousand from the Public, for the fiscal years ended September 30, 2012 and 2011, respectively.



9. Other Assets

Intragovernmental other assets include an advance to the United States District Court to initiate the condemnation proceeding for the acquisition of a prison facility in Illinois. The majority of other assets with the public consists of farm livestock. The amounts as of September 30, 2012 and 2011 are presented in the following table.

As of September 30, 2012 and 2011	2012	2011
Intragovernmental Advances and Prepayments	\$ 165,000	\$ -
Other Assets With the Public Farm Livestock	\$ 4,701	\$ 4,473

10. Liabilities Not Covered by Budgetary Resources

Liabilities not covered by budgetary resources are liabilities for which Congressional action is needed before budgetary resources can be provided. These liabilities as of September 30, 2012 and 2011, respectively, are presented in the following table.

	2012		2011	
Intragovernmental				
Accrued FECA Liabilities	\$	152,110	\$	143,910
Other Unfunded Employment Related Liabilities		761		1,157
Other		5,315		3,690
Total Intragovernmental		158,186		148,757
With the Public				
Actuarial FECA Liabilities		853,362		761,197
Accrued Annual and Compensatory Leave Liabilities		171,739		170,187
Environmental and Disposal Liabilities (Note 11)		64,222		62,722
Contingent Liabilities (Note 14)		4,230		8,563
Capital Lease Liabilties (Note 12)		16,627		23,941
Other		99,979		122,152
Total With the Public		1,210,159		1,148,762
Total Liabilities not Covered by Budgetary Resources		1,368,345		1,297,519
Total Liabilities Covered by Budgetary Resources		619,689		678,172
Total Liabilities	\$	1,988,034	\$	1,975,691



11. Environmental and Disposal Liabilities

The BOP operates 118 facilities in over 30 States and Territories and is subject to rigorous Federal, State, and Local environmental regulations applicable to the facility locations. Per SFFAS No. 5, SFFAS No. 6, "Accounting for Property, Plant, and Equipment", and Technical Release No. 2, "Determining Probable and Reasonably Estimable for Environmental Liabilities in the Federal Government", Federal agencies are required to recognize liabilities for environmental clean-up costs when the future outflow or sacrifice of resources is probable and reasonably estimable. The BOP exercises due care in determining the presence of contamination through regularly scheduled testing required by Facilities Management Policy. If, as a result of the testing, environmental contamination is detected on BOP owned property or on non-BOP property but BOP is determined to be the agent of the contamination, the BOP will clean up the contamination as soon as possible. The liability is recognized immediately.

As environmental-related clean-up costs are accomplished, the prior established liability will be reduced. Additionally, estimates will be revised periodically to account for material changes due to inflation, deflation, technology, or applicable laws and regulations. Any material changes in the estimated total clean-up costs will be expensed when re-estimates occur and the liability balance adjusted.

Firing Ranges

The BOP operates firing ranges on 66 of the sites where its institutions are located. Use of these firing ranges generates waste consisting primarily of lead shot and spent rounds from rifles, shotguns, pistols, and automatic weapons. At operational firing ranges, lead-containing bullets are fired and eventually fall to the ground at or near the range. As of September 30, 2011, BOP management determined their estimated clean-up liability to be \$26,045 thousand. In FY 2012, BOP management adjusted the estimated clean-up liability by the current U.S. inflation rate as determined by the U.S. Treasury and as such determined that an estimated firing range clean-up liability of \$26,935 thousand, based on an inflation rate of 1.9 percent, should be recorded. In FY 2012, the liability cost for firing ranges increased \$890 thousand.

Asbestos

Section 112 of the Clean Air Act requires the U.S. Environmental Protection Agency (EPA) to develop and enforce regulations to protect the general public from exposure to airborne contaminants that are known to be hazardous to human health. On March 31, 1971, the EPA identified asbestos as a hazardous pollutant, and on April 6, 1973, EPA first promulgated the Asbestos National Emissions Standards for Hazardous Air Pollutants (NESHAP).

U.S. Department of Justice



11. Environmental and Disposal Liabilities (continued)

The BOP conducted a review of 46 institutions that were built prior to 1980; the review provided an estimate of the extent of friable and non-friable Asbestos Containing Materials (ACM) remaining in each of the institutions as of October 30, 2009. As of September 30, 2011, BOP management determined their estimated clean-up liability to be \$36,677 thousand. In FY 2012, BOP Management decreased the clean-up liability in the amount of \$68 thousand for the abatement of asbestos at two locations. In addition, BOP Management increased the clean-up liability in the amount of \$678 thousand by the current US inflation rate of 1.9 percent as determined by the US Treasury. In FY 2012, BOP management recorded a clean-up liability in the amount of \$37,287 thousand, a \$610 thousand increase in liability cost for asbestos from the previous year.

12. Leases

Capital Leases

The tables that follow represent a 25-year capital lease for a Federal Transfer Center in Oklahoma City. The lease agreement, which will expire in fiscal year 2019, calls for semiannual payments of \$4.5 million for 20 years; the remaining five years (lease years 21 through 25) will be land rental payments only. The BOP paid a total of \$9.1 million in payments during the fiscal year ended September 30, 2012.

As of September 30, 2012 and 2011				
Capital Leases	2012			2011
Summary of Assets Under Capital Lease Land and Buildings	\$	89,625	\$	89,625
Accumulated Amortization	Φ	(50,788)	φ	(47,800)
Total Assets Under Capital Lease (Note 8)	\$	38,837	\$	41,825



12. Leases (continued)

Future Capital Lease Payments

Future Capital Lease Payments Due				
			La	and and
Fiscal Year			В	uildings
2013			\$	9,073
2014				9,073
2015				32
2016				32
2017				32
After 2017				64
Total Future Capital Lease Payments			\$	18,306
Less: Imputed Interest				(1,679)
FY 2012 Net Capital Lease Liabilities			\$	16,627
FY 2011 Net Capital Lease Liabilities			\$	23,941
		2012		2011
Net Constal Loope Liebilities and Community		2012		2011
Net Capital Lease Liabilities not Covered by	¢	16 (27	¢	22 041
Budgetary Resources	\$	16,627	\$	23,941



13. Other Liabilities

Other liabilities as of September 30, 2012 and 2011, totaled \$229 million and \$246 million, respectively. The majority of Intragovernmental Other Liabilities are composed of tenant allowances for operating leases, monies received from prisoner funds, and certain receipts of cash that are in suspense, clearing, deposit, or general fund accounts that are owed to the Treasury. Other Liabilities With the Public are composed of future funded energy savings performance contracts and utilities. All other liabilities are current and are presented in the following table.

	 2012	 2011
Intragovernmental		
Employer Contributions and Payroll Taxes Payable	\$ 61,563	\$ 59,333
Other Post-Employment Benefits Due and Payable	965	2,408
Other Unfunded Employment Related Liabilities	761	1,157
Advances from Others	274	667
Other Liabilities	5,585	5,799
Total Intragovernmental	 69,148	69,364
With the Public		
Other Accrued Liabilities	5,933	5,613
Advances from Others	8,202	5,837
Liability for Nonfiduciary Deposit Funds		
and Undeposited Collections	51,199	48,617
Other Liabilities	94,046	116,539
Total With the Public	159,380	176,606
Total Other Liabilities	\$ 228,528	\$ 245,970



14. Contingencies and Commitments

Contingencies include various administrative proceedings, legal actions, and claims related to contract disputes and employee and inmate claims; see Note 1.M for more details. For legal actions where management and the Chief Counsel consider adverse decisions "probable" or "reasonably possible" and the amounts are reasonably estimable, information is disclosed below. The amounts as of September 30, 2012 and 2011 are presented in the following table.

	Accrued		Estimated Range of Loss			
	Lia	abilities]	Lower		Upper
As of September 30, 2012			-			
Probable	\$	4,230	\$	4,230	\$	10,570
Reasonably Possible				8,229		20,261
As of September 30, 2011						
Probable	\$	8,563	\$	8,563	\$	15,490
Reasonably Possible				16,378		38,141

15. Earmarked Funds

The Trust Fund is a self-sustaining trust revolving fund account that is funded through the sale of goods and services to inmates. The Trust Fund receives no appropriated funds, and the majority of its funding is through revenues generated by the sale of merchandise, telephone services, and electronic messaging to inmates. Regular items sold through institution commissaries are marked-up 30 percent from their per unit cost. The Trust Fund Commissary inventories are comprised of merchandise on-hand at reporting sites located in the United States and Puerto Rico. Inventory sales are restricted to inmates and consist primarily of foods and beverages, hobby craft items, stamps, clothing, health and hygiene commodities, and other sundry items. Commissary items are stated at latest acquisition cost, which is adjusted using the CPI for the year to approximate the value of the inventory under the FIFO accounting methodology.

Cash receipts collected from the public for an earmarked fund are deposited in the Treasury, which uses the cash for general Government purposes. The Trust Fund invests in non-marketable market-based Treasury securities issued by the Bureau of Public Debt. These securities are available to the public but cannot be resold. These securities are purchased and redeemed at par value (the value at maturity) exclusively through the Treasury's Finance and Funding Branch. When securities are purchased, the investment is recorded at par value.

U.S. Department of Justice



15. Earmarked Funds (continued)

Beginning in 1995, the Trust Fund was granted authority to invest funds in excess of operating needs in securities guaranteed by the Treasury. Investments in U.S. Government securities are reported at cost net of amortized discounts. Discounts are amortized into interest income over the term of the investment. The Trust Fund's intent is to hold investments to maturity, unless they are needed to sustain the operations of the Trust Fund. Interest received on securities is captured in the Trust Fund and is used to defray its general operating expenses. The following table shows earmarked funds as of September 30, 2012 and 2011.

-		2012	2011		
	Tr	ust Fund	Trust Fund		
Balance Sheet					
Assets					
Fund Balance with U.S. Treasury	\$	86,948	\$	80,240	
Other Assets		27,298		27,572	
Total Assets	\$	114,246	\$	107,812	
Liabilities					
Accounts Payable	\$	14,775	\$	11,131	
Other Liabilities		13,259		13,124	
Total Liabilities	\$	28,034	\$	24,255	
Net Position					
Cumulative Results of Operations	\$	86,212	\$	83,557	
Total Net Position	\$	86,212	\$	83,557	
Total Liabilities and Net Position	\$	114,246	\$	107,812	
Statement of Net Cost					
Gross Cost of Operations	\$	361,981	\$	332,106	
Less: Earned Revenue		360,290		341,176	
Net Cost of Operations	\$	1,691	\$	(9,070)	
Statement of Changes in Net Position					
Net Position Beginning of Period	\$	83,557	\$	69,853	
Other Financing Sources		4,346		4,634	
Total Financing Sources		4,346		4,634	
Net Cost of Operations		(1,691)		9,070	
Net Change		2,655	_	13,704	
Net Position at End of Period	\$	86,212	\$	83,557	



16. Net Cost of Operations by Suborganization

The following tables show the net cost of operations for each of the BOP's goals by suborganization for the fiscal years ended September 30, 2012 and 2011.

			anizatio	ns			
	Trus	st Fund		BOP	Co	Consolidated	
Goal 2: Prevent Crime, Protect the Rights of the A	American Peo	ple, and Enf	orce Fed	leral Law			
Gross Cost	\$	-	\$	7,242	\$	7,242	
Less: Earned Revenue		-		-		-	
Net Cost of Operations		-		7,242		7,242	
Goal 3: Ensure and Support the Fair, Impartial, Ef State, Local, Tribal, and International Leve		ransparent A	Adminis	tration of Justic	e at the	Federal,	
Gross Cost		361,981		7,137,596		7,499,577	
Less: Earned Revenue		360,290		50,015		410,305	
Net Cost of Operations		1,691		7,087,581		7,089,272	
Net Cost of Operations	\$	1,691	\$	7,094,823	\$	7,096,514	
For the Fiscal Year Ended September 30, 2011		a 1					
For the Fiscal Year Ended September 30, 2011	Trus		anizatio		C	onsolidated	
		st Fund		BOP	Co	onsolidated	
For the Fiscal Year Ended September 30, 2011 Goal 2: Prevent Crime, Protect the Rights of the A		st Fund		BOP	Co	onsolidated	
Goal 2: Prevent Crime, Protect the Rights of the A Gross Cost		st Fund		BOP	_	onsolidated 6,613	
Goal 2: Prevent Crime, Protect the Rights of the A Gross Cost Less: Earned Revenue	American Peo	st Fund	orce Fec	BOP leral Law 6,613	_	6,613	
Goal 2: Prevent Crime, Protect the Rights of the A Gross Cost	American Peo	st Fund	orce Fec	BOP leral Law	_		
Goal 2: Prevent Crime, Protect the Rights of the A Gross Cost Less: Earned Revenue	American Peo \$ fficient, and T	it Fund ple, and Enfo - - - -	orce Fec \$	BOP leral Law 6,613 - 6,613	\$	6,613	
Goal 2: Prevent Crime, Protect the Rights of the A Gross Cost Less: Earned Revenue Net Cost of Operations Goal 3: Ensure and Support the Fair, Impartial, Ef	American Peo \$ fficient, and T	it Fund ple, and Enfo - - - -	orce Fec \$	BOP leral Law 6,613 - 6,613	\$	6,613	
 Goal 2: Prevent Crime, Protect the Rights of the A Gross Cost Less: Earned Revenue Net Cost of Operations Goal 3: Ensure and Support the Fair, Impartial, E4 State, Local, Tribal, and International Level 	American Peo \$ fficient, and T	it Fund ple, and Enfo - - - ransparent A	orce Fec \$	BOP leral Law 6,613 - 6,613 tration of Justic	\$	6,613 - - - - - - - - - - - - - - - - - - -	
 Goal 2: Prevent Crime, Protect the Rights of the A Gross Cost Less: Earned Revenue Net Cost of Operations Goal 3: Ensure and Support the Fair, Impartial, Eff State, Local, Tribal, and International Leve Gross Cost 	American Peo \$ fficient, and T	tt Fund ple, and Enfo - - Transparent A 332,106	orce Fec \$	BOP leral Law 6,613 - 6,613 tration of Justic 6,881,259	\$	6,613 - - - - - - - - - - - - - - - - - - -	



17. Imputed Financing from Costs Absorbed by Others

Imputed Inter-Departmental Financing Sources are the unreimbursed (i.e. non-reimbursed and under-reimbursed) portion of the full costs of goods and services received by the BOP from a providing entity that is not part of the DOJ. In accordance with SFFAS No. 30, "Inter-Entity Cost Implementation Amending SFFAS 4, Managerial Cost Accounting Standards and Concepts", the material Imputed Inter-Departmental financing sources recognized by the BOP are the cost of benefits for the Federal Employees Health Benefits Program (FEHB), the Federal Employees' Group Life Insurance Program (FEGLI), the Federal Pension plans that are paid by other Federal entities, and any un-reimbursed payments made from the Treasury Judgment Fund on behalf of the BOP. The Treasury Judgment Fund was established by the Congress and funded at 31 U.S.C. 1304 to pay in whole or in part the court judgments and settlement agreements negotiated by the Department on behalf of agencies, as well as certain types of administrative awards. Interpretation of Federal Financial Accounting Standards Interpretation No. 2, "Accounting for Treasury Judgment Fund Transactions," requires agencies to recognize liabilities and expenses when unfavorable litigation outcomes are probable and the amount can be estimated and will be paid by the Treasury Judgment Fund.

SFFAS No. 5, "Accounting for Liabilities of the Federal Government," requires that employing agencies recognize the cost of pensions and other retirement benefits during their employees' active years of service. SFFAS No. 5 requires OPM to provide cost factors necessary to calculate cost. OPM actuaries calculate the value of pension benefits expected to be paid in the future, and then determine the total funds to be contributed by and for covered employees, such that the amount calculated would be sufficient to fund the projected pension benefits. For employees covered by CSRS, the cost factors are 29.8 percent of basic pay for regular, 50.9 percent law enforcement officers, 23.2 percent regular offset, and 45.2 percent law enforcement officers offset. For employees covered by FERS, the cost factors are 13.7 percent of basic pay for regular and 29.7 percent for law enforcement officers.

The cost to be paid by other agencies is the total calculated future costs, less employee and employer contributions. In addition, the cost of other retirement benefits, which include health and life insurance that are paid by other Federal entities, must also be disclosed.



17. Imputed Financing from Costs Absorbed by Others (continued)

Imputed Intra-Departmental Financing Sources as defined in SFFAS No. 4, "Managerial Cost Accounting Concepts and Standards for the Federal Government," and FASAB Interpretation No. 6, "Accounting for Imputed Intra-Departmental Costs: An Interpretation of SFFAS No. 4," are the unreimbursed portion of the full costs of goods and services received by the BOP from a providing entity that is part of the DOJ. Recognition is required for those transactions determined to be material to the receiving entity. The determination of whether the cost is material requires considerable judgment based on the specific facts and circumstances of each type of good or service provided. SFFAS No. 4 also states that costs for broad and general support need not be recognized by the receiving entity, unless such services form a vital and integral part of the operations or output of the receiving entity. Costs are considered broad and general if they are provided to many, if not all, reporting components and not specifically related to the receiving entity's output. In accordance with FASAB Interpretation No. 6, the BOP management reviews Imputed Intra-Departmental Financing Sources quarterly to determine materiality. As of September 30, 2012 these costs are deemed immaterial and are not reported.

	2012	2011
Imputed Inter-Departmental Financing		
Treasury Judgment Fund	\$ 5,597	\$ 5,367
Health Insurance	176,828	183,388
Life Insurance	460	460
Pension	55,133	73,309
Total Imputed Inter-Departmental	\$ 238,018	\$ 262,524
Total Imputed Financing	\$ 238,018	\$ 262,524

18. Information Related to the Statement of Budgetary Resources

Apportionment Categories of Obligations Incurred:

The apportionment categories are determined in accordance with the guidance provided in Part 4 "Instructions on Budget Execution" of OMB Circular A-11, "Preparation, Submission and Execution of the Budget". Category A represents resources apportioned for calendar quarters.



18. Information Related to the Statement of Budgetary Resources (continued)

For the Figure Var Ended Sontomber 20, 2012	Direct Obligations	Reimbursable Obligations	Total Obligations Incurred
For the Fiscal Year Ended September 30, 2012 Obligations Apportioned Under Category A	\$ 6,963,830	\$ 201,031	\$ 7,164,861
For the Fiscal Year Ended September 30, 2011 Obligations Apportioned Under Category A	\$ 6,725,968	\$ 44,645	\$ 6,770,613

Status of Undelivered Orders:

Undelivered Orders (UDO) represent the amount of goods and/or services ordered, which have not been actually or constructively received. This amount includes any orders which may have been prepaid or advanced but for which delivery or performance has not yet occurred.

As of September 30, 2012 and 2011		
	 2012	 2011
UDO Obligations Unpaid	\$ 311,154	\$ 432,938
UDO Obligations Prepaid/Advanced	163,748	(733)
Total UDO	\$ 474,902	\$ 432,205

Permanent Indefinite Appropriations:

A permanent indefinite appropriation is open-ended as to both its period of availability (amount of time the agency has to spend the funds) and its amount.

Congress established the Trust Fund in 1932 to allow inmates a means to purchase additional products and services above the necessities provided by appropriated Federal funds. The Trust Fund is a self-sustaining trust revolving fund account that is funded through sales of goods and services, rather than annual or no-year appropriations.

U.S. Department of Justice



18. Information Related to the Statement of Budgetary Resources (continued)

Legal Arrangements Affecting Use of Unobligated Balances:

Unobligated balances represent the cumulative amount of budget authority that is not obligated and that remains available for obligation based on annual legislative requirements and other enabling authorities, unless otherwise restricted. The use of unobligated balances is restricted based on annual legislation requirements and other enabling authorities. Funds are appropriated on an annual, multi-year, and no-year basis. Appropriated funds shall expire on the last day of availability and are no longer available for new obligations. Unobligated balances in unexpired fund symbols are available in the next fiscal year for new obligations unless some restrictions had been placed on those funds by law. Amounts in expired fund symbols are not available for new obligations, but may be used to adjust previously established obligations.

Statement of Budgetary Resources vs. the Budget of the United States Government:

The reconciliation between the Statement of Budgetary Resources and the Budget of the United States Government for fiscal year 2011 is shown in the following table. The reconciliation as of September 30, 2012 is not presented, because the submission of the Budget of the United States Government (Budget) for FY 2014, which presents the execution of the FY 2012 Budget, occurs after publication of these financial statements. The Department of Justice Budget Appendix can be found on the OMB website (<u>http://www.whitehouse.gov/omb/budget</u>) and will be available in early February 2013.

For the Fiscal Year Ended September 30, 201 (Dollars in millions)	1				
			Distributed		
	Budgetary Resources	Obligations Incurred	Offsetting Receipts	Net Outlays	
Statement of Budgetary Resources (SBR)	\$ 7,150	\$ 6,771	\$ 3	\$ 6,512	
Funds not Reported in the Budget					
Expired Funds	(71)	(6)	-	-	
Reconciling Item 153220(ZX)	-	-	(3)	3	
Other (Rounding)	1	-	-	-	
Budget of the United States Government	\$ 7,080	\$ 6,765	\$ -	\$ 6,515	



19. Reconciliation of Net Cost of Operations (proprietary) to Budget (formerly the Statement of Financing)

For the Fiscal Years Ended September 30, 2012 and 2011		
•	2012	 2011
Resources Used to Finance Activities		
Budgetary Resources Obligated		
Obligations Incurred	\$ 7,164,861	\$ 6,770,613
Less: Spending Authority from Offsetting Collections and		
Recoveries	 585,244	392,987
Obligations Net of Offsetting Collections and Recoveries	 6,579,617	 6,377,626
Less: Offsetting Receipts	5,452	 3,306
Net Obligations	6,574,165	6,374,320
Other Resources		
Donations and Forfeitures of Property	30	226
Transfers-In/Out Without Reimbursement	151,645	1,413
Imputed Financing from Costs Absorbed by Others (Note 17)	238,018	262,524
Net Other Resources Used to Finance Activities	389,693	264,163
Total Resources Used to Finance Activities	 6,963,858	 6,638,483
 Resources Used to Finance Items not Part of the Net Cost of Operations Net Change in Budgetary Resources Obligated for Goods, Services, and Benefits Ordered but not Yet Provided Resources That Fund Expenses Recognized in Prior Periods (Note 20) Budgetary Offsetting Collections and Receipts That do not Affect Net Cost of Operations Resources Used to Finance Items not Part of the Net Cost of Operations Total Resources Used to Finance Net Cost of Operations 	\$ (42,540) (32,591) 5,452 (302,363) (372,042) 6,591,816	\$ 138,188 (6,762) 3,306 (430,370) (295,638) 6,342,845
Components of Net Cost of Operations That Will not Require or Generate Resources in the Current Period Components That Will Require or Generate Resources		
in Future Periods (Note 20)	\$ 103,417	\$ 115,361
		,
Depreciation and Amortization	392,982	373,138
Revaluation of Assets or Liabilities	8,299	2,958
Total Components of Net Cost of Operations That Will not	,	 · · · · ·
Require or Generate Resources in the Current Period	 504,698	 491,457
Net Cost of Operations	\$ 7,096,514	\$ 6,834,302



20. Explanation of Differences Between Liabilities Not Covered by Budgetary Resources and Components of Net Cost of Operations Requiring or Generating Resources in Future Periods

Liabilities that are not covered by realized budgetary resources and for which there is no-certainty that budgetary authority will be realized, such as the enactment of an appropriation, are considered liabilities not covered by budgetary resources. These liabilities totaling \$1,368 million and \$1,298 million on September 30, 2012 and 2011 respectively, are discussed in Note 10, Liabilities not Covered by Budgetary Resources. Decreases in these liabilities result from current year budgetary resources that were used to fund expenses recognized in prior periods. Increases in these liabilities represent unfunded expenses that were recognized in the current period. These increases along with the change in the portion of exchange revenue receivables from the public, which are not considered budgetary resources until collected, represent components of current period net cost of operations that will require or generate budgetary resources and receivables generating resources in future periods are presented in the following table.

The BOP has authority to record budgetary resources for receivables due from the Public, which mainly consists of state prisoner billings, before the funds are actually collected. For this reason, the change in Exchange Revenue receivables from the Public is not presented in the following table.

	2012		2011
Resources that Fund Expenses Recognized in Prior Periods			
Other			
Decrease in Contingent Liabilities	\$ (4,3	333) \$	-
Decrease in Unfunded Capital Lease Liabilities	(7,3	314)	(6,762)
Decrease in Other Unfunded Employment Related Liabilities	(1	396)	-
Decrease in Other Liabilities	(20,5	548)	-
Total Other	(32,5	591)	(6,762)
Total Resources that Fund Expenses Recognized in Prior Periods	\$ (32,5	\$91)	(6,762)
Components of Net Cost of Operations That Will Require or Generate Resource Increase in Accrued Annual and Compensatory Leave Liabilities		ods 552 \$	1,334
Increase in Environmental and Disposal Liabilities	+ -,-	500	820
Other	1,.	,00	020
Increase in Actuarial FECA Liabilities	92,	65	25,341
Increase in Accrued FECA Liabilities	8,2	200	5,354
Increase in Contingent Liabilities		-	3,736
Increase in Other Unfunded Employment Related Liabilities		-	234
Increase in Other Liabilities		-	78,542
Total Other	100,3	365	113,207
Total Components of Nat Cost of Operations That Will Pequire			
Total Components of Net Cost of Operations That Will Require			

U.S. DEPARTMENT OF JUSTICE

BUREAU OF PRISONS

REQUIRED SUPPLEMENTARY INFORMATION (UNAUDITED)



This page intentionally left blank.



The BOP's deferred maintenance is immaterial. The BOP maintains maintenance schedules to monitor the condition of its PP&E. Due to health and safety concerns for staff and inmates, the BOP does not defer necessary maintenance.

U.S. Department of Justice Bureau of Prisons Required Supplementary Information Combining Statement of Budgetary Resources Broken Down by Major Budget Account For the Fiscal Year Ended September 30, 2012



	S&E		B&F		TF	Total
Budgetary Resources:						
Unobligated Balance, Brought Forward, October 1	\$ 125,985	\$	197,447	\$	56,381	\$ 379,813
Recoveries of Prior Year Unpaid Obligations	23,388		-		-	23,388
Other Changes in Unobligated Balance	(1,862)		-		-	(1,862
Unobligated Balance from Prior Year Budget Authority, Net	 147,511		197,447		56,381	 401,339
Appropriations (discretionary and mandatory)	6,543,581		54,000		-	6,597,581
Spending Authority from Offsetting Collections (discretionary and mandatory)	50,551		151,015		360,290	561,856
Total Budgetary Resources	\$ 6,741,643	\$	402,462	\$	416,671	\$ 7,560,776
Status of Budgetary Resources:						
Obligations Incurred	6,528,886		279,076		356,899	7,164,861
Unobligated Balance, End of Period:						
Apportioned	109,126		123,386		-	232,512
Exempt from Apportionment	-		-		59,772	59,772
Unapportioned	 103,631		-		-	 103,631
Total Unobligated Balance - End of Period	 212,757		123,386		59,772	 395,915
Total Status of Budgetary Resources:	\$ 6,741,643	\$	402,462	\$	416,671	\$ 7,560,776
Change in Obligated Balance:						
Obligated Balance, Net - Brought Forward, October 1						
Unpaid Obligations, Gross	\$ 805,075	\$	221,982	\$	24,887	\$ 1,051,944
Less: Uncollected Customer Payments from Federal Sources	 9,854		-		1,028	 10,882
Total Obligated Balance, Net - Brought Forward, October 1	795,221		221,982		23,859	1,041,062
Obligations Incurred	6,528,886		279,076		356,899	7,164,861
Less: Outlays, Gross	6,565,969		404,786		353,717	7,324,472
Change in Uncollected Customer Payments from Federal Sources	708		-		136	844
Less: Recoveries of Prior Year Unpaid Obligations	23,388		-		-	23,388
Obligated Balance, Net - End of Period			0.6 0 50		2 0.070	0.00.045
Unpaid Obligations, Gross	744,604		96,272		28,069	868,945
Less: Uncollected Customer Payments from Federal Sources	 9,146	<u></u>	-	_	892	 10,038
Total Obligated Balance, Net - End of Period	\$ 735,458	\$	96,272	\$	27,177	\$ 858,907
Budgetary Authority and Outlays, Net: Budgetary Authority, Gross (discretionary and mandatory)	6,594,132		205,015		360,290	7,159,437
Less: Actual Offsetting Collections (discretionary and mandatory)	51,259		151,015		360,426	562,700
Change in Uncollected Customer Payments from Federal Sources	708		151,015		136	502,700
(discretionary and mandatory)	/08		-		150	844
Budget Authority, Net (discretionary and mandatory)	\$ 6,543,581	\$	54,000	\$	-	\$ 6,597,581
Outlays, Gross (discretionary and mandatory)	\$ 6,565,969	\$	404,786	\$	353,717	\$ 7,324,472
Less: Actual Offsetting Collections (discretionary and mandatory)	 51,259		151,015		360,426	 562,700
Outlays, Net (discretionary and mandatory)	 6,514,710		253,771		(6,709)	 6,761,772
Less: Distributed Offsetting Receipts	 5,452		-		-	 5,452
Agency Outlays, Net (discretionary and mandatory)	\$ 6,509,258	\$	253,771	\$	(6,709)	\$ 6,756,320

U.S. Department of Justice Bureau of Prisons Required Supplementary Information Combining Statement of Budgetary Resources Broken Down by Major Budget Account For the Fiscal Year Ended September 30, 2011



Dollars in Thousands		S&E	B&F		TF	Total
Budgetary Resources:					_	
Unobligated Balance, Brought Forward, October 1	\$	109,103	\$ 223,773	\$	45,030	\$ 377,906
Recoveries of Prior Year Unpaid Obligations		4,539	-		-	4,539
Other Changes in Unobligated Balance		(1,834)	-		-	(1,834)
Unobligated Balance from Prior Year Budget Authority, Net		111,808	 223,773		45,030	 380,611
Appropriations (discretionary and mandatory)		6,282,410	98,957		-	6,381,367
Spending Authority from Offsetting Collections (discretionary and mandatory)		47,272	-		341,176	388,448
Total Budgetary Resources	\$	6,441,490	\$ 322,730	\$	386,206	\$ 7,150,426
Status of Budgetary Resources:						
Obligations Incurred		6,315,505	125,283		329,825	6,770,613
Unobligated Balance, End of Period:						
Apportioned		60,770	197,447		-	258,217
Exempt from Apportionment		-	-		56,381	56,381
Unapportioned		65,215	-		-	65,215
Total Unobligated Balance - End of Period	-	125,985	 197,447	-	56,381	 379,813
Total Status of Budgetary Resources:	\$	6,441,490	\$ 322,730	\$	386,206	\$ 7,150,426
Change in Obligated Balance:						
Obligated Balance, Net - Brought Forward, October 1						
Unpaid Obligations, Gross	\$	703,133	\$ 458,635	\$	23,444	\$ 1,185,212
Less: Uncollected Customer Payments from Federal Sources		5,197	-		1,148	6,345
Total Obligated Balance, Net - Brought Forward, October 1		697,936	 458,635		22,296	 1,178,867
Obligations Incurred		6,315,505	125,283		329,825	6,770,613
Less: Outlays, Gross		6,209,024	361,936		328,382	6,899,342
Change in Uncollected Customer Payments from Federal Sources		(4,657)	-		120	(4,537)
Less: Recoveries of Prior Year Unpaid Obligations		4,539	-		-	4,539
Obligated Balance, Net - End of Period						
Unpaid Obligations, Gross		805,075	221,982		24,887	1,051,944
Less: Uncollected Customer Payments from Federal Sources		9,854	 -		1,028	 10,882
Total Obligated Balance, Net - End of Period	\$	795,221	\$ 221,982	\$	23,859	\$ 1,041,062
Budgetary Authority and Outlays, Net:						
Budgetary Authority, Gross (discretionary and mandatory)		6,329,682	98,957		341,176	6,769,815
Less: Actual Offsetting Collections (discretionary and mandatory)		42,615	-		341,296	383,911
Change in Uncollected Customer Payments from Federal Sources (discretionary and mandatory)		(4,657)	-		120	(4,537)
Budget Authority, Net (discretionary and mandatory)	\$	6,282,410	\$ 98,957	\$	-	\$ 6,381,367
Outlays, Gross (discretionary and mandatory)	\$	6,209,024	\$ 361,936	\$	328,382	\$ 6,899,342
Less: Actual Offsetting Collections (discretionary and mandatory)		42,615	 -		341,296	 383,911
Outlays, Net (discretionary and mandatory)	-	6,166,409	 361,936		(12,914)	 6,515,431
Less: Distributed Offsetting Receipts		3,306	 -			 3,306
Agency Outlays, Net (discretionary and mandatory)	\$	6,163,103	\$ 361,936	\$	(12,914)	\$ 6,512,125

This page intentionally left blank.

U.S. DEPARTMENT OF JUSTICE

BUREAU OF PRISONS

OTHER ACCOMPANYING INFORMATION (UNAUDITED)



This page intentionally left blank.



F	U.S. Department of Justice Bureau of Prisons Combined Schedule of Spending or the Fiscal Year Ended September 30,	2012	
Dollars in Thousar	ıds		2012
What Money is Av	ailable to Spend?		
Total Resources		\$	7,560,776
Less: Amount Avai	lable but Not Agreed to be Spent		292,284
Less: Amount Not	Available to be Spent		103,631
Total Amounts Ag	reed to be Spent	\$	7,164,861
How was the Mond	ev Snent?		
Personnel Compens			
1100	Personnel Compensation	\$	2,604,879
1200	Personnel Benefits	+	1,268,354
1300	Former Personnel		3,081
2100	Travel & Transportation of Persons		31,863
2200	Transportation of Things		13,020
Contractual Service	s and Supplies		
2300	Rent, Communications, and Utilities		355,541
2400	Printing		1,257
2500	Other Services		2,056,457
2600	Supplies and Materials		850,074
Acquisition of Asse	ts		
3100	Equipment/IT Software		114,359
3200	Leasehold Improvements		1,858
Grants and Fixed C	-		
4100	Grants		6,088
4200	Special Payments		17,274
4300	Interest and Dividends		367
Total Spending			7,324,472
Amounts Remaining		\$	(159,611
Total Amounts Ag	reed to be Spent	\$	7,164,861



TREASURY SYMBOL MATRIX

	A 1 1 1 T
15121060	Salaries and Expense
15111060	Salaries and Expense
15101060	Salaries and Expense
15091060	Salaries and Expense
15081060	Salaries and Expense
15071060	Salaries and Expense
1511/121060	Salaries and Expense
1510/111060	Salaries and Expense
1509/101060	Salaries and Expense
1508/091060	Salaries and Expense
1507/081060	Salaries and Expense
1506/071060	Salaries and Expense
7515121060	Public Health Services
7515111060	Public Health Services
7515101060	Public Health Services
7515091060	Public Health Services
7515081060	Public Health Services
7515071060	Public Health Services
15X1003	Buildings and Facilities
15X8408	Revolving Trust Fund
15X1060	Salaries and Expense
15X6085	Deposit Fund (Prisoners)
15X8600	Violent Crime Reduction Program
151060	General Fund (Forfeiture Unclaimed)
151099	General Fund (Fines, Penalties, Forfeiture)
153220	General Fund (Miscellaneous Receipts)
151210	Conscience Fund
151299	Gifts to U.S.
151435	Miscellaneous Interest Received
15F3880.10	Clearing Account (Budget)
15F3875.10	Clearing Account (Budget)
15X6275.10	Deposit Fund (State/Local Taxes)
20X1807	BOP Refund Erroneously Received
20X6133	BOP Payment Unclaimed Money
15_7001	Elimination Fund
15_7002	Elimination Fund



PRISONER CAPACITY REQUIREMENTS

The numbers in the chart reflect the additional requested, funded, and partially funded capacity (number of beds) required for each established facility.

Note that the estimated construction completion dates supplied below are projections, not fixed dates. Also, once construction is completed at an institution, that institution does not immediately begin accepting inmates, as there are necessary activation and preparatory procedures that must be enacted beforehand.

REQUE	STED, FU	NDED, OR	PARTIA	LLY FUNI	DED CAPA	CITY RE(UIREMEN	NTS			
	2013	2014	2015	2016	2017	2018	2019	2020	2021	2022	Total
ADDITIONAL CAPACITY:											
FCI Mendota, CA (Medium/Camp)	552										552
FCI Berlin, NH (Medium/Camp)	784	552									1,336
FCI Aliceville, AL (Secure Female/Low Camp)	700	1,092									1,792
FCI Hazelton, WV (Medium/Camp)	114	1,166									1,280
USP Yazoo City, MS (High/Camp)	856	360									1,216
USP Bennettsville, SC (High/Camp)						128	608	480			1,216
USP Letcher County, KY (High/Camp)						128	608	480			1,216
FCI Leavenworth, KS (Medium/Camp)						128	728	552			1,408
FCI Florida (Medium/Camp)							728	680			1,408
FCI South Central (Medium/Camp)							128	728	552		1,408
USP South Central (High/Camp)						128	128	480	480		1,216
USP El Reno, OK (High/Camp)							128	608	480		1,216
USP North Central/Pekin, IL (High/Camp)							128	128	480	480	1,216
USP Southeast (High/Camp)								128	608	480	1,216
FCI Northeast (Medium/Camp)								728	680		1,408
FCI South Central (Medium/Camp)								128	728	552	1,408
FCI Western (Medium/Camp)								128	728	552	1,408
FCI North Central (Medium/Camp)										600	600
USP Mid-Atlantic (High/Camp)									128	608	736
USP Western (High/Camp)									128	608	736
USP Mid-Atlantic (High/Camp)									128	128	256
FCI Northeast (Medium/Camp)										728	728
USP South Central (High/Camp)										128	128
USP Mid-Atlantic (High/Camp)											-
FCI Southeast (Medium/Camp)											-
FCI South Central (Medium/Camp)											-
FCI North Central (Medium/Camp)											-
Total	3,006	3,170	-	-	-	512	3,184	5,248	5,120	4,864	25,104

This exhibit includes facilities requested, funded, or partially funded capacity requirements through September 30, 2012.



Operating Lease Identifier		Total Future Payments
230 N First Avenue	Phoenix, AZ	\$ 61
230 N First Avenue	Phoenix, AZ	31
255 E Temple Street	Los Angeles, CA	3
501 I Street	Sacramento, CA	29
2880 Sunrise Boulevard	Rancho Cordova, CA	71
7338 Shoreline Drive	Stockton, CA	7,06
324 Horton Plaza	San Diego, CA	81
9692 Via Excelencia	San Diego, CA	52
11900 East Cornell Avenue	Aurora, CO	19,94
320 First Street NW	Washington, DC	2,93
500 First Street NW	Washington, DC	33,34
200 Constitution Avenue NW	Washington, DC	19
3800 Camp Creek Parkway	Atlanta, GA	5,06
450 S Federal Street	Chicago, IL	71
5270 S Cicero Avenue	Chicago, IL	3,02
55 E Monroe Street	Chicago, IL	
200 W Adams Street	Chicago, IL	
318 S Federal	Chicago, IL	1,29
Fourth & State Avenue	Kansas City, KS	1,87
302 Sentinel Drive	Annapolis Junction, MD	6,48
300 S Fourth Street	Minneapolis, MN	2,32
1222 Spruce	St. Louis, MO	38
36 E Seventh Street	Cincinnati, OH	37
200 Chestnut Street	Philadelphia, PA	1,06
1000 Liberty Avenue	Pittsburgh, PA	29
600 Arch Street	Philadelphia, PA	8
701 Market Street	Philadelphia, PA	44
125 S 2nd Street	Philadelphia, PA	
701 Broadway	Nashville, TN	27
701 San Jacinto Street	Houston, TX	10
701 San Jacinto Street	Houston, TX	25
15431 W Vantage Parkway, Suites 200 & 205	Houston, TX	35
727 E Durango Boulevard	San Antonio, TX	1,43
4211 Cedar Springs Road	Dallas, TX	8,68
324 S State St	Salt Lake City, UT	4
Building A, 6810	Franconia, VA	38
796 N Foxcroft Avenue	Martinsburg, WV	2,70
		\$ 104,48

OPERATING LEASES AS OF SEPTEMBER 30, 2012 (IN THOUSANDS)