



OFFICES, BOARDS AND DIVISIONS ANNUAL FINANCIAL STATEMENTS FISCAL YEAR 2011

U.S. Department of Justice Office of the Inspector General Audit Division

> Audit Report 12-13 February 2012

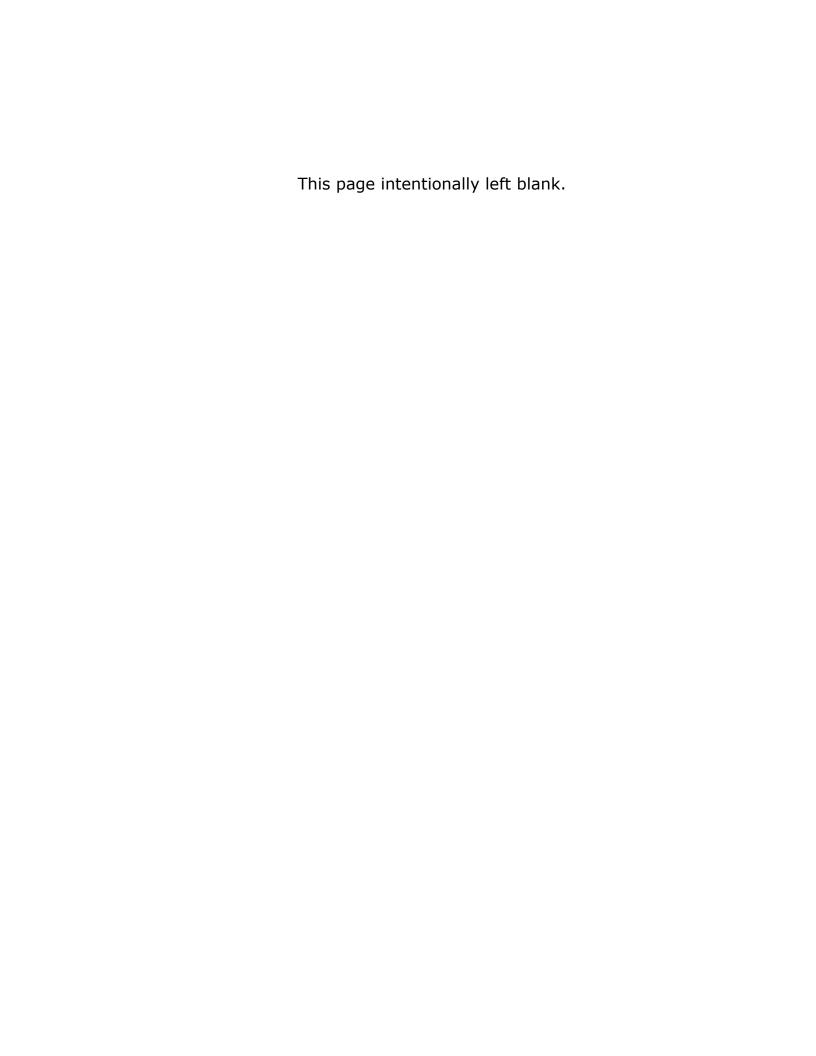
OFFICES, BOARDS AND DIVISIONS ANNUAL FINANCIAL STATEMENTS FISCAL YEAR 2011

OFFICE OF THE INSPECTOR GENERAL COMMENTARY AND SUMMARY

This audit report contains the Annual Financial Statements of the Offices, Boards and Divisions (OBDs) for the fiscal years (FY) ended September 30, 2011, and September 30, 2010. Under the direction of the Office of the Inspector General (OIG), KPMG LLP performed the OBD's audit in accordance with U.S. generally accepted government auditing standards. The audit resulted in an unqualified opinion on the FY 2011 financial statements. An unqualified opinion means that the financial statements present fairly, in all material respects, the financial position and the results of the entity's operations in conformity with U.S. generally accepted accounting principles. For FY 2010, the OBDs also received an unqualified opinion on its financial statements (OIG Report No. 11-11).

KPMG LLP also issued reports on internal control over financial reporting and on compliance and other matters. The auditors did not identify any significant deficiencies in the FY 2011 *Independent Auditors' Report on Internal Control over Financial Reporting*. Additionally, no instances of non-compliance with applicable laws and regulations, and the *Federal Financial Management Improvement Act of 1996* were identified during the audit in the FY 2011 *Independent Auditors' Report on Compliance and Other Matters*.


The OIG reviewed KPMG LLP's reports and related documentation and made necessary inquiries of its representatives. Our review, as differentiated from an audit in accordance with U.S. generally accepted government auditing standards, was not intended to enable us to express, and we do not express, an opinion on the OBDs' financial statements, conclusions about the effectiveness of internal control, conclusions on whether the OBDs' financial management systems substantially complied with the *Federal Financial Management Improvement Act of 1996*, or conclusions on compliance with laws and regulations. KPMG LLP is responsible for the attached auditors' reports dated November 8, 2011, and the conclusions expressed in the reports. However, our review disclosed no instances where KPMG LLP did not comply, in all material respects, with U.S. generally accepted government auditing standards.



OFFICES, BOARDS AND DIVISIONS ANNUAL FINANCIAL STATEMENTS FISCAL YEAR 2011

TABLE OF CONTENTS

<u>PAGE</u>
MANAGEMENT'S DISCUSSION AND ANALYSIS3
INDEPENDENT AUDITORS' REPORTS
REPORT ON FINANCIAL STATEMENTS35
REPORT ON INTERNAL CONTROL OVER FINANCIAL REPORTING37
REPORT ON COMPLIANCE AND OTHER MATTERS39
PRINCIPAL FINANCIAL STATEMENTS AND RELATED NOTES
CONSOLIDATED BALANCE SHEETS42
CONSOLIDATED STATEMENTS OF NET COST43
CONSOLIDATED STATEMENTS OF CHANGES IN NET POSITION44
COMBINED STATEMENTS OF BUDGETARY RESOURCES46
COMBINED STATEMENTS OF CUSTODIAL ACTIVITY47
NOTES TO THE PRINCIPAL FINANCIAL STATEMENTS48
REQUIRED SUPPLEMENTARY INFORMATION
COMBINING STATEMENTS OF BUDGETARY RESOURCES



Management's Discussion and Analysis Unaudited

This page intentionally left blank.

Management's Discussion and Analysis (MD&A) (unaudited)

This report presents the Annual Financial Statements of the Offices, Boards and Divisions (the OBDs) for the fiscal years (FY) ended September 30, 2011 and 2010. In accordance with the Government Management Reform Act (GMRA) of 1994, the Attorney General prepares, and submits to the Director of the Office of Management and Budget (OMB), audited financial statements covering the accounts and activities of the Department of Justice (DOJ or the Department). The OBDs entity is comprised of legal, executive, and management organizations. Collectively, these organizations comprise one of the DOJ financial statement reporting entities.

MISSION

The overall mission of the Department, as reflected in its Strategic Plan for the FYs 2007-2012, is stated as follows:

"...to enforce the law and defend the interests of the United States according to the law; to ensure public safety against threats foreign and domestic; to provide federal leadership in preventing and controlling crime; to seek just punishment for those guilty of unlawful behavior; and to ensure fair and impartial administration of justice for all Americans."

The OBDs play a major role in carrying out this mission. The OBDs entity is diverse, with responsibility for performing a broad array of program activities. The OBDs represent the American people in all legal matters involving the United States Government. These legal activities include ensuring fair and healthy competition of business; safeguarding consumers; enforcing drug and immigration laws; and protecting citizens through effective law enforcement. The OBDs also supervise the administration of bankruptcy cases in the federal Bankruptcy Courts; uphold the civil rights of all Americans; enforce laws protecting the environment; represent the United States in civil and criminal litigation; develop and enforce criminal statutes; conduct criminal investigations and coordinate law enforcement matters with foreign governments; and represent the United States in civil and criminal litigation arising from internal revenue laws. Additionally, the National Security Division (NSD) consolidates the Department's primary national security elements within a single Division to ensure greater coordination and unity of purpose between prosecutors and law enforcement agencies as well as intelligence attorneys and the Intelligence Community.

The OBDs conduct all suits in the Supreme Court in which the United States is concerned. Further, the OBDs represent the Government in legal matters, including the rendering of advice and opinions, upon request, to the President and to the heads of executive departments and agencies.

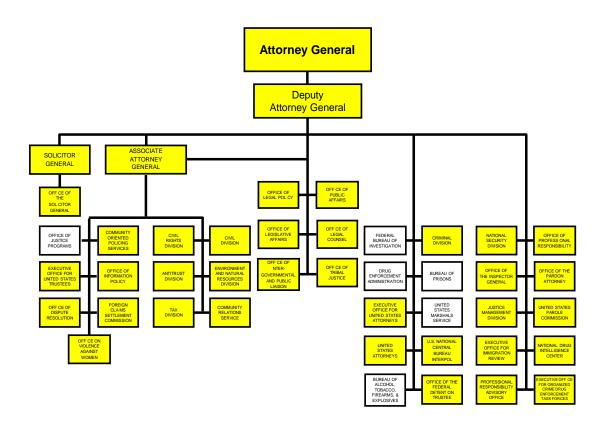
In addition to legal activities, the OBDs provide leadership and assistance to State, local, and tribal governments through the Office of Community Oriented Policing Services (COPS). The OBDs include the DOJ executive leadership offices, which assist the Attorney General in the overall supervision and management of DOJ programs, and provide executive assistance and support to the 94 Offices of the United States Attorneys (USAs). The OBDs perform the management, policy development, and advisory functions that support DOJ budgeting and financial management, personnel management, information technology management, equal employment opportunity, and resource planning. Finally, the OBDs manage and oversee federal prisoner detention by establishing a secure and effective operating environment that drives efficient and fair expenditure of appropriated funds. Administratively, the OBDs manage the Working Capital Fund (WCF), which is a revolving fund that is authorized by law to finance a cycle of operations where the costs for

goods or services provided are charged back to the recipient. The funds received are available to continue operations and for future investments. In many ways, the WCF has characteristics typical of a business enterprise.

ORGANIZATIONAL STRUCTURE

The following organization chart shows the organizational structure of the OBDs entity (the OBDs are shown in colored or shaded boxes) as it relates to the rest of the Department (non-OBDs are shown in boxes that are not colored or shaded). The Justice Management Division (JMD) oversees the administrative operations of the WCF.

U.S. DEPARTMENT OF JUSTICE



APPROVED BY: DATE: Apr. 30, 2010

ERIC H. HOLDER, JR.
ATTORNEY GENERAL

FINANCIAL STRUCTURE

The OBDs receive funding in over 130 different annual, multi-year, and no-year appropriations. Generally, annual appropriations provide for most, but not all, salaries and expenses, and core program activities, while multi-year and no-year provide for a wide variety of specialized programs, activities, and functions. Individual OBDs components receive allotments and sub-allotments, as part of DOJ funds control. The OBDs financial statements report the consolidated assets, liabilities, and results of the OBDs operations.

ANALYSIS OF FINANCIAL STATEMENTS

The OBDs financial statements received an unqualified audit opinion for the twelfth straight year. These statements have been prepared from the accounting records of OBDs in conformity with the U.S. generally accepted accounting principles and OMB Circular A-136, "Financial Reporting Requirements." These principles are the standards prescribed by the Federal Accounting Standards Advisory Board (FASAB).

Highlights of the financial and budgetary information presented in the financial statements are shown below:

Assets – The OBDs Consolidated Balance Sheet as of September 30, 2011 shows \$6.3 billion in total assets, a decrease of \$467 million from the FY 2010 total assets of \$6.8 billion. This decrease is primarily related to a Change in Accounting Principle related to the reporting of Debt Collection Management (DCM) collections with the General Fund Receipts account. Fund Balance with U.S. Treasury was \$5.2 billion as of September 30, 2011, which represents 83 percent of total assets.

Liabilities – Total OBDs liabilities were \$2.6 billion as of September 30, 2011, a decrease of \$130 million from the previous year's total liabilities of \$2.8 billion. This decrease can be attributed to the Change in Accounting Principle related to the reporting of Debt Collection Management (DCM) collections that were identified in prior years as Other Liabilities.

Net Cost of OBDs Operations – The Consolidated Statement of Net Cost presents the OBDs gross and net cost for the Department's three strategic goals. The net cost of OBDs operations totaled \$7.4 billion for the fiscal year ended September 30, 2011, an increase of \$223 million from the previous year's net cost of operations of \$7.1 billion. This change is due to normal operations.

Budgetary Resources – The OBDs Combined Statement of Budgetary Resources shows \$10.4 billion in total budgetary resources, a decrease of \$107 million from FY 2010 total budgetary resources of \$10.5 billion. The decrease is primarily due to a decrease in Budget Authority.

Net Outlays – The OBDs Combined Statement of Budgetary Resources shows \$6.8 billion in net outlays for the fiscal year ended September 30, 2011, an increase of \$411 million from the previous year's total net outlays of \$6.4 billion.

Custodial Collections – The OBDs Combined Statement of Custodial Activity shows \$5.3 billion in total custodial collections for the fiscal year ended September 30, 2011, an increase of \$438 million from the FY 2010 total custodial collections of \$4.8 billion. This increase is directly related to an increase in DCM Collections related to Delinquent Federal Civil Debts as required by the Federal Debt Recovery Act of 1986.

PERFORMANCE INFORMATION

The OBDs resource and performance information is presented on the following pages. The performance information is organized by Strategic Goal and Strategic Objective and is consistent with the Department's Government Performance and Results Act (GPRA) performance plans.

The OBDs Consolidated Statements of Net Cost for FY 2011 and FY 2010 are presented using the three Strategic Goals as contained in the Strategic Plan for FYs 2007-2012. The Strategic Plan is available on the Internet at DOJ's website: http://www.justice.gov. The three Strategic Goals are listed in Table 2.

Because of the diversity of the OBDs components and their individual programs and missions, the OBDs are involved in all three DOJ Strategic Goals. Table 1 and Table 2, along with associated graphs, provide an overview of the sources of OBDs resources and how they were spent (by goal).

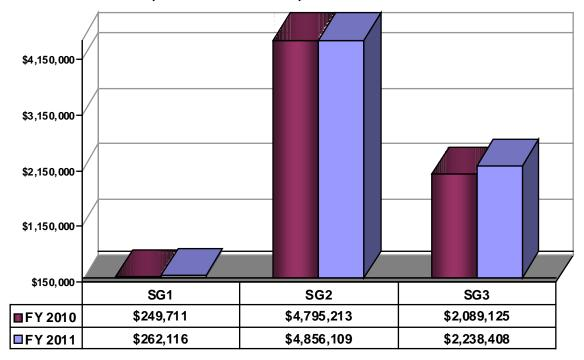
Table 1. Sources of OBDs Resources (Dollars in Thousands)

Source	FY 2011	FY 2010	Percent Change
Earned Revenue	\$1,322,329	\$1,259,260	5.0%
Budgetary Financing Sources			
Appropriations Received	6,973,745	7,310,715	-4.6%
Appropriations Transferred In/Out	(187,823)	(209,609)	10.4%
Nonexchange Revenues	1,070	319	235.4%
Transfers In/Out Without Reimbursement	113,735	75,097	51.5%
Other Adjustments and Other Budgetary Financing			
Sources	(49,664)	(49,751)	0.2%
Other Financing Sources			
Transfers In/Out Without Reimbursement	(53,304)	(81,783)	34.8%
Imputed Financing from Costs Absorbed by Others	221,611	163,195	35.8%
Total	\$8,341,699	\$8,467,443	-1.5%

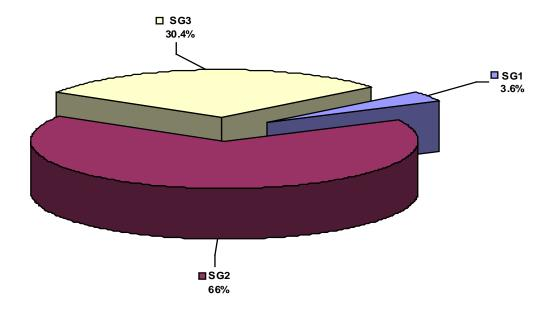
Table 2. How OBDs Resources are Spent (Dollars in Thousands)

	Stratagia Coal (SC)	FY 2011	FY 2010	Percent
SG 1	Strategic Goal (SG) Prevent Terrorism and Promote the Nation's Security	F 1 2011	F 1 2010	Change
	Gross Cost	\$378,325	\$359,943	
	Less: Earned Revenue	(116,209)	(110,232)	
	Net Cost	262,116	249,711	5.0%
SG 2	Prevent Crime, Enforce Federal Laws, and Represent the Rights and Interests of the American People			
	Gross Cost	\$5,858,718	\$5,763,437	
	Less: Earned Revenue	(1,002,609)	(968,224)	
	Net Cost	4,856,109	4,795,213	1.3%
SG 3	Ensure the Fair and Efficient Administration of Justice			
	Gross Cost	\$2,441,919	\$2,269,929	
	Less: Earned Revenue	(203,511)	(180,804)	
	Net Cost	2,238,408	2,089,125	7.1%
	Total Gross Cost	\$8,678,962	\$8,393,309	
	Less: Total Earned Revenue	(1,322,329)	(1,259,260)	
	Total Net Cost of Operations	\$7,356,633	\$7,134,049	3.1%

Comparison of Net Costs (Dollars in Thousands) - FY 2011 and FY 2010



FY 2011 Net Costs by Strategic Goal



2011 Financial Highlights

A brief description of some of the major costs included in each Strategic Goal follows.

- Strategic Goal 1, Prevent Terrorism and Promote the Nation's Security includes resources dedicated to counterterrorism initiatives in the National Security Division, the United States Attorneys' offices and Criminal Division.
- Strategic Goal 2, Prevent Crime, Enforce Federal Laws, and Represent the Rights and Interests of the American People includes the functions of the legal divisions, the U.S. Attorneys, the U.S. Trustees, and the Organized Crime Drug Enforcement Task Force program. Goal 2 also includes the Community Oriented Policing Services and the administrative costs of the Office on Violence Against Women.
- Strategic Goal 3, Ensure the Fair and Efficient Administration of Justice includes the Office of the Federal Detention Trustee, the U.S. Parole Commission, and the Executive Office for Immigration Review.

Data Reliability and Validity

The OBDs view data reliability and validity as critically important in the planning and assessment of our performance. As such, this document includes a discussion of data validation, verification, and any identified data limitations for each performance measure presented. Each Reporting Component ensures that data reported meets the following criteria:

At a minimum, performance data are considered reliable if transactions and other data that support reported performance measures are properly recorded, processed, and summarized to permit the preparation of performance information in accordance with criteria stated by management. Performance data need not be perfect to be reliable, particularly if the cost and effort to secure the best performance data possible will exceed the value of any data so obtained.

FY 2011 REPORT ON SELECTED ACCOMPLISHMENTS

STRATEGIC GOAL 1: Prevent Terrorism and Promote the Nation's Security

4% of OBDs Net Costs support this Goal.

STRATEGIC OBJECTIVE 1.1: Prevent, disrupt, and defeat terrorist operations before they occur.

STRATEGIC OBJECTIVE 1.3: Prosecute those who have committed, or intend to commit, terrorist acts in the United States.

STRATEGIC OBJECTIVE 1.4: Combat espionage against the United States.

Investigate and Prosecute Terrorist Acts

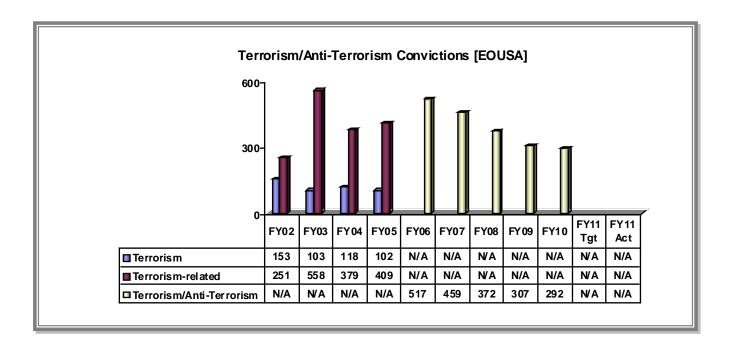
Background/Program Objectives: Through both criminal and national security investigations, DOJ works to arrest and prosecute or deport terrorists and their supporters and to disrupt financial flows that provide resources to terrorist operations. These investigations enable the Department to gather information, punish terrorists, develop and solidify relationships with critical partners, and maintain a presence visible to both potential terrorists and the American public. Within the OBDs, both the National Security Division and the United States Attorneys are heavily involved in the DOJ's counterterrorism mission. The United States Attorneys' offices, the National Security Division, and the Criminal Division focus on the development and prosecution of terrorism and cyberterrorism cases, and the coordination of information-sharing and partnerships. The 94 United States Attorneys' offices are part of a national network that coordinates the dissemination of information and the development of a preventive, investigative and prosecutorial strategy among federal law enforcement agencies, primary State and local police forces, and other appropriate State agencies in each of the 94 federal judicial districts. The National Security Division coordinates counterterrorism issues with the U.S. Attorneys' offices, other Executive Branch agencies, and multilateral organizations.

Performance Measure: DISCONTINUED MEASURE: Terrorism/Anti-Terrorism Convictions

FY 2011 Target: In accordance with Department guidance, targeted levels of performance are not projected for this indicator.

FY 2011 Actual Performance: N/A

Discussion of FY 2011 Results: This measure has been discontinued and will no longer be reported.



Data Definitions: Terrorism convictions were initially based on Executive Office for U.S. Attorneys' (EOUSA) historical data definitions in EOUSA's original program categories of International Terrorism and Domestic Terrorism. Terrorism-related convictions included program categories for terrorism-related hoaxes, terrorist financing, and anti-terrorism. These categories were implemented after September 11, 2001, and allowed EOUSA to capture more terrorism-related work. Anti-terrorism cases included defendants who did not necessarily engage in terrorist-related activity, but whose conduct was prosecuted under other statutes as part of an effort to disrupt or prevent possible terrorist attacks. Terrorism convictions were redefined as Terrorism/Anti-Terrorism convictions in the United States Attorneys' Case Management System. Terrorism cases include hoax and financing cases, as well as the traditional domestic and international terrorism cases. Anti-terrorism cases are those as defined above. In FY 2008, the use of the anti-terrorism program label was terminated, and a new program category, national security/critical infrastructure, took its place. Like the former anti-terrorism cases, cases labeled as national security/critical infrastructure are prosecuted against defendants whose criminal conduct may or may not be terrorist-related, but whose conduct affects national security or exposes critical infrastructure to potential terrorist exploitation.

Data Collection and Storage: Data are collected from the USA-5 (USA's online system that tracks personnel resource data by program category) monthly Resource Summary Report System, which summarizes the use of personnel resources allocated to USA offices. Data are also being taken from the United States Attorneys' central case management system, which contains district information including criminal matters, cases, and appeals.

Data Validation and Verification: The United States Attorneys' offices are required to submit bi-annually (April 1 and October 1) case data certifications to the EOUSA. Knowledgeable personnel (such as supervisory attorneys and legal clerks) in each district review the data.

Data Limitations: As noted above, the United States Attorneys' offices are required to submit bi-annual case data certifications to EOUSA. Attorneys and support personnel are responsible for ensuring that local procedures are followed for maintaining the integrity of the system data. The completeness and accuracy of case management systems are dependent on the commitment of the management of each United States Attorney's Office.

66% of OBDs Net Costs support this Goal.

STRATEGIC OBJECTIVE 2.1: Strengthen partnerships for safer communities and enhance the Nation's capacity to prevent, solve, and control crime.

STRATEGIC OBJECTIVE 2.4: Reduce the threat, trafficking, use, and related violence of illegal drugs.

STRATEGIC OBJECTIVE 2.6: Uphold the civil and Constitutional rights of all Americans.

STRATEGIC OBJECTIVE 2.7: Vigorously enforce and represent the interests of the United States in all matters over which the Department has jurisdiction.

STRATEGIC OBJECTIVE 2.8: Protect the integrity and ensure the effective operation of the Nation's bankruptcy system.

Successfully Litigate Cases

Background/Program Objectives: Representing the rights and interests of the American people is a top priority for the Department of Justice. Among the DOJ components sharing responsibilities to achieve this goal are the Executive Office of the U.S. Attorneys, the Antitrust, Civil, Civil Rights, Criminal, Environment and Natural Resources and Tax Divisions.

There are 94 U.S. Attorney Offices located throughout the United States and its territories. Each U.S. Attorney serves as the chief federal law enforcement officer within his or her judicial district and, as such, is responsible for the prosecution of criminal cases brought by the federal government; the litigation and defense of civil cases in which the United States is a party; the handling of criminal and civil appellate cases before United States Courts of Appeal; and the collection of civil and criminal debts and restitutions owed the federal government which are administratively uncollectable.

Additionally, the Department has litigators that specialize in the areas of: preserving a competitive market structure; defending the public fisc against unwarranted claims; protecting civil rights; enforcing federal civil and criminal statutes; safeguarding the environment; and administrating internal revenue laws.

The Antitrust Division (ATR) promotes and protects the competitive process – and the American economy – through the enforcement of antitrust laws. These laws apply to virtually all industries and to every level of business, including manufacturing, transportation, distribution, and marketing.

The Civil Division (CIV) defends challenges to Congressional statutes, Presidential actions, national security issues, benefit programs, and energy policies; pursues violators of immigration and consumer protection laws; handles thousands of affirmative and defensive cases with billions of dollars at issue related to accident and liability claims, natural disasters and other unprecedented events, and commercial issues such as bankruptcy, contract disputes, banking, insurance, patents, fraud, and debt collection; and administers the Radiation Exposure Compensation and the 9/11 Victim Compensation Programs.

The Civil Rights Division (CRT) enforces federal statutes prohibiting discrimination in education, religion, employment, credit, housing fair lending, public accommodations and facilities, conditions of confinement in state and locally operated institutions, national origin, voting, retaliation based on military service, and certain federally funded and conducted programs. Additionally, CRT enforces criminal civil rights responsibilities for human trafficking and involuntary servitude statutes; acts of racial, ethnic, sexual orientation, gender identity, disability or religious violence; "color of law" offenses by local and federal law enforcement officials; and conspiracies to interfere with federally protected rights. The Division also enforces the criminal and civil

provisions to protect the rights of people to use the services of reproductive health clinics free from interference.

The Criminal Division (CRM) develops, enforces, and supervises the application of all federal criminal laws (except those specifically assigned to other divisions). The mission of the Criminal Division is to identify and respond to critical and emerging national and international criminal threats, and to lead the enforcement, regulatory, and intelligence communities in a coordinated, nationwide response to reduce those threats. The Division engages in several functions vital to achieving its mission: investigating and prosecuting significant criminal cases and matters; providing expert legal advice and training; providing critical law enforcement tools (e.g., Title III wiretaps); and forging global law enforcement partnerships.

The Environment and Natural Resources Division (ENRD) brings cases against those who violate the nation's civil and criminal pollution-control and wildlife protection laws. Additionally, ENRD defends environmental challenges to government programs and activities and represents the U.S. in matters concerning the stewardship of the nation's natural resources and public lands. In addition, ENRD litigates cases concerning Indian rights and claims.

The Tax Division's (TAX) mission is to enforce the nation's tax laws fully, fairly, and consistently, through both criminal and civil litigation, in order to promote voluntary compliance with the tax laws, maintain public confidence in the integrity of the tax system, and promote the sound development of the law.

Performance Measure: Percent of Cases Favorably Resolved

FY 2011 Target:
Criminal Cases: 90%
Civil Cases: 80%
FY 2011 Actual:
Criminal Cases: 93%
Civil Cases: 85%

Discussion of FY 2011 Results: The U.S. Attorneys continued its efforts combating fraud with its Financial Fraud Enforcement Task Force and 94 regional mortgage fraud task forces and working groups, together with targeted financial fraud training provided at the National Advocacy Center including seminars in the areas of mortgage fraud, bank fraud, securities fraud, and public corruption. Some highlights of these efforts include the following: In April 2011, Lee Bentley Farkas was convicted in a case prosecuted by the Criminal Division and the U.S. Attorney's Office for the Eastern District of Virginia, of securities fraud and other crimes in connection with his role in a \$2.9 billion fraud scheme which contributed to the failures of one of the 50 largest banks in the United States and one of the largest privately held mortgage lending companies in the United States. On June 30, 2011, Farkas was sentenced to 30 years imprisonment, and on September 26, 2011, was ordered to pay restitution in the amount of \$3.5 million. In March and June 2011, respectively, two executives from the A&O Resource Management Ltd., Christian Allmendinger and Adley Abdulwahab, were convicted of numerous offenses that arose from their operation of a group of entities collectively referred to as A&O life settlement fraud scheme. In September 2011, Allmendinger and Abdulwahab were sentenced to 45 years and 60 years (respectively) in prison. Five other individuals pled guilty and are currently serving prison terms in connection with the A&O fraud scheme. The A&O fraud scheme caused more than 800 investors, many of whom were elderly, to lose more than \$100 million. In a health care fraud settlement in the District of Massachusetts, GlaxoSmithKline (GSK) paid \$600 million to resolve False Claims Act allegations regarding its manufacturing and distribution of certain adulterated drugs made at GSK's facility. In addition, a GSK subsidiary pled guilty to a criminal felony for releasing into interstate commerce adulterated drugs, and paid a criminal fine of \$150 million.

The Criminal Division prosecuted and achieved favorable dispositions in FY 2011 in cases covering a wide range of complex case law. Examples of this work include the successful conviction of Lee Bentley Farkas, the former chairman of a private mortgage lending company, Taylor, Bean & Whitaker (TBW), for his role in a more than \$2.9 billion fraud scheme that contributed to the failures of Colonial Bank, one of the 25 largest banks in the United States in 2009, and TBW, one of the largest privately held mortgage lending companies in the United States in 2009; the sentencing of the last defendant in a multi-defendant investigation of the Latin Kings gang in Maryland to 22-and-a-half years in prison; and a guilty plea of the owner of a mental health care company in Miami for orchestrating a \$205 million Medicare fraud scheme, which led to the sentence of 50 years in prison.

The Antitrust Division obtained \$524.3 million in criminal fines in FY 2011 against antitrust violators. The Division's investigations into the air transportation and cargo and electronic auto parts industries yielded significant restitution and fines which helped fund the Department's Crime Victims Fund. In addition, the Division continued its work with the Financial Fraud Enforcement Task Force and its efforts to wage an aggressive, coordinated and proactive effort to investigate and prosecute financial crimes. On the civil side, the Division was successful in protecting competition and U.S. consumers by challenging proposed mergers and agreements in areas as diverse as health insurance, oil and gas, software, credit and debit card networks, dairy, media, and hospital services.

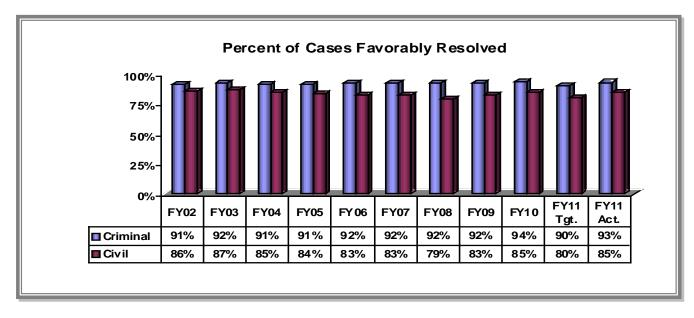
The Civil Division exceeded its target by defeating billions of dollars in unmeritorious claims, in addition to the successful defense of suits filed against the government as a result of the government's policies, laws, and involvement in commercial activities, domestic and foreign operations and entitlement programs, as well as law enforcement initiatives, military actions, and counterterrorism efforts. The Division also pursued affirmative litigation, bringing suits on behalf of the United States, which resulted in the return of billions of dollars to the Treasury, Medicare, and other entitlement programs.

The Civil Rights Division has made significant strides in fulfilling its mission to vigorously enforce the civil rights of all Americans. In the wake of the foreclosure crisis, CRT substantially increased efforts to enforce the fair lending laws, filing more law suits under the Equal Credit Opportunity Act than in any year in at least a decade, and reached the largest settlement ever under the Fair Housing Act to resolve claims of rental discrimination, as well as obtained the largest amount of monetary relief ever in a Justice Department Fair Lending settlement; training thousands of federal and local law enforcement officials and community stakeholders around the country on the Matthew Shepard and James Byrd Jr. Hate Crimes Prevention Act of 2009, as well as indicting four cases under the Act, and secured the first seven convictions under the Act; winning convictions in a landmark case against five New Orleans police officers involved in shootings of civilians and an extensive cover-up that occurred in the wake of Hurricane Katrina, which also resulted in five additional officers pleading guilty to charges related to the incident; signing comprehensive settlement agreements with Georgia and Delaware to enforce the Supreme Court's Olmstead decision, ensuring that thousands of individuals with disabilities will receive services in their communities, rather than being segregated in institutions; issuing the most extensive overhaul of the Americans with Disabilities Act regulations since the passage of the Act in 1990; stepping up enforcement of the voting rights, taking an unprecedented number of actions to protect the voting rights of military and overseas voters in the 2010 election cycle; expanded other efforts to protect members of the military and their families, including a \$20 million settlement with Bank of America/Countrywide to resolve allegations that the bank illegally foreclosed on members of the military without court orders; and conducting one of the most extensive reviews ever of a law enforcement agency, and are working with city officials, the police department and the community to develop a comprehensive blueprint for sustainability reform of the New Orleans Police Department.

The Environment and Natural Resources Division continued to enforce the Clean Water Act, the Clean Air Act, and pipeline safety laws. Specifically, the Division participated in an agreement between the Environmental Protection Agency, and the U.S. Department of Transportation with BP Exploration Alaska, Inc. (BP Alaska) under which the company will pay a \$25 million civil penalty and carry out a system-wide pipeline integrity management program, as part of a settlement for spilling more than 5,000 barrels of crude oil

from the company's pipelines on the North Slope of Alaska in 2006. The penalty is the largest per-barrel penalty to date for an oil spill. The settlement also addresses Clean Air Act violations arising out of BP Alaska's improper asbestos removal along the pipeline in the aftermath of the spill. BP Alaska is required to develop a \$60 million system-wide program to manage pipeline integrity for the company's 1,600 miles of pipeline on the North Slope. The program will address corrosion and other threats to these oil pipelines and require regular inspections and adherence to a risk-based assessment system. BP Alaska has already spent \$200 million replacing the lines that leaked on the North Slope. Of the \$25 million penalty, \$20.05 million will be deposited in the Oil Spill Liability Trust Fund established under the Clean Water Act and administered by the U.S. Coast Guard. The remainder, \$4.95 million, will be paid to the U.S. Treasury. The funds paid to the Oil Spill Liability Trust Fund will be used to finance federal response activities and provide compensation for damages sustained from future discharges or threatened discharges of oil into water or adjoining shorelines.

The Tax Division's top litigation priority continues to be the concerted civil and criminal effort to combat the serious problem of non-compliance with our tax laws by U.S. taxpayers using secret offshore accounts – a problem that a 2008 Senate report concluded costs the U.S. Treasury at least \$100 billion annually. As part of the deferred prosecution agreement the Tax Division negotiated in 2009 with UBS AG, Switzerland's largest bank, as well as a 2009 agreement negotiated among the U.S., UBS, and the Swiss government to settle a civil summons enforcement proceeding brought by the Tax Division, the Internal Revenue Service (IRS) continues to receive account information about thousands of the most significant tax cheats among the U.S. taxpayers who maintain secret Swiss bank accounts. The prosecution results so far have been encouraging: To date, approximately 150 grand jury investigations of offshore-banking clients have been initiated, of which 38 cases have been charged, with 31 guilty pleas having been entered, 2 convicted after trial (with each receiving a 10year prison sentence), and 5 awaiting trial. A number of facilitators who helped clients hide assets offshore have been indicted, resulting in 13 bankers, 2 advisors, and 2 attorneys being charged and awaiting trial; one advisor being convicted and awaiting sentencing; and one banker being convicted and sentenced. The banks implicated include not only UBS, but another international Swiss bank, a regional Swiss bank, and HSBC India. In addition, grand jury investigations have been opened into additional offshore banks across the world, and the Division obtained a court decision allowing the IRS to summon additional account information from HSBC Bank. The Division also ensures that the public is aware of the offshore initiative. Indeed, the IRS credits the publicity surrounding this initiative with prompting a huge increase in the number of taxpayers who have "come in from the cold" and voluntarily disclosed to the IRS their previously hidden foreign accounts. Nearly 18,000 U.S. taxpayers made voluntary disclosures in the 18-month period concluding February, 2011 – in contrast to fewer than 100 in a typical year – and made \$2.2 billion in payments to the IRS. Another 12,000 U.S. taxpayers disclosed their accounts under the 2011 Offshore Voluntary Disclosure Initiative (which ended September 9, 2011) and have made \$500 million in payments to the IRS so far.



Data Definition: Cases favorably resolved include those cases that resulted in court judgments favorable to the government, as well as settlements. For antitrust-related merger cases, favorably resolved data includes: abandoned mergers, mergers "fixed," or mergers with consent decrees. Non-merger cases favorably resolved include instances where practices changed after the investigation and complaints filed with consent decrees. The data set includes non-appellate cases closed during the fiscal year.

Data Collection and Storage: Data are currently captured within each component's automated case management system and companion interface systems. Currently, cases worked on by more than one component are included in the totals from CRM, CRT, ENRD, and EOUSA. Also, the court's disposition date is used for reporting purposes for ATR, CIV, CRM, CRT, and ENRD; however, EOUSA and TAX use the date entered into their current case management system. Additionally, CIV counts at the party level; CRM, ENRD, and EOUSA count cases at the defendant level; CRT and TAX count Civil and Criminal cases. Lastly, ATR includes Criminal, Civil Merger, and Civil Non-Merger; ENRD includes affirmative, defensive, criminal, and condemnation cases in their totals.

Data Validation and Verification: Each component implements their individual methodology for verifying data; however, in general, case listings and reports are reviewed by attorney managers for data completeness and accuracy on a routine basis. Batch data analysis and ad hoc reviews are also conducted.

Data Limitations: Data quality suffers from the lack of a single DOJ case management system and a standardized methodology for capturing case related data. Due to the inherent variances in data collection and management, cases may refer to cases or individuals. In addition, due to reporting lags, case closures for any given year may be under or over-reported. Actual data prior to FY 2003 for the Criminal Division was inconsistent until technical and policy improvements were implemented that fiscal year. Lastly, EOUSA data does not include information for the month of September 2005 for the Eastern District of Louisiana due to Hurricane Katrina.

Reduce Drug Availability

Background/Program Objectives: The Department focuses its drug law enforcement efforts on reducing the availability of drugs by disrupting and dismantling the largest drug trafficking organizations and related money laundering networks operating internationally and domestically, including those on the Attorney General's Consolidated Priority Organization Target (CPOT) List. The first CPOT List was issued in September 2002 and is reviewed and updated bi-annually. The List identifies the most significant international drug trafficking and money laundering organizations and those primarily responsible for the nation's drug supply. The Attorney General has designated the Organized Crime Drug Enforcement Task Force (OCDETF) Program as the centerpiece of DOJ's drug supply reduction strategy. The Program coordinates multi-agency and multi-jurisdictional investigations targeting the most serious drug trafficking threats. The OCDETF Program is responsible for coordinating the annual formulation of the CPOT list. The OCDETF Program functions through the efforts of the United States Attorneys; elements of the Department's Criminal Division; the investigative, intelligence, and support staffs of the Drug Enforcement Administration; the Federal Bureau of Investigation; the Bureau of Alcohol, Tobacco, Firearms and Explosives; the U.S. Marshals Service; U.S. Immigration and Customs Enforcement; the U.S. Coast Guard; and the Internal Revenue Service. The OCDETF agencies also partner with numerous state and local law enforcement agencies.

The goal of each OCDETF investigation is to determine connections among related investigations nationwide in order to identify and dismantle the entire structure of the drug trafficking organizations, from international supply and national transportation cells, to regional and local distribution networks. A major emphasis of the Department's drug strategy is to disrupt the traffickers' financial dealings and to dismantle the financial infrastructure that supports these organizations. The OCDETF Program has the greatest impact upon the flow of drugs through this country when it successfully incapacitates the entire drug network by targeting and prosecuting its leadership and seizing the profits that fund continued operations.

Performance Measure: CPOT-Linked Drug Trafficking Organizations Disrupted and Dismantled

FY 2010 Revised Actual:

Disrupted: 367 (Previous Actual: 365)

FY 2011 Target:
Dismantled: 157
Disrupted: 318
FY 2011 Actual:
Dismantled: 195
Disrupted: 408

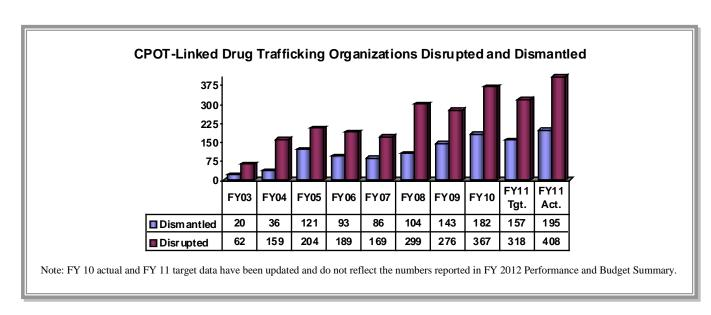
Discussion of FY 2011 Results: The Department achieved unprecedented results during FY 2011 in dismantling and disrupting CPOT-linked drug trafficking organizations. The Department dismantled 195 CPOT-linked organizations in FY 2011, exceeding its target by 24 percent. This is a 7 percent increase over the 182 dismantled in FY 2010. The Department disrupted 408 CPOT-linked organizations in FY 2011, exceeding its target by 28 percent. This is an 11 percent increase over the 367 reported in FY 2010 and a 48 percent increase over the 276 reported in FY 2009.

During FY 2011, in addition to making important gains against CPOT-linked organizations, the Department continued to achieve significant successes against the CPOTs themselves. Over the course of the last year, six CPOT targets were dismantled and six CPOT targets were disrupted. Through these dismantlements and disruptions, the Department made significant impacts against the Gulf Cartel and other significant cartels operating out of South America. Five of the six dismantled CPOT targets were arrested and extradited to the United States for prosecution. These six dismantled CPOTs had a significant impact on the illegal drug supply in the United States. It is estimated that their individual activities included: the capability of importing and

distributing 100,000 tablets of MDMA per month into the United States and distributing MDMA, cocaine, marijuana, hash, and methamphetamine around the world; distributing 40 kilograms of heroin to the New York area on a monthly basis; and moving cocaine valued in excess of \$4 billion into the United States since 2004.

In addition to arrests, the Department made other significant gains against the dismantled and disrupted CPOT targets including seizing nearly two million MDMA tablets from a dismantled CPOT target; securing the forfeiture of \$35 million from a dismantled CPOT and seizing 24 properties in excess of 12,000 acres; and seizing approximately \$245,000,000 in assets and financial instruments, over 90 labs, and 24 tons of cocaine from a disrupted CPOT target. Law enforcement activity targeting these CPOTs involved complex and coordinated intelligence driven investigations, with exceptional cooperation between U.S. law enforcement agencies and international partners.

The Department's FY 2011 unprecedented successes dismantling or disrupting 603 CPOT-linked drug trafficking organizations, a 10 percent increase over the 549 dismantled or disrupted in FY 2010, as well as the significant enforcement actions against CPOTs themselves have resulted in keeping multi-ton quantities of illegal drugs such as cocaine, heroin, marijuana and methamphetamine from ever entering the United States.



Data Definition: An organization is considered linked to a CPOT if credible evidence exists of a nexus between the primary investigative target and a CPOT target, verified associate, or component of the CPOT organization. Disrupted means impeding the normal and effective operation of the targeted organization, as indicated by changes in the organizational leadership and/or changes in methods of operation. Dismantled means destroying the organization's leadership, financial base, and supply network such that the organization is incapable of reconstituting itself.

Data Collection and Storage: For this measure, OCDETF reviews all of the cases worked by FBI and DEA. When there are cases that both agencies work, they are counted as one case in the consolidated numbers reported here in the OBD MD&A and the Department's Performance and Accountability Report. This procedure is in place to prevent double counting in Department-level reports.

Investigations may be linked to a CPOT organization at any time during the investigation. Once the link is verified, a specific code or other identifier is assigned to the investigation. Accordingly, data on this performance measure may lag behind actual identification of the link by the investigative agency. The investigation is tracked as "CPOT-linked" by the agency and within the OCDETF Management Information System.

Data Validation and Verification: The CPOT List is updated semi-annually. Each OCDETF agency has an opportunity to nominate targets for addition to/deletion from the List. Nominations are considered by the CPOT Working Group (made up of mid-level managers from the participating agencies). Based upon the Working Group's recommendations, the OCDETF Operations Chiefs decide which organizations will be added to/deleted from the CPOT List.

Once a CPOT is added to the List, OCDETF investigations can be linked to that organization. The links are reviewed and confirmed by OCDETF field managers using the OCDETF Fusion Center, agency databases, and intelligence information. Field recommendations are reviewed by the OCDETF Executive Office. In instances where a link is not fully substantiated, the sponsoring agency is given the opportunity to follow-up. Ultimately, the OCDETF Executive Office "un-links" any investigation for which sufficient justification has not been provided. When evaluating disruptions/dismantlements of CPOT-linked organizations, OCDETF verifies reported information with the investigating agency's headquarters.

Data Limitations: Investigations of CPOT-level organizations are complex and time-consuming, and the impact of disrupting/dismantling such a network may not be apparent immediately. In fact, data may lag behind enforcement activity. For example, a CPOT-linked organization may be disrupted in one FY and subsequently dismantled in a later year when law enforcement permanently destroys the organization's ability to operate.

Provide Oversight to the Bankruptcy Process

Background/Program Objectives: The United States Trustee Program (USTP) is a component of the Department of Justice that seeks to promote the efficiency and protect the integrity of the Federal bankruptcy system. To further the public interest in the just, speedy and economical resolution of cases filed under the Bankruptcy Code, the Program monitors the conduct of bankruptcy parties and private estate trustees, oversees related administrative functions, and acts to ensure compliance with applicable laws and procedures. It also identifies and helps investigate bankruptcy fraud and abuse in coordination with United States Attorneys, the Federal Bureau of Investigation, and other law enforcement agencies. The USTP appoints Trustees who serve as fiduciaries for bankruptcy estates and administer cases filed under Chapter 7 and Chapter 13. The U.S. Trustee regulates and monitors the activities of these private trustees and ensures their compliance with fiduciary standards. To promote the effectiveness of the bankruptcy system and maximize the return to creditors, the Department targets and reports the percent of assets/funds returned to creditors.

Performance Measure: DISCONTINUED MEASURE: Percent of Assets/Funds Returned to Creditors for Chapter 7 and Chapter 13

FY 2010 Target: Chapter 7: 58%

Chapter 13: 84%

FY 2010 Actual: Chapter 7: 57%

Chapter 13: 82%

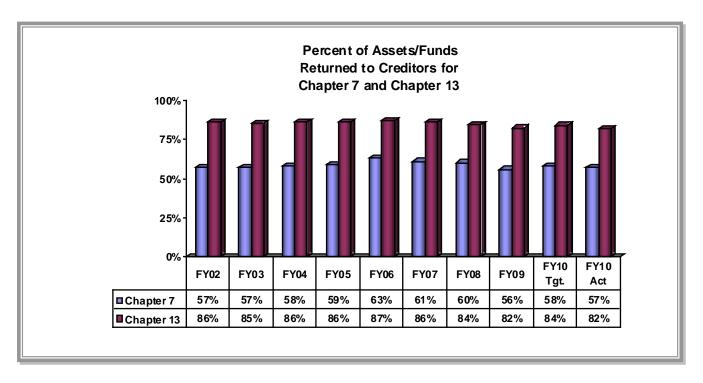
Discussion of FY 2010 Results: The USTP's goal is to return to creditors the maximum amount possible, recognizing that certain legitimate expenses must be paid, and that returning 100 percent of assets will never be possible. Funds not disbursed to creditors may include private trustee compensation, professional fees, and costs associated with administering the bankruptcy case. These costs directly impact on the amount of assets that are available to be returned.

For Chapter 7 assets returned to creditors, the percentage was slightly below the target level. The USTP attributes this to abnormally high administrative costs in 2010 due primarily to one highly influential case

(with highly-valued assets) where the percentage allocated to administrative costs was unusually high. Without this case, the USTP would have exceeded the performance measure target for FY 2010.

The USTP also did not meet its FY 2010 target for Chapter 13 assets returned to creditors. A recent analysis of the disbursements indicated that the lower percentage of assets returned is due to a decrease in assets available for disbursement and an increase in fees paid to debtor attorneys. This reduced the amount that otherwise could be distributed to creditors. The increased attorney fees account for the majority of the decrease in the proportion available for distribution to creditors.

The USTP periodically conducts an extensive review of its performance measures with special emphasis on achieving comprehensive programmatic results as they relate to resource expenditures and needs. Several new measures were developed that better reflect the mission, outcomes and impacts of the USTP. They will be reported in the out years. As a result, the performance measure above has been discontinued.



Data Definition: Chapter 7 bankruptcy proceedings are those where assets that are not exempt from creditors are collected and liquidated (reduced to money). Chapter 7 percentages are calculated by dividing the disbursements to secured creditors, priority creditors, and unsecured creditors by the total disbursements for the fiscal year. In Chapter 13 cases, debtors repay all or a portion of their debts over a three to five year period. Chapter 13 percentages are based on the Chapter 13 audited annual reports by dividing the disbursements to creditors by the total Chapter 13 disbursements.

Data Collection and Storage: The data are collected on an annual or semi-annual basis. For Chapter 7 cases, the USTP receives trustee distributions reports as part of the Final Account on each Chapter 7 case closed during the year. The Chapter 7 data are aggregated on a nationwide basis and reported twice a year in January and July. Chapter 13 data are gathered from the standing Chapter 13 trustees' annual reports on a fiscal year basis.

Data Validation and Verification: Data on these annual reports are self-reported by the trustees. However, each trustee must sign the reports certifying their accuracy. In Chapter 7 cases, independent auditors periodically review the annual reports, in addition to the USTP's on-site field examinations. Additionally,

USTP Field Office staff review the trustee distribution reports. The Field Office and Executive Office staff performs spot checks on the audited reports to ensure that the coding for the distributions is accurate. They also verify whether there have been any duplicate payments. Finally, the USTP conducts biannual performance reviews for all Chapter 7 trustees. In Chapter 13 cases, independent auditors must audit each report. This indirectly provides an incentive for trustees to accurately report data. In addition, the Executive Office staff reviews the combined distribution spreadsheet to ensure that the amounts stated coincide with what is reported in the audit reports.

Data Limitations: Out-year performance cannot be accurately projected, as the USTP has no reliable method of calculating the disbursements of future bankruptcy cases. Additionally, data are not available until January (Chapter 7) and April (Chapter 13) following the close of the fiscal year because of the need to audit data submitted by private trustees prior to reporting.

Improve Criminal Justice System Capabilities

Background/Program Objectives: The principle mission of the Office on Violence Against Women (OVW) is to provide federal leadership in developing the nation's capacity to reduce violence against women through the implementation of the Violence Against Women Act (VAWA). OVW administers financial and technical assistance to communities around the country that are creating and enhancing programs, policies, and practices aimed at ending sexual assault, domestic violence, dating violence, and stalking.

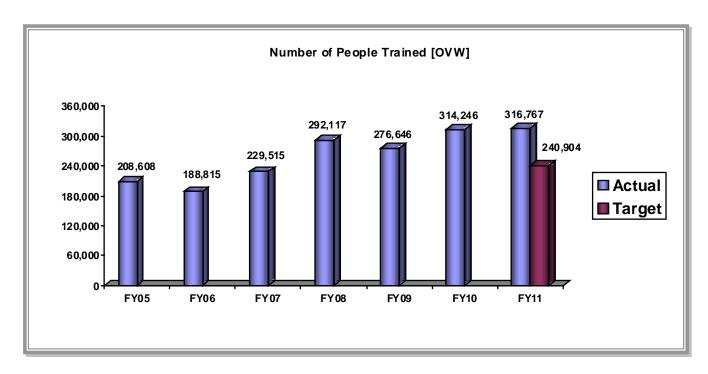
The VAWA was designed to improve criminal justice responses to sexual assault, domestic violence, dating violence, and stalking and to increase the availability of services for victims of these crimes. The VAWA requires a coordinated community response to violence against women encouraging jurisdictions to bring together a diverse group of individuals and organizations to share information and to use their distinct roles to improve community responses to these crimes. The group often includes: victim advocates, police officers, prosecutors, judges, probation and corrections officials, health care professionals, leaders within faith communities, survivors of violence against women, and others. The federal law takes a comprehensive approach to fighting violence against women – combining new penalties to prosecute offenders with programs to aid victims of such violence.

Performance Measure: Number of people trained (to improve responses to crimes of sexual assault, domestic violence, dating violence, and/or stalking)

FY 2011 Target: 240,904

FY 2011 Actual Performance: 316,767

Discussion of FY 2011 Results: OVW exceeded its target for the number of people trained to improve responses to crimes of sexual assault, domestic violence, dating violence, and/or stalking.



Data Definition: Training is defined as providing information on sexual assault, dating violence, domestic violence, and stalking that enables a person to improve their response to victims/survivors as it relates to their role in the system. Training is not an educational presentation or prevention education. <u>Education</u> means providing general information that will increase public awareness of sexual assault, dating violence, domestic violence, and stalking. Some examples of education include: presentations to community groups, men's groups, parents/guardians, victims/survivors etc. Students, community members, and victims are not reported as people trained, since they are not professionals responding to victims. All OVW grantees and subgrantees who provide training must report to OVW the number of OVW funded staff members trained or any trainings supported by OVW funding. OVW-funded staff attending training events are not counted in this number.

Data Collection and Storage: Data are collected through semi-annual and annual subgrantee progress reports and on-site monitoring. Data are stored in OVW office files and in computer files. The training population includes law enforcement officers, victim advocates, attorneys, prosecutors, judges and court personnel, corrections officers, and other multi-disciplinary professionals.

Data Validation and Verification: The OVW validates and verifies performance measures through a review of progress reports submitted by grantees, telephone contacts, and on-site monitoring of grantee performance by grant managers.

Data Limitations: Data are collected through grantee and sub-grantee progress reports which cause data to lag one year. The time lag is due to the number of steps involved in the data collection and data cleaning and analyzing process. First, grantees submit their progress report data (semi-annually for all discretionary grant programs or annually for the Stop Violence Against Women Formula Grant and the Sexual Assault Services Program after each reporting period [due 30 days after the reporting period for discretionary programs and 90 days after the reporting period for the STOP Formula grant program and the Sexual Assault Services Program]). In most six-month periods, OVW will receive over 1,000 progress reports. Reports are reviewed by OVW Program Specialists for completeness, accuracy, and whether the grantee is meeting the goals and objectives of the grant project. If questions arise regarding the report, the grantee is contacted for clarification or additional information. This step takes 60 days. After OVW approval of all the reports, the Office of Justice Program prepares and transfers the bulk data to the University of Maine, Muskie School. (In 2001, OVW entered into a cooperative agreement with the Muskie School of Public Service's Catherine E. Cutler Institute for Child and Family Policy [the Muskie School] to develop and implement state-of-the-art reporting

tools to capture the effectiveness of VAWA grant funding. The Muskie School handles the data collection, data cleaning, and data analysis of all grantee and subgrantee reports). The Muskie School then takes a few months to clean and analyze this raw data for each grant program.

Support Community Policing Initiatives

Background/Program Objectives: The Office of Community Oriented Policing Services (COPS) was established in 1994 to assist law enforcement agencies in enhancing public safety through the implementation of community policing strategies. The resources offered by the COPS Office to State, local, and tribal law enforcement agencies strengthen partnerships for safer communities and increase the capacity of agencies to prevent, solve, and control crime through the implementation of community policing strategies. COPS Office community policing resources and initiatives can be grouped into two primary lines of business: Advancing Community Policing through Grant Resources; and Advancing Community Policing through Knowledge Resources.

The Advancing Community Policing through Grant Resources line of business provides law enforcement agencies with grant resources focused on increasing the capacity of those agencies to implement community policing strategies. These strategies are focused on the three primary elements of community policing:

1) developing community/law enforcement partnerships; 2) developing problem-solving and innovative approaches to crime issues; and 3) implementing organizational change to build and strengthen community policing infrastructure. COPS grant funding has provided State, local, and tribal law enforcement agencies with grants for equipment, technology, officers, and training. Since 1994, COPS grant programs have provided funding to over 13,000 of the nation's 18,000 law enforcement agencies.

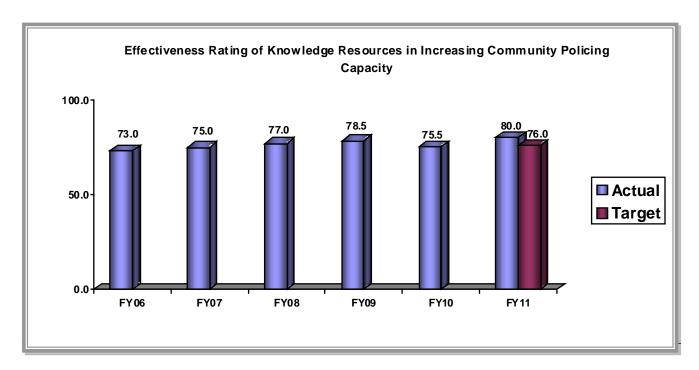
Similarly, the Advancing Community Policing through Knowledge Resources line of business provides law enforcement agencies as well as other customers (i.e., community groups, non-profit organizations, academics, etc.) with knowledge resources focused on increasing the capacity of law enforcement agencies to implement community policing strategies within the three primary elements of community policing. The knowledge resources that are developed and distributed by the COPS Office include training, technical assistance, publications, webcasts, podcasts, conferences and roundtables, best practices that are disseminated through websites, and various printed and published materials. These knowledge resources assist in preparing officers and their departments to meet challenges by using community policing strategies, as well as promoting collaboration between law enforcement and communities to solve problems and build relationships locally.

Performance Measure: Effectiveness rating of COPS knowledge resources in increasing community policing capacity

FY 2011 Target: 76

FY 2011 Actual Performance: 80

Discussion of FY 2011 Results: The COPS Office redesigned products to include a variety of formats to meet customers' needs. Respondents of the FY 2011 Annual Outcome Survey commented that they felt much more positively about publication resources improving their technological capabilities to prevent, respond and analyze crime and to institute organizational changes. The COPS Office also held a national conference for the first time in six years and several hundred resources were distributed to our customers and stakeholders.



Data Definition: Content-based knowledge resources include publication products (e.g., Problem Oriented Policing guides for police, toolkits, white papers, program evaluations, etc.). Event-based knowledge resources include training (classroom and web-based), technical assistance, community policing conferences, roundtables, etc. A knowledge resource recipient is any customer that receives a content-based knowledge resource product from the COPS Office or attends a knowledge resource event.

Data Collection and Storage: The COPS Office, through the Federal Consulting Group, has asked the CFI Group, a third party independent research firm, to conduct a survey to determine how COPS knowledge resources have increased the capacity of customers to implement community policing strategies. The effectiveness rating is on a scale of 0 to 100 points with 100 being the highest rating. Law enforcement personnel who received training and technical assistance from COPS sponsored training providers within 4 to 6 months before the survey is conducted and law enforcement personnel who ordered COPS knowledge products/publications in the 6 months prior to the survey are included in the survey sample. The data is collected online and stored electronically.

Data Validation and Verification: The data collected is validated electronically as well as by the personnel from the independent research firm. The research firm completes a comprehensive statistical analysis of the survey data and sample sizes to ensure that the data provided to the COPS Office is both accurate and reliable.

Data Limitations: The data is collected annually in July and the final survey results are provided to the COPS Office by the end of August. The potential data limitation would be a low response rate to the survey. Thus far, the COPS Office has received a high response rate to the survey.

STRATEGIC GOAL 3: Ensure the Fair and Efficient Administration of Justice 30% of OBDs Net Costs support this Goal.

STRATEGIC OBJECTIVE 3.3: Provide for the safe, secure, and humane confinement of detained persons awaiting trial and/or sentencing and those in the custody of the Federal Prison System. **STRATEGIC OBJECTIVE 3.5:** Adjudicate all immigration cases promptly and impartially in accordance with due process.

Provide for the Safe, Secure, and Humane Confinement of Detainees

Background/Program Objectives: The mandate of the Office of the Federal Detention Trustee (OFDT) is to manage resource allocations, exercise financial supervision of detention operations, and set government-wide detention policy. OFDT has overall management and responsibility for federal detention services relating to the detention of federal prisoners in the custodial jurisdiction of the U.S. Marshals Service (USMS).

Costs begin at the time a prisoner is brought into USMS custody and extend through termination of the criminal proceeding and/or commitment to the Bureau of Prisons (BOP). Detention bed space for federal detainees is acquired as effectively and efficiently as possible through: (1) federal detention facilities, where the government pays for construction and operation of the facility through the BOP; (2) Intergovernmental Agreements (IGA) with state and local jurisdictions who have excess prison/jail bed capacity and where a daily rate is paid for the use of the bed; and, (3) private jail facilities where a daily rate is paid.

In recent years, DOJ has not been able to rely as much on IGAs and federal facilities to meet the surge in the detention population as state and local governments are increasingly using their facilities for their own detention requirements. With space unavailable in areas where more federal bed-space is needed, DOJ has increasingly turned to the private sector.

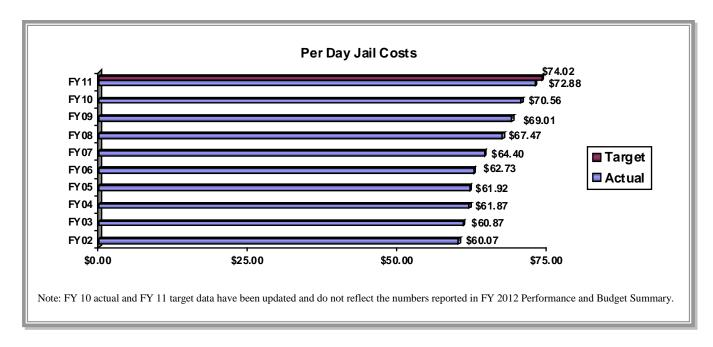
Ensuring safe, secure, and humane confinement for federal detainees is critically important. To address the variance between federal; state and local government; and privately owned and managed facilities, the federal Performance-Based Detention Standards were developed. To ensure compliance, federal contract vehicles are written or modified to reflect federal Performance-Based Detention Standards with private contractor performance compensation based on their ability to demonstrate compliance. The comprehensive Quality Assurance Review Program provides various methodologies for assessing a facility's operations to ensure that the safe, secure, and humane confinement criteria are met, as well as addressing Congress' concerns for public safety as it relates to violent prisoners (e.g., Interstate Transportation of Dangerous Criminals Act, also known as Jenna's Act).

Performance Measure: Per Day Jail Costs

FY 2010 Revised Actual: \$70.56 (Previous Actual: \$70.59)

FY 2011 Target: \$74.02 FY 2011 Actual: \$72.88

Discussion of FY 2011 Results: The actual per day jail cost for FY 2011 was below the target because of 1) a moratorium on per diem rate increases awarded to state and local facilities providing detention space to the USMS, and 2) economies of scale realized through greater than anticipated usage of private detention facilities that provide reduced housing costs for greater facility utilization. The per diem rate moratorium resulted in cost avoidances during FY 2011.



Data Definition: Per Day Jail Cost is actual price paid (over a 12-month period) by the USMS to house federal prisoners in non-federal detention facilities. Average price paid is weighted by actual day usage at individual detention facilities.

Data Collection and Storage: Data describing the actual price charged by state, local, and private detention facility operators is maintained by the USMS in their Prisoner Tracking System (PTS) and it is updated on an asneeded, case-by-case basis when rate changes are implemented. Rate information for specific facilities is maintained by USMS headquarters staff. For those private facilities where OFDT has a direct contract for bed space, the effective per diem is calculated using information obtained from OFDT's Procurement Division. In conjunction with daily reports to OFDT of prisoners housed, OFDT compiles reports describing the price paid for non-federal detention space on a weekly and monthly basis. Data are reported on both district and national levels.

Data Validation and Verification: Data reported to OFDT are validated and verified against monthly reports describing district-level jail utilization and housing costs prepared by the USMS. For direct contracts, contract terms are verified by OFDT Procurement staff.

Data Limitations: The limitation is ensuring that USMS district level input into PTS occurs in a timely and correct manner.

Adjudicate Immigration Cases Promptly and Impartially

Background/Program Objectives: The Executive Office for Immigration Review (EOIR) has jurisdiction over various immigration matters relating to the Department of Homeland Security (DHS), aliens, and other parties. EOIR is comprised of three adjudicating components: the Board of Immigration Appeals (BIA), the Immigration Courts, and the Office of the Chief Administrative Hearing Officer. EOIR's mission is to render timely, fair, and well-considered decisions in the cases brought before it. EOIR's ability to achieve its mission is critical to the guarantee of justice and due process in immigration proceedings, and public confidence in the timeliness and quality of EOIR adjudications. Included in this context are the timely grants of relief from removal in meritorious cases and the expeditious issuance of orders of removal for criminal and other inadmissible aliens where no relief is available. To assure mission focus, EOIR has identified adjudication priorities and set specific time frames for most of its proceedings. These priorities include cases involving criminal and other detained aliens, and adjudicative time frames for all detained appeals filed with the BIA. The targets are related to percentages of cases actually completed.

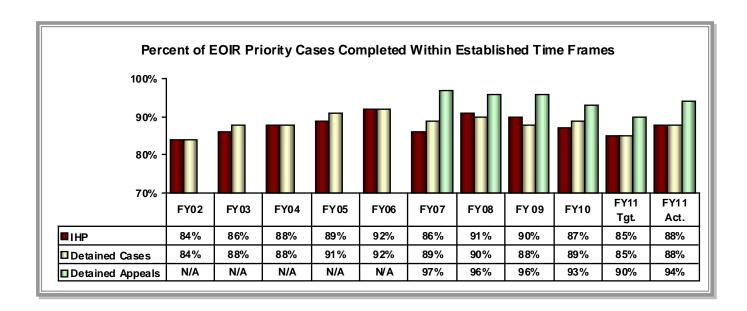
Performance Measure: Percent of EOIR Priority Cases Completed Within Established Time Frames

FY 2011 Target: 85% for Institutional Hearing Program (IHP) and detained immigration court cases and 90% for detained appeals

FY 2011 Actual

Immigration Court Institutional Hearing Program Cases Completed Prior to Release from Incarceration: 88% Immigration Court Detained Cases Completed Within 60 Days: 88% BIA Detained Appeals Completed Within 150 Days: 94%

Discussion of FY 2011 Results: Through careful management of EOIR's resources, the agency exceeded all three of its goals for FY 2011. As part of the Department's priority goal initiative, EOIR has placed its focus on continuing to meet its large detained caseload. EOIR also used video teleconferencing when appropriate to handle the detained immigration court docket, including Institutional Hearing Program cases. The BIA also continued to manage its resources carefully to ensure that it exceeded its goal of completing 90 percent of detained appeals within 150 days. EOIR will continue to look at innovative ways to manage its detained docket, including close coordination with DHS.



Data Definition: The EOIR has defined its priority caseload as two types of immigration court cases (IHP and detained cases) and one type of Board of Immigration Appeals case (detained appeals). The IHP is a collaborative effort between EOIR, DHS and various federal, state, and local corrections agencies. The program permits immigration judges to hold removal hearings inside correctional institutions prior to the alien completing his or her criminal sentence. Detained aliens are those in the custody of DHS or other entities.

Data Collection and Storage: Data are collected from the Case Access System for EOIR (CASE), a nationwide case-tracking system at the trial and appellate levels.

Data Validation and Verification: All data entered by courts nationwide are instantaneously transmitted and stored at EOIR headquarters, which allows for timely and complete data. Data are verified by on-line edits of data fields. Headquarters and field office staff have manuals that list the routine daily, weekly, and monthly reports that verify data. Data validation is also performed on a routine basis through data comparisons between EOIR and DHS databases.

Data Limitations: None known at this time.

ANALYSIS OF SYSTEMS, CONTROLS, AND LEGAL COMPLIANCE

Internal Control Program

The OBDs management continues to support and commit resources to Departmental component internal review programs. The objective of the OBDs internal control program is to provide reasonable assurance that operations are effective, efficient, and comply with applicable laws and regulations; financial reporting is reliable; and assets are safeguarded against waste, loss, and unauthorized use. OBDs management identifies issues of concern through a strong network of oversight councils and internal review teams. These include the Justice Management Division's (JMD) Internal Review and Evaluation Office and Quality Control and Compliance Group and the Executive Office of United States Attorneys' Evaluation and Review Staff. OBDs management also considers reports issued by the Office of the Inspector General (OIG) in its evaluation of internal control.

The OBDs internal control has significantly improved through the corrective actions implemented by management. The OBDs commitment to accountability, transparency, and compliance with applicable laws and regulations is evidenced by efforts to establish reasonable controls, make sound determinations on corrective actions, and verify and validate the results. For example, on a quarterly basis, OBDs components review and certify their obligations to the JMD Finance Staff and report on their financial operations, systems, and controls. This commitment is further evidenced by the many control improvements and significant actions taken by Departmental leadership in response to OMB initiatives and OIG recommendations.

MANAGEMENT ASSURANCES

Federal Managers' Financial Integrity Act of 1982

The Federal Managers' Financial Integrity Act of 1982 (Integrity Act or FMFIA) provides the statutory basis for management's responsibility for and assessment of internal accounting and administrative controls. Such controls include program, operational, and administrative areas, as well as accounting and financial management. The Integrity Act requires federal agencies to establish controls that reasonably ensure obligations and costs are in compliance with applicable law; funds, property, and other assets are safeguarded against waste, loss, unauthorized use, or misappropriation; and revenues and expenditures are properly recorded and accounted for to maintain accountability over the assets. The Integrity Act also requires agencies to annually assess and report on the internal controls that protect the integrity of federal programs (FMFIA § 2) and whether financial management systems conform to related requirements (FMFIA § 4).

Guidance for implementing the Integrity Act is provided through OMB Circular A-123. In addition to requiring agencies to provide an assurance statement on the effectiveness of programmatic internal controls and conformance with financial systems requirements, the Circular requires agencies to provide an assurance statement on the effectiveness of internal control over financial reporting. To provide these assurances to the President, the Attorney General depends on information from component heads regarding their component's internal controls.

FMFIA Assurance Statement

OBDs management is responsible for establishing and maintaining effective internal controls and financial management systems that meet the objectives of the FMFIA. In accordance with OMB Circular A-123, OBDs management conducted its annual assessment of the effectiveness of internal controls to support effective and efficient programmatic operations, reliable financial reporting, and compliance with applicable laws and regulations (FMFIA § 2). OBDs management also assessed whether its financial management systems conform to financial systems requirements (FMFIA § 4). Based on the results of the assessments,

OBDs management can provide reasonable assurance that its internal controls and financial management systems meet the objectives of the FMFIA. Internal controls were operating effectively as of September 30, 2011, and the assessments found no material weaknesses in the design or operation of the controls or any systems non-conformances requiring reporting.

In accordance with Appendix A of OMB Circular A-123, OBDs management conducted its assessment of the effectiveness of internal control over financial reporting, which included the safeguarding of assets and compliance with applicable laws and regulations. Based on the results of this assessment, OBD management can provide reasonable assurance that the OBDs internal control over financial reporting was operating effectively as of June 30, 2011, and no material weaknesses were found in the design or operation of the controls.

Financial Systems and Controls

The Financial Management Information System (FMIS2) is the official automated financial system for the OBDs. The system, which is a certified and accredited financial management system, supports the full range of financial management requirements, including the general ledger function, budget execution, travel, credit card purchases, and third-party and Treasury payments. The FMIS2 supports centralized and decentralized vendor and travel processing and conforms to federal core financial system requirements. The FMIS2 includes security access control tables and table monitoring reports, an automated FMIS2 user identification recertification process, and electronic funds transfer banking monitoring reports.

Legal Compliance

Federal Financial Management Improvement Act of 1996

The Federal Financial Management Improvement Act of 1996 (FFMIA) was designed to advance federal financial management by ensuring that federal financial management systems provide accurate, reliable, and timely financial management information to the government's managers. Compliance with the FFMIA provides the basis for the continuing use of reliable financial management information by program managers, as well as by the President, Congress, and public. The FFMIA requires agencies to have financial management systems that substantially comply with federal financial management system requirements, applicable federal accounting standards, and the application of the U.S. Government Standard General Ledger at the transaction level. Guidance for implementing the FFMIA is provided through OMB Circular A-127.

FFMIA Compliance Determination

During FY 2011, OBDs management assessed its financial management systems for compliance with the FFMIA and determined that, when taken as a whole, they substantially comply with the FFMIA. This determination is based on the results of FISMA reviews and testing performed for OMB Circular A-123, Appendix A. Consideration was also given to issues identified during the financial statement audit.

POSSIBLE FUTURE EFFECTS OF EXISTING EVENTS AND CONDITIONS

The Department's leadership is committed to ensuring its programs and activities will continue to be targeted to meeting the dynamic demands of the changing legal, economic, and technological environments of the future.

James Zadroga 9/11 Health and Compensation Act of 2010

• Potential increase in DOJ workload resulting from the James Zadroga 9/11 Health and Compensation Act of 2010. The Act provides compensation to any individual (or personal representative of a deceased individual) who suffered physical harm as a result of the terrorist-related aircraft crashes of September 11, 2001, or the debris removal efforts that took place in the immediate aftermath. The Department could see a high volume of claims in the near future, FY 2012-2013.

Immigration Enforcement

As the Department of Homeland Security hires additional border patrol agents, the numbers of illegal
immigrants and criminal smugglers detained for attempting to cross the border will undoubtedly increase.
Increased apprehension will in turn require increased Department resources to account for the additional
detainees. EOIR in particular would require additional immigration judges to keep pace with the increased
caseload, area U.S. Attorneys' offices could also see increased prosecution caseloads, and the Civil
Division could see an increase in appeals of removal decisions.

Technology

• Advances in high-speed telecommunications, computers, and other technologies are creating new opportunities for criminals, new classes of crimes, and new challenges for law enforcement.

Economy

- Possible increases in consumer debt may affect bankruptcy filings.
- The Department may experience an increased role in the federal financial recovery effort through criminal and civil litigation.
- The interconnected nature of the world's economy is increasing opportunities for criminal activity, including money laundering, white-collar crime, and alien smuggling.

Government

• Changes in the fiscal posture or policies of State and local governments could have dramatic effects on the capacity of State and local governments to remain effective law enforcement partners.

Globalization

Issues of criminal and civil justice increasingly transcend national boundaries, require the cooperation of
foreign governments, and involve treaty obligations, multinational environment and trade agreements, and
other foreign policy concerns.

Social-Demographic

• The numbers of adolescents and young adults, now the most crime-prone segment of the population, are expected to grow rapidly over the next several years.

The Unpredictable

- Changes in federal laws may affect responsibilities and workload.
- Much of the litigation caseload is defensive. The OBDs have little control over the number, size, and complexity of the civil lawsuits they must defend.
- Response to unanticipated natural disasters and their aftermath may require the Department to divert resources in an effort to deter, investigate, and prosecute disaster-related federal crimes such as charity fraud, insurance fraud, and other crimes.

OTHER MANAGEMENT INFORMATION, INITIATIVES, AND ISSUES

The American Recovery and Reinvestment Act of 2009

• OBDs received approximately \$1.2 billion in funding under the American Recovery and Reinvestment Act of 2009. OBDs are fully committed to ensuring that the funds received are expended responsibly and in a transparent manner to further job creation, economic recovery, and other purposes of the Act. Below is a chart showing appropriations, obligations, and outlays by component as of September 30, 2011:

Component	Appropriation Amount	Obligations	Outlays		
OVW	\$ 225,563,910	\$ 223,066,803	\$ 162,043,383		
COPS	\$ 1,002,506,265	\$ 996,366,615	\$ 422,187,872		
OIG	\$ 2,000,000	\$ 900,000	\$ 900,000		
OBDs Total	\$ 1,230,070,175	\$ 220,333,418	\$ 585,131,255		

IMPROPER PAYMENTS ELIMINATION AND RECOVERY ACT (IPERA) REPORTING

In accordance with OMB Circular A-123, Appendix C, Requirements for Effective Measurement and Remediation of Improper Payments, and the Departmental guidance for implementing the Improper Payments Elimination and Recovery Act (IPERA), the Department implemented a top-down approach to assess the risk of significant improper payments across all five of the Department's mission-aligned programs, and to identify and recapture improper payments through a payment recapture audit program. The approach promotes consistency across the Department and enhances internal control related to preventing, detecting, and recovering improper payments. Because of the OMB requirement to assess risk and report payment recapture audit activities by agency programs, the results of the Department's risk assessment and recapture activities are reported at the Department-level only.

In accordance with the Departmental approach for implementing IPERA, the OBDs assessed its activities for susceptibility to significant improper payments. The OBDs also conducted its payment recapture audit program in accordance with the Departmental approach. The OBDs provided the results of both the risk assessment and payment recapture audit activities to the Department for the Department-level reporting in the FY 2011 Performance and Accountability Report.

LIMITATIONS OF THE FINANCIAL STATEMENTS

- The financial statements have been prepared to report the financial position and results of operations of OBDs components, pursuant to the requirements of 31 U.S.C. 3515(b).
- While the financial statements have been prepared from the books and records of the OBDs in accordance
 with the U.S. generally accepted accounting principles for federal entities and the formats prescribed by
 OMB, the financial statements are in addition to the financial reports used to monitor and control
 budgetary resources which are prepared from the same books and records.
- The financial statements should be read with the realization that they are for a component of the U.S. Government, a sovereign entity.

This page intentionally left blank.

Independent Auditors' Reports

This page intentionally left blank.



KPMG LLP 2001 M Street, NW Washington, DC 20036-3389

Independent Auditors' Report on Financial Statements

Acting Inspector General U.S. Department of Justice

Chief Financial Officer Offices, Boards and Divisions U.S. Department of Justice

We have audited the accompanying consolidated balance sheets of the U.S. Department of Justice Offices, Boards and Divisions (OBDs) as of September 30, 2011 and 2010, and the related consolidated statements of net cost and changes in net position, and the combined statements of budgetary resources and custodial activity (hereinafter referred to as "consolidated financial statements") for the years then ended. These consolidated financial statements are the responsibility of the OBDs' management. Our responsibility is to express an opinion on these consolidated financial statements based on our audits.

We conducted our audits in accordance with auditing standards generally accepted in the United States of America; the standards applicable to financial audits contained in *Government Auditing Standards*, issued by the Comptroller General of the United States; and Office of Management and Budget (OMB) Bulletin No. 07-04, *Audit Requirements for Federal Financial Statements*, as amended. Those standards and OMB Bulletin No. 07-04 require that we plan and perform the audits to obtain reasonable assurance about whether the consolidated financial statements are free of material misstatement. An audit includes consideration of internal control over financial reporting as a basis for designing audit procedures that are appropriate in the circumstances, but not for the purpose of expressing an opinion on the effectiveness of the OBDs' internal control over financial reporting. Accordingly, we express no such opinion. An audit also includes examining, on a test basis, evidence supporting the amounts and disclosures in the consolidated financial statements, assessing the accounting principles used and significant estimates made by management, as well as evaluating the overall consolidated financial statement presentation. We believe that our audits provide a reasonable basis for our opinion.

In our opinion, the consolidated financial statements referred to above present fairly, in all material respects, the financial position of the U.S. Department of Justice Offices, Boards and Divisions as of September 30, 2011 and 2010, and its net costs, changes in net position, budgetary resources, and custodial activity for the years then ended in conformity with U.S. generally accepted accounting principles.

As discussed in Note 22 to the consolidated financial statements, the OBDs changed its method of reporting of Department of Treasury General Fund Receipts in fiscal year 2011.

The information in the *Management's Discussion and Analysis* and *Required Supplementary Information* sections is not a required part of the consolidated financial statements, but is supplementary information required by U.S. generally accepted accounting principles. We have applied certain limited procedures, which consisted principally of inquiries of management regarding the methods of measurement and presentation of this information. However, we did not audit this information and, accordingly, we express no opinion on it.



Independent Auditors' Report on Financial Statements Page 2

In accordance with *Government Auditing Standards*, we have also issued our reports dated November 8, 2011, on our consideration of the OBDs' internal control over financial reporting and our tests of its compliance with certain provisions of laws, regulations, contracts, and grant agreements and other matters. The purpose of those reports is to describe the scope of our testing of internal control over financial reporting and compliance and the results of that testing, and not to provide an opinion on the internal control over financial reporting or on compliance. Those reports are an integral part of an audit performed in accordance with *Government Auditing Standards* and should be read in conjunction with this report in assessing the results of our audits.



November 8, 2011



KPMG LLP 2001 M Street, NW Washington, DC 20036-3389

Independent Auditors' Report on Internal Control over Financial Reporting

Acting Inspector General U.S. Department of Justice

Chief Financial Officer Offices, Boards and Divisions U.S. Department Justice

We have audited the consolidated balance sheets of the U.S. Department of Justice Offices, Boards and Divisions (OBDs) as of September 30, 2011 and 2010, and the related consolidated statements of net cost and changes in net position, and the combined statements of budgetary resources and custodial activity (hereinafter referred to as "consolidated financial statements") for the years then ended, and have issued our report thereon dated November 8, 2011.

We conducted our audits in accordance with auditing standards generally accepted in the United States of America; the standards applicable to financial audits contained in *Government Auditing Standards*, issued by the Comptroller General of the United States; and Office of Management and Budget (OMB) Bulletin No. 07-04, *Audit Requirements for Federal Financial Statements*, as amended. Those standards and OMB Bulletin No. 07-04 require that we plan and perform the audits to obtain reasonable assurance about whether the consolidated financial statements are free of material misstatement.

The management of the OBDs is responsible for establishing and maintaining effective internal control. In planning and performing our fiscal year 2011 audit, we considered the OBDs' internal control over financial reporting by obtaining an understanding of the OBDs' internal control, determining whether internal controls had been placed in operation, assessing control risk, and performing tests of controls as a basis for designing our auditing procedures for the purpose of expressing our opinion on the consolidated financial statements, but not for the purpose of expressing an opinion on the effectiveness of the OBDs' internal control over financial reporting. Accordingly, we do not express an opinion on the effectiveness of the OBDs' internal control over financial reporting. We did not test all internal controls relevant to operating objectives as broadly defined by the *Federal Managers' Financial Integrity Act of 1982*.

A deficiency in internal control exists when the design or operation of a control does not allow management or employees, in the normal course of performing their assigned functions, to prevent, or detect and correct misstatements on a timely basis. A material weakness is a deficiency, or a combination of deficiencies, in internal control such that there is a reasonable possibility that a material misstatement of the entity's financial statements will not be prevented, or detected and corrected on a timely basis.

Our consideration of internal control over financial reporting was for the limited purpose described in the third paragraph of this report and was not designed to identify all deficiencies in internal control over financial reporting that might be deficiencies, significant deficiencies, or material weaknesses. In our fiscal year 2011 audit, we did not identify any deficiencies in internal control over financial reporting that we consider to be material weaknesses, as defined above.



Independent Auditors' Report on Internal Control over Financial Reporting Page $2\,$

This report is intended solely for the information and use of the OBDs' management, the U.S. Department of Justice Office of the Inspector General, OMB, the U.S. Government Accountability Office, and the U.S. Congress and is not intended to be and should not be used by anyone other than these specified parties.

KPMG LLP

November 8, 2011



KPMG LLP 2001 M Street, NW Washington, DC 20036-3389

Independent Auditors' Report on Compliance and Other Matters

Acting Inspector General U.S. Department of Justice

Chief Financial Officer Offices, Boards and Divisions U.S. Department of Justice

We have audited the consolidated balance sheets of the U.S. Department of Justice Offices, Boards and Divisions (OBDs) as of September 30, 2011 and 2010, and the related consolidated statements of net cost and changes in net position, and the combined statements of budgetary resources and custodial activity (hereinafter referred to as "consolidated financial statements") for the years then ended, and have issued our report thereon dated November 8, 2011.

We conducted our audits in accordance with auditing standards generally accepted in the United States of America; the standards applicable to financial audits contained in *Government Auditing Standards*, issued by the Comptroller General of the United States; and Office of Management and Budget (OMB) Bulletin No. 07-04, *Audit Requirements for Federal Financial Statements*, as amended. Those standards and OMB Bulletin No. 07-04 require that we plan and perform the audit to obtain reasonable assurance about whether the consolidated financial statements are free of material misstatement.

The management of the OBDs is responsible for complying with laws, regulations, contracts, and grant agreements applicable to the OBDs. As part of obtaining reasonable assurance about whether the OBDs' fiscal year 2011 consolidated financial statements are free of material misstatement, we performed tests of the OBDs' compliance with certain provisions of laws, regulations, contracts, and grant agreements, noncompliance with which could have a direct and material effect on the determination of the consolidated financial statement amounts, and certain provisions of other laws and regulations specified in OMB Bulletin No. 07-04, including the provisions referred to in Section 803(a) of the *Federal Financial Management Improvement Act of 1996* (FFMIA). We limited our tests of compliance to the provisions described in the preceding sentence, and we did not test compliance with all laws, regulations, contracts, and grant agreements applicable to the OBDs. However, providing an opinion on compliance with those provisions was not an objective of our audit, and accordingly, we do not express such an opinion.

The results of our tests of compliance described in the preceding paragraph, exclusive of those referred to in FFMIA, disclosed no instances of noncompliance or other matters that are required to be reported herein under *Government Auditing Standards* or OMB Bulletin No. 07-04.

The results of our tests of FFMIA disclosed no instances in which the OBDs' financial management systems did not substantially comply with the (1) Federal financial management system requirements, (2) applicable Federal accounting standards, and (3) application of the United States Government Standard General Ledger at the transaction level.



Independent Auditors' Report on Compliance and Other Matters Page $2\,$

This report is intended solely for the information and use of the OBDs' management, the U.S. Department of Justice Office of the Inspector General, OMB, the U.S. Government Accountability Office, and the U.S. Congress and is not intended to be and should not be used by anyone other than these specified parties.



November 8, 2011

Principal Financial Statements and Related Notes

See Independent Auditors' Report on Financial Statements

U. S. Department of Justice Offices, Boards and Divisions Consolidated Balance Sheets As of September 30, 2011 and 2010

Dollars in Thousands		2011		2010
ASSETS (Note 2)				
Intragovernmental				
Fund Balance with U.S. Treasury (Note 3)	\$	5,223,163	\$	5,825,079
Investments, Net (Note 5)		302,328		270,271
Accounts Receivable, Net (Note 6)		350,778		291,193
Other Assets (Note 9)		95,294		134,244
Total Intragovernmental		5,971,563		6,520,787
Cash and Monetary Assets (Note 4)		46		46
Accounts Receivable, Net (Note 6)		59,086		19,769
Inventory and Related Property, Net (Note 7)		106		106
General Property, Plant and Equipment, Net (Note 8)		280,102		231,301
Advances and Prepayments		1,978		8,225
Total Assets	\$	6,312,881	\$	6,780,234
LIABILITIES (Note 10)				
Intragovernmental				
Accounts Payable	\$	317,501	\$	306,300
Accrued Federal Employees' Compensation Act Liabilities		9,780		9,265
Custodial Liabilities (Note 18)		599,810		329,588
Other Liabilities (Note 12)		83,592		569,083
Total Intragovernmental		1,010,683		1,214,236
Accounts Payable		307,561		363,569
Accrued Grant Liabilities		245,174		147,652
Actuarial Federal Employees' Compensation Act Liabilities		51,746		50,022
Accrued Payroll and Benefits		137,132		128,797
Accrued Annual and Compensatory Leave Liabilities		181,586		183,120
Contingent Liabilities (Note 13)		-		4,738
Radiation Exposure Compensation Act Liabilities (Note 19)		535,838		541,784
Other Liabilities (Note 12)		152,987		118,879
Total Liabilities	\$	2,622,707	\$	2,752,797
NET POSITION				
Unexpended Appropriations - Earmarked Funds (Note 14)	\$	21,727	\$	19,585
Unexpended Appropriations - All Other Funds	•	3,472,362	•	3,979,216
Cumulative Results of Operations - Earmarked Funds (Note 14)		252,629		171,475
Cumulative Results of Operations - All Other Funds		(56,544)		(142,839)
Total Net Position	\$	3,690,174	\$	4,027,437
Total Liabilities and Net Position	\$	6,312,881	\$	6,780,234

U. S. Department of Justice Offices, Boards and Divisions Consolidated Statements of Net Cost

For the Fiscal Years Ended September 30, 2011 and 2010

				Gross Costs			L	ess: E	Carned Reve	nues		N	let Cost of
			Intra-	With the			Intra-	V	Vith the			O	perations
	FY	go	vernmental	Public	Total	gov	ernmental		Public		Total		(Note 15)
Goal 1	2011	\$	112,985	\$ 265,340	\$ 378,325	\$	93,776	\$	22,433	\$	116,209	\$	262,116
	2010	\$	82,443	\$ 277,500	\$ 359,943	\$	90,793	\$	19,439	\$	110,232	\$	249,711
Goal 2	2011		1,868,383	3,990,335	5,858,718		575,651		426,958		1,002,609		4,856,109
	2010		1,799,980	3,963,457	5,763,437		563,603		404,621		968,224		4,795,213
Goal 3	2011		1,736,875	705,044	2,441,919		158,055		45,456		203,511		2,238,408
	2010		1,535,834	734,095	2,269,929		141,722		39,082		180,804		2,089,125
Total	2011	\$	3,718,243	\$ 4,960,719	\$ 8,678,962	\$	827,482	\$	494,847	\$	1,322,329	\$	7,356,633
	2010	\$	3,418,257	\$ 4,975,052	\$ 8,393,309	\$	796,118	\$	463,142	\$	1,259,260	\$	7,134,049

Goal 1 Prevent Terrorism and Promote the Nation's Security

Goal 2 Prevent Crime, Enforce Federal Laws, and Represent the Rights and Interests of the American People

Goal 3 Ensure the Fair and Efficient Administration of Justice

U. S. Department of Justice Offices, Boards and Divisions

Consolidated Statements of Changes in Net Position For the Fiscal Year Ended September 30, 2011

Dollars in Thousands				
		2011		
	rmarked Funds	All Other	Total	
Unexpended Appropriations	 runus	 Funds		Total
Beginning Balances	\$ 19,585	\$ 3,979,216	\$	3,998,801
Budgetary Financing Sources				
Appropriations Received	71,746	6,901,999		6,973,745
Appropriations Transferred-In/Out	-	(187,823)		(187,823)
Other Adjustments	(326)	(23,338)		(23,664)
Appropriations Used	(69,278)	(7,197,692)		(7,266,970)
Total Budgetary Financing Sources	 2,142	(506,854)		(504,712)
Unexpended Appropriations	\$ 21,727	\$ 3,472,362	\$	3,494,089
Cumulative Results of Operations				
Beginning Balances	\$ 171,475	\$ (142,839)	\$	28,636
Budgetary Financing Sources				
Other Adjustments	-	(26,000)		(26,000)
Appropriations Used	69,278	7,197,692		7,266,970
Nonexchange Revenues	1,070	-		1,070
Transfers-In/Out Without Reimbursement	-	113,735		113,735
Other Financing Sources				
Transfers-In/Out Without Reimbursement Imputed Financing from Costs Absorbed	-	(53,304)		(53,304)
by Others (Note 16)	1,365	220,246		221,611
Total Financing Sources	71,713	 7,452,369		7,524,082
Net Cost of Operations	 9,441	(7,366,074)		(7,356,633)
Net Change	81,154	86,295		167,449
Cumulative Results of Operations	\$ 252,629	\$ (56,544)	\$	196,085
Net Position	\$ 274,356	\$ 3,415,818	\$	3,690,174

U. S. Department of Justice Offices, Boards and Divisions

Consolidated Statements of Changes in Net Position (continued) For the Fiscal Year Ended September 30, 2010

Dollars in Thousands			
		2010	
	rmarked Funds	All Other Funds	Total
Unexpended Appropriations	 		
Beginning Balances	\$ 22,207	\$ 3,782,236	\$ 3,804,443
Budgetary Financing Sources			
Appropriations Received	90,312	7,220,403	7,310,715
Appropriations Transferred-In/Out	-	(209,609)	(209,609)
Other Adjustments	(9,001)	(40,750)	(49,751)
Appropriations Used	(83,933)	(6,773,064)	(6,856,997)
Total Budgetary Financing Sources	 (2,622)	196,980	194,358
Unexpended Appropriations	\$ 19,585	\$ 3,979,216	\$ 3,998,801
Cumulative Results of Operations			
Beginning Balances	\$ 119,668	\$ 29,192	\$ 148,860
Budgetary Financing Sources			
Appropriations Used	83,933	6,773,064	6,856,997
Nonexchange Revenues	319	-	319
Transfers-In/Out Without Reimbursement	-	75,097	75,097
Other Financing Sources			
Transfers-In/Out Without Reimbursement Imputed Financing from Costs Absorbed	-	(81,783)	(81,783)
by Others (Note 16)	1,301	161,894	163,195
Total Financing Sources	 85,553	6,928,272	7,013,825
Net Cost of Operations	(33,746)	 (7,100,303)	 (7,134,049)
Net Change	51,807	(172,031)	(120,224)
Cumulative Results of Operations	\$ 171,475	\$ (142,839)	\$ 28,636
Net Position	\$ 191,060	\$ 3,836,377	\$ 4,027,437

U. S. Department of Justice Offices, Boards and Divisions

Combined Statements of Budgetary Resources For the Fiscal Years Ended September 30, 2011 and 2010

Dollars in Thousands	2011	2010
Budgetary Resources		
Unobligated Balance, Brought Forward, October 1	\$ 929,953	\$ 653,984
Recoveries of Prior Year Unpaid Obligations	206,483	225,639
Budget Authority		
Appropriations Received	7,255,995	7,589,965
Spending Authority from Offsetting Collections		
Earned		
Collected	2,095,196	2,135,632
Change in Receivables from Federal Sources	43,636	(44,709)
Change in Unfilled Customer Orders	(0.150)	7.520
Advance Received Without Advance from Federal Sources	(8,150)	7,520
	 (21,863)	 92,950
Subtotal Budget Authority	9,364,814	9,781,358
Nonexpenditure Transfers, Net, Anticipated and Actual	(74,088)	(134,512)
Temporarily not Available Pursuant to Public Law	(439)	-
Permanently not Available	(57,709)	(50,303)
Total Budgetary Resources (Note 17)	\$ 10,369,014	\$ 10,476,166
Status of Budgetary Resources		
Obligations Incurred		
Direct	\$ 7,259,310	\$ 7,327,826
Reimbursable	 2,295,381	 2,218,387
Total Obligations Incurred (Note 17)	9,554,691	9,546,213
Unobligated Balance - Available		
Apportioned	554,020	667,416
Unobligated Balance not Available	 260,303	 262,537
Total Status of Budgetary Resources	\$ 10,369,014	\$ 10,476,166
Change in Obligated Balance		
Obligated Balance, Net - Brought Forward, October 1		
Unpaid Obligations	\$ 4,874,461	\$ 4,771,602
Less: Uncollected Customer Payments from Federal Sources	 794,774	 746,533
Total Unpaid Obligated Balance, Net - Brought Forward, October 1	4,079,687	4,025,069
Obligations Incurred, Net	9,554,691	9,546,213
Less: Gross Outlays	9,658,520	9,217,715
Less: Recoveries of Prior Year Unpaid Obligations, Actual	206,483	225,639
Change in Uncollected Customer Payments from Federal Sources	(21,773)	(48,241)
Obligated Balance, Net - End of Period		
Unpaid Obligations	4,564,149	4,874,461
Less: Uncollected Customer Payments from Federal Sources	816,547	794,774
Total Unpaid Obligated Balance, Net - End of Period	\$ 3,747,602	\$ 4,079,687
Net Outlays		
Gross Outlays	\$ 9,658,520	\$ 9,217,715
Less: Offsetting Collections	2,087,046	2,143,152
Less: Distributed Offsetting Receipts (Note 17)	 777,312	 691,754
Total Net Outlays (Note 17)	\$ 6,794,162	\$ 6,382,809

U. S. Department of Justice Offices, Boards and Divisions

Combined Statements of Custodial Activity For the Fiscal Years Ended September 30, 2011 and 2010

Dollars in Thousands		2011	2010
Revenue Activity			
Sources of Cash Collections			
Delinquent Federal Civil Debts as Required by the Federal			
Debt Recovery Act of 1986	\$	5,222,083	\$ 4,789,655
Fines, Penalties and Restitution Payments - Criminal		38,255	33,004
Miscellaneous		59	81
Total Custodial Revenue	-	5,260,397	4,822,740
Disposition of Collections			
Transferred to Federal Agencies			
U.S. Department of Agriculture		(96,346)	(84,620)
U.S. Department of Commerce		(5,103)	(1,725)
U.S. Department of the Interior		(29,959)	(283,244)
U.S. Department of Justice		(81,181)	(24,866)
U.S. Department of Labor		(736)	(3,537)
U.S. Postal Service		(4,362)	(6,762)
U.S. Department of State		(8,535)	(199)
U.S. Department of the Treasury		(130,778)	(571,742)
Office of Personnel Management		(58,144)	(46,636)
Federal Communications Commission		(14,727)	(2,693)
Social Security Administration		(2,726)	(3,558)
Smithsonian Institution		(190)	(209)
U.S. Department of Veterans Affairs		(28,703)	(35,068)
General Services Administration		(88,447)	(4,008)
Securities and Exchange Commission		(3)	(2)
Federal Deposit Insurance Corporation		(71)	(42)
Railroad Retirement Board		(100)	(143)
Environmental Protection Agency		(341,267)	(720,010)
U.S. Department of Transportation		(7,236)	(765)
U.S. Department of Homeland Security		(66,843)	(30,872)
Agency for International Development		(22,233)	(2,155)
Small Business Administration		(10,447)	(5,360)
U.S. Department of Health and Human Services		(2,001,923)	(1,528,861)
National Aeronautics and Space Administration		(3,792)	(2,859)
Export-Import Bank of the United States		(24,643)	(4,704)
U.S. Department of Housing and Urban Development		(11,099)	(25,985)
U.S. Department of Energy		(2,093)	(2,281)
U.S. Department of Education		(55,431)	(63,002)
Independent Agencies		(67,264)	(54,493)
Treasury General Fund (Note 22)		(618,814)	(485,768)
U.S. Department of Defense		(173,894)	(112,640)
Transferred to the Public		(516,597)	(391,304)
(Increase)/Decrease in Amounts Yet to be Transferred		(304,330)	(210,225)
Refunds and Other Payments		(364,312)	(10,627)
Retained by the Reporting Entity		(118,068)	 (101,775)
Net Custodial Activity (Note 18)	\$	_	\$

(Dollars in Thousands, Except as Noted)

Note 1. Summary of Significant Accounting Policies

A. Reporting Entity

The Offices, Boards and Divisions (OBDs) are comprised of thirty-seven enforcement, litigating and policy-making components with a variety of missions and programs. Included among these components are the following:

Offices

Office of the Attorney General

Office of the Deputy Attorney General

Office of the Associate Attorney General

Office of the Solicitor General

Office of Legal Counsel Office of Legislative Affairs

Office of Professional Responsibility

Office of Legal Policy

Office of Public Affairs

Office of the Pardon Attorney

Office of the Inspector General

Community Relations Service

Executive Office for U.S. Attorneys (EOUSA)

U.S. Attorneys

Office of Dispute Resolution

INTERPOL – U.S. National Central Bureau

Executive Office for Immigration Review

Executive Office for U.S. Trustees (EOUST)

Office of Intergovernmental and Public Liaison

Office of Information Policy

Office of Community Oriented Policing Services (COPS)

National Drug Intelligence Center

Office of the Federal Detention Trustee

Professional Responsibility Advisory Office

Office on Violence Against Women

Executive Office for Organized Crime Drug Enforcement Task Forces

Office of Tribal Justice

Boards

U.S. Parole Commission

Foreign Claims Settlement Commission

Divisions

Antitrust Division

Civil Division

Civil Rights Division

Criminal Division

Environment and Natural Resources Division

Tax Division

Justice Management Division (JMD)

(including the Working Capital Fund)

National Security Division

(Dollars in Thousands, Except as Noted)

B. Basis of Presentation

These financial statements have been prepared from the books and records of the OBDs in accordance with United States generally accepted accounting principles issued by the Federal Accounting Standards Advisory Board (FASAB) and presentation guidelines in the Office of Management and Budget (OMB) Circular A-136, *Financial Reporting Requirements*. These financial statements are different from the financial reports prepared pursuant to OMB directives, which are used to monitor and control the use of the OBDs' budgetary resources. To ensure that the OBDs financial statements are meaningful at the entity level and to enhance reporting consistency within the Department, Other Assets and Other Liabilities as defined by OMB Circular A-136 have been disaggregated on the balance sheet. These include Advances and Prepayments, Accrued Federal Employees' Compensation Act (FECA) Liabilities, Custodial Liabilities, Accrued Payroll and Benefits, Accrued Annual and Compensatory Leave Liabilities, Contingent Liabilities, Radiation Exposure Compensation Act Liabilities, and Accrued Grant Liabilities.

C. Basis of Consolidation

The consolidated/combined financial statements include all funds and programs under the OBDs control, with the exception of the Assets Forfeiture Fund and Seized Asset Deposit Fund, for which separate financial statements are prepared. All significant proprietary intra-entity transactions and balances have been eliminated in consolidation. The Statements of Budgetary Resources and Statements of Custodial Activity are combined statements for FYs 2011 and 2010, and as such, intra-entity transactions have not been eliminated. The consolidated financial statements do not include centrally administered assets and liabilities related to the Federal Government as a whole, such as General Services Administration (GSA) owned property and equipment and borrowings from the public by the U.S. Treasury (the Treasury), which may in part be attributable to the OBDs.

D. Basis of Accounting

Transactions are recorded on the accrual and budgetary bases of accounting. Under the accrual basis, revenues are recorded when earned and expenses are recorded when incurred, regardless of when cash is exchanged. Under the budgetary basis, however, funds availability is recorded based upon legal considerations and constraints. As a result, certain line items on the proprietary financial statements may not equal similar line items on the budgetary financial statements.

Custodial activity reported on the Combined Statements of Custodial Activity is prepared on the modified cash basis of accounting. Under the modified cash basis of accounting, receivables and payables are not accrued with exception of interest earned on invested funds. Receipts are recorded when received with the exception of interest, and disbursements are recorded when paid. Interest is recorded when earned, including accretion/amortization of investment discounts and premiums. Investments are stated at amortized cost.

(Dollars in Thousands, Except as Noted)

E. Non-Entity Assets

Non-entity assets are not available for use by the OBDs and consist of settlement funds and the related investment revenue and restricted undisbursed civil and criminal debt collections.

F. Fund Balance with U.S. Treasury and Cash

Fund Balance with the Treasury represents primarily appropriated, revolving, and trust funds available to pay current liabilities and finance future authorized purchases. The OBDs do not, for the most part, maintain cash in commercial bank accounts. Certain receipts, however, are processed by commercial banks for deposit to individual accounts maintained at the Treasury. The Treasury, as directed by authorized Department accountable officers, processes cash receipts and disbursements.

G. Investments

The EOUSA, EOUST, and Radiation Exposure Compensation Trust Fund (RECTF) are the only components with investment authority. RECTF had no investment activities for FY 2011 or 2010. Investments are reported on the Consolidated Balance Sheets at their net value, the face value plus or minus any unamortized premium and discount. Premiums and discounts are amortized over the life of the Treasury security. The interest method is used for the amortization of premium and discount of Treasury notes and the straight-line method is used for Treasury bills. Both EOUSA and EOUST intend to hold investments to maturity. Accordingly, no provision is made for unrealized gains or losses on these securities. The market value of the investments is the current market value at the end of the reporting period. It is calculated by using the "End of Day" price listed in the FedInvest Price File, which can be found on the Bureau of Public Debt website (http://www.fedinvest.gov).

H. Accounts Receivable

Net accounts receivable include reimbursement and refund receivables due from federal agencies and the public. Generally, all receivables from federal agencies are considered fully collectible. An allowance for doubtful accounts is established (see Note 6) for receivables due from the public. An allowance for uncollectible accounts was established as of September 30, 2011 and 2010 for Chapter 11 accounts receivable reported by the EOUST. The methodology for calculating the allowance is determined by calculating the average of prior years' net write-off amounts.

I. <u>Inventory and Related Property</u>

Inventory consists of new and rehabilitated office furniture, including chairs, tables, credenzas, lamps and file cabinets, which are to be sold in normal operations of the OBDs. The value of new inventory is determined on the basis of acquisition cost. The value of rehabilitated inventory is determined on the basis of rehabilitation and transportation costs. As inventory is sold, expenses are recorded. The value of inventory on hand at year-end is based on the historical cost.

(Dollars in Thousands, Except as Noted)

J. General Property, Plant and Equipment

The GSA, which charges rent equivalent to the commercial rental rates for similar properties, provides buildings in which the OBDs operate. The Department does not recognize depreciation on buildings and equipment provided by the GSA.

Personal property, excluding internal use software, is capitalized when the initial cost of acquiring the asset is \$25 or more and the asset has an estimated useful life of two or more years.

Internal use software is capitalized when developmental phase costs or enhancement costs are \$500 or more and the asset has an estimated useful life of two or more years. Real property and leasehold improvements are capitalized when the initial cost of acquiring the asset is \$100 or more, and the asset has an estimated useful life of two or more years. Depreciation is calculated using the straight-line method over the estimated useful lives of the assets, which, for most motor vehicles, equipment, and internal use software, range from 5 to 12 years.

K. Advances and Prepayments

Advances to government agencies represent amounts paid to government agencies that have not yet provided the service under reimbursement agreements for mission support services. Advances and Prepayments on the Consolidated Balance Sheets are comprised predominantly of COPS funds disbursed to grantees in excess of the total expenditures reported by those grantees. In addition, funds provided by COPS to the Office of Justice Programs (OJP) that have not yet been expended with grantees are included in Intragovernmental Other Assets on the Consolidated Balance Sheets. A nominal amount of the OBDs advance balance is comprised of funds advanced to the OBDs employees for meals and incidental expenses on official travel.

L. Liabilities

Liabilities represent the amount of monies or other resources that are likely to be paid by the OBDs as the result of a transaction or event that has already occurred. However, no liability can be paid by a Department entity absent proper budget authority. Liabilities for which an appropriation has not been enacted are classified as liabilities not covered by budgetary resources, and there is no certainty that corresponding future appropriations will be enacted. Liabilities arising from other than contracts can be abrogated by the Government, acting in its sovereign capacity.

M. Accrued Grant Liabilities

Generally, disbursements of grant funds are recognized as expenses at the time of disbursement. However, some grant recipients incur expenditures prior to initiating a request for disbursement based on the nature of the expenditures. The OBDs accrue a liability for expenditures incurred by grantees prior to receiving grant funds for expenditures. The amount to be accrued is determined through an analysis of historic grant expenditures.

(Dollars in Thousands, Except as Noted)

N. Contingencies and Commitments

The OBDs are involved in various administrative proceedings, legal actions, and claims. The balance sheet includes an estimated liability for those legal actions where management and the Chief Counsel consider adverse decisions "probable" and amounts are reasonably estimable. Legal actions where management and the Chief Counsel consider adverse decisions "probable" or "reasonably possible" and the amounts are reasonably estimable are disclosed in Note 13, Contingencies and Commitments. However, there are cases where amounts have not been accrued or disclosed because the amounts of the potential loss cannot be estimated or the likelihood of an unfavorable outcome is considered "remote".

O. Annual, Sick, and Other Leave

Annual and compensatory leave is expensed with an offsetting liability as it is earned and the liability is reduced as leave is taken. Each year, the balance in the accrued annual leave liability account is adjusted to reflect current pay rates. To the extent current or prior year appropriations are not available to fund annual and compensatory leave earned but not taken, funding will be obtained from future financing sources. Sick leave and other types of nonvested leave are expensed as taken.

P. Interest on Late Payments

Pursuant to the Prompt Payment Act, 31 U.S.C. § 3901-3907, federal agencies must pay interest on payments for goods or services made to business concerns after the due date. The due date is generally 30 days after receipt of a proper invoice or acceptance of the goods or services, whichever is later.

Q. Retirement Plans

With few exceptions, employees hired before January 1, 1984, are covered by the Civil Service Retirement System (CSRS) and employees hired on or after that date are covered by the Federal Employees Retirement System (FERS). For employees covered by CSRS, the OBDs contribute 7% of the employees' gross pay for regular and 7.5% for law enforcement officers' retirement. For employees covered by FERS, the OBDs contribute 11.7% of the employees' gross pay for regular and 25.7% for law enforcement officers' retirement. All employees are eligible to contribute to the Federal Thrift Savings Plan (TSP). For those employees covered by the FERS, a TSP account is automatically established, and the OBDs are required to contribute an additional 1% of gross pay to this plan and match employee contributions up to 4%. No contributions are made to the TSP accounts established by the CSRS employees. The OBDs do not report CSRS or FERS assets, accumulated plan benefits, or unfunded liabilities, if any, which may be applicable to their employees. Such reporting is the responsibility of the Office of Personnel Management (OPM). Statement of Federal Financial Accounting Standards (SFFAS) No. 5, *Accounting for Liabilities of the Federal Government*, requires employing agencies to recognize the cost of pensions and other retirement benefits during their employees' active years of service. Refer to Note 16, Imputed Financing from Costs Absorbed by Others, for additional details.

(Dollars in Thousands, Except as Noted)

R. Federal Employee Compensation Benefits

The FECA provides income and medical cost protection to cover federal civilian employees injured on the job, employees who have incurred a work-related occupational disease, and beneficiaries of employees whose death is attributable to a job-related injury or occupational disease. The total FECA liability consists of an actuarial portion and an accrued portion, as discussed below.

Actuarial Liability: The U.S. Department of Labor (DOL) calculates the liability of the Federal Government for future compensation benefits, which includes the expected liability for death, disability, medical, and other approved costs. The liability is determined using the paid-losses extrapolation method calculated over the next 37-year period. This method utilizes historical benefit payment patterns related to a specific incurred period to predict the ultimate payments related to that period. The projected annual benefit payments are discounted to present value. The resulting Federal Government liability is then distributed by agency. The Department's portion of this includes the estimated future cost of death benefits, workers' compensation, medical, and miscellaneous costs for approved compensation cases for its employees. The Department's liability is further allocated to the component reporting entities on the basis of actual payments made to the FECA Special Benefits Fund (SBF) for the three prior years as compared to the total Department's payments made over the same period.

The FECA actuarial liability is recorded for reporting purposes only. This liability constitutes an extended future estimate of cost that will not be obligated against budgetary resources until the fiscal year in which the cost is actually billed to the OBDs. The cost associated with this liability may not be met by the OBDs without further appropriation action.

Accrued Liability: The accrued FECA liability owed to the DOL is the difference between the FECA benefits paid by the FECA SBF and the agency's actual cash payments to the FECA SBF. For example, the FECA SBF will pay benefits on behalf of an agency through the current year. However, most agencies' actual cash payments to the FECA SBF for the current fiscal year will reimburse the FECA SBF for benefits paid through a prior fiscal year. The difference between these two amounts is the accrued FECA liability.

S. Intragovernmental Activity

Intragovernmental costs and exchange revenue represent transactions made between two reporting entities within the federal government. Costs and earned revenues with the public represent exchange transactions made between the reporting entity and a non-federal entity. The classification of revenue or cost as "intragovernmental" or "with the public" is defined on a transaction-by-transaction basis. The purpose of this classification is to enable the federal government to prepare consolidated financial statements, not to match public and intragovernmental revenue with costs incurred to produce public and intragovernmental revenue.

(Dollars in Thousands, Except as Noted)

T. Revenues and Other Financing Sources

The OBDs receive the majority of funding needed to support their programs through Congressional appropriations. They receive annual, multi-year, and no-year appropriations that may be used, within statutory limits, for operating and capital expenditures. Additional amounts are received for reimbursement services.

Appropriations are reflected as a budgetary financing source entitled "Appropriations Used" on the Consolidated Statements of Changes in Net Position at the time goods and services are received. Appropriations are recorded in the year they are authorized on the Combined Statements of Budgetary Resources. Exchange revenues are recognized when earned, i.e., when services are rendered. The majority of intragovernmental services rendered by the OBDs entail legal and administrative activities provided to other Department bureaus and other government agencies. The OBDs also receive quarterly bankruptcy fees assessed against public debtors.

Custodial revenues represent the investment interest income earned from the settlement funds held by the OBDs and federal civil and criminal collections. The custodial revenues are not retained by the OBDs and are therefore recorded as custodial liabilities. Refer to Note 18, Net Custodial Revenue Activity, for details.

In addition, according to par. 31 of Federal Accounting Standards Advisory Board (FASAB) Interpretation 6, Accounting for Imputed Intra-Departmental Costs: An Interpretation of SFFAS 4 (Managerial Cost Accounting Concepts and Standards), the receiving entity of the imputed intra-departmental and interdepartmental costs recognizes the full cost of the goods and services that it receives. To the extent that reimbursement is less than full cost, the receiving entity should recognize the difference as a financing source.

U. Earmarked Funds

SFFAS No. 27, *Identifying and Reporting Earmarked Funds* defines 'earmarked funds' as being financed by specifically identified revenues, often supplemented by other financing sources, which remain available over time. These specifically identified revenues and other financing sources are required by statute to be used for designated activities, benefits or purposes, and must be accounted for separately from the Government's general revenues. The three required criteria for an earmarked fund are:

- 1. A statute committing the Federal Government to use specifically identified revenues and other financing sources only for designated activities, benefits or purposes;
- 2. Explicit authority for the earmarked fund to retain revenues and other financing sources not used in the current period for future use to finance the designated activities, benefits, or purposes; and
- 3. A requirement to account for and report on the receipt, use, and retention of the revenues and other financing sources that distinguishes the earmarked fund from the Government's general revenues.

The following OBDs funds meet the definition of an earmarked fund: U.S. Trustee System Fund and Antitrust Division.

(Dollars in Thousands, Except as Noted)

V. Tax Exempt Status

As an agency of the Federal Government, the OBDs are exempt from all income taxes imposed by any governing body whether it be a federal, state, commonwealth, local, or foreign government.

W. Use of Estimates

Accounting estimates are an integral part of the OBDs financial statements and were used, in part, to determine the reported amounts of assets and liabilities and the reported amounts of revenue and expenses during the reporting period. Estimates were based on management's knowledge and experience about past, current, and future events. However, estimates are subjective in nature and actual results may differ from management's judgments.

X. Reclassifications

The FY 2010 financial statements were reclassified to conform to the FY 2011 Departmental financial statement presentation requirements. The reclassifications had no material effect on total assets, liabilities, net position, change in net position or budgetary resources as previously reported.

Y. Subsequent Events

Subsequent events and transactions occurring after September 30, 2011 through the date of the auditors' opinion have been evaluated for potential recognition or disclosure in the financial statements. The date of the auditors' opinion also represents the date that the financial statements were available to be issued.

(Dollars in Thousands, Except as Noted)

Note 2. Non-Entity Assets

The OBDs non-entity assets include assets related to custodial activity such as collections from delinquent federal civil debts and criminal fines, penalties and restitution payments; and investments with the related interest revenue.

As of September 30, 2011 and 2010

		2011	2010		
Intragovernmental					
Fund Balance with U.S. Treasury	\$	666,572	\$	848,070	
Investments, Net		86,225		86,166	
Total Intragovernmental		752,797		934,236	
With the Public		_		_	
Total Non-Entity Assets		752,797		934,236	
Total Entity Assets		5,560,084		5,845,998	
Total Assets	\$	6,312,881	\$	6,780,234	
	·				

(Dollars in Thousands, Except as Noted)

Note 3. Fund Balance with U.S. Treasury

As of September 30, 2011 and 2010

	2011		 2010	
Fund Balances				
Trust Funds	\$	23,606	\$ 16,334	
Special Funds		14,533	4,439	
Revolving Funds		418,627	402,435	
General Funds		4,766,281	5,401,755	
Other Fund Types		116	 116	
Total Fund Balances with U.S. Treasury	\$	5,223,163	\$ 5,825,079	
Status of Fund Balances				
Unobligated Balance - Available	\$	554,020	\$ 667,416	
Unobligated Balance - Unavailable		260,303	262,537	
Obligated Balance not yet Disbursed		3,747,602	4,079,687	
Other Funds (With)/Without Budgetary Resources		661,238	815,439	
Total Status of Fund Balances	\$	5,223,163	\$ 5,825,079	

Annual and multi-year budget authority expires at the end of its period of availability. During the first through the fifth expired years, the unobligated balance becomes unavailable and may be used to adjust obligations and disbursements that were recorded before the budgetary authority expired or to meet a legitimate or bona fide need arising in the fiscal year for which the appropriation was made. The unobligated balance for no-year budget authority may be used to incur obligations indefinitely for the purpose specified by the appropriation act. No-year budget authority unobligated balances are still subject to the annual apportionment and allotment process.

Other Funds (With)/Without Budgetary Resources primarily represents the net effect of 1) investments in short-term securities with budgetary resources, 2) resources temporarily not available pursuant to public law, 3) custodial liabilities, and 4) miscellaneous receipts.

Note 4. Cash and Monetary Assets

As of September 30, 2011 and 2010

	20	011	 2010
Cash			
Imprest Funds	\$	46	\$ 46

(Dollars in Thousands, Except as Noted)

Note 5. Investments, Net

OBDs invest in Market-based Treasury securities. Market-based Treasury securities are debt securities that the U.S. Treasury issues to federal entities without statutorily determined interest rates. Although the securities are not marketable, their terms (price and interest rates) mirror the terms of marketable Treasury securities.

The federal Government does not set aside assets to pay future benefits or other expenditures associated with EOUST earmarked funds. The cash receipts collected from the public for an earmarked fund are deposited in the U.S. Treasury, which uses the cash for general Government purposes. Treasury securities are issued to the EOUST as evidence of its receipts. Treasury securities are an asset to the EOUST and a liability to the U.S. Treasury. Because the EOUST and the U.S. Treasury are both parts of the Government, these assets and liabilities offset each other from the standpoint of the Government as a whole. For this reason, they do not represent an asset or a liability in the U.S. Government-wide financial statements. Treasury securities provide the EOUST with authority to draw upon the U.S. Treasury to make future benefit payments or other expenditures. When the EOUST requires redemption of these securities to make expenditures, the Government finances those expenditures out of accumulated cash balances, by raising taxes or other receipts, by borrowing from the public or repaying less debt, or by curtailing other expenditures. This is the same way that the Government finances all other expenditures.

		Unam	ortized				
	Face	Prei	nium	Int	erest	Investments,	Market
	 Value	(Disc	count)	Rece	eivable	Net	Value
As of September 30, 2011	 	,					_
Intragovernmental							
Non-Marketable Securities							
Market Based	\$ 302,211	\$	73	\$	44	\$ 302,328	\$ 302,847
As of September 30, 2010							
Intragovernmental							
Non-Marketable Securities							
Market Based	\$ 270,072	\$	4	\$	195	\$ 270,271	\$ 270,174

(Dollars in Thousands, Except as Noted)

Note 6. Accounts Receivable, Net

As of September 30, 2011 and 2010

	 2011	2010		
Intragovernmental				
Accounts Receivable	\$ 350,778	\$	291,193	
Total Intragovernmental	 350,778		291,193	
With the Public				
Accounts Receivable	70,269		21,869	
Allowance for Uncollectible Accounts	(11,183)		(2,100)	
Total With the Public	59,086		19,769	
Total Accounts Receivable, Net	\$ 409,864	\$	310,962	

The accounts receivable with the public consists in part of EOUST Chapter 11 quarterly fees in the amount of \$66,254 and \$19,491 which have been billed and are due to the EOUST as of September 30, 2011 and 2010, respectively.

Note 7. Inventory and Related Property, Net

As of September 30, 2011 and 2010

	20)11	 2010
Inventory			
Inventory Purchased for Resale	\$	106	\$ 106

(Dollars in Thousands, Except as Noted)

Note 8. General Property, Plant and Equipment, Net

As of September 30, 2011	Acquisition Cost		Accumulated Depreciation		Net Book Value		Useful Life
Vehicles Equipment Leasehold Improvements Internal Use Software	\$	13,248 37,337 119,489 74,482	\$	(9,161) (26,821) (86,179) (46,141)	\$	4,087 10,516 33,310 28,341	5-7 yrs 5-12 yrs 5 yrs 7 yrs
Internal Use Software in Development		203,848		-		203,848	n/a
Total	\$	448,404	\$	(168,302)	\$	280,102	
As of September 30, 2010							
Vehicles Equipment Leasehold Improvements Internal Use Software Internal Use Software in Development	\$	11,758 35,061 110,032 56,228 163,661	\$	(8,226) (26,444) (76,190) (34,579)	\$	3,532 8,617 33,842 21,649 163,661	5-7 yrs 5-12 yrs 5 yrs 7 yrs n/a
Total	\$	376,740	\$	(145,439)	\$	231,301	

The OBDs purchased \$71,818 and \$57,106 of capitalized property from public sources as of September 30, 2011 and 2010, respectively. The OBDs purchased \$25,973 and \$19,249 of capitalized property from federal sources during FYs 2011 and 2010, respectively.

(Dollars in Thousands, Except as Noted)

Note 9. Other Assets

As of September 30, 2011 and 2010

	 2011	2010		
Intragovernmental				
Advances and Prepayments	\$ 95,294	\$	134,244	

Advances and Prepayments primarily represent funds provided by COPS to OJP that have not yet been expended by grantees. COPS provides grants to tribal, state, and local law enforcement agencies to hire and train community policing professionals, acquire and deploy cutting-edge crime-fighting technologies, and develop and test innovative policing strategies. OJP provides grant accounting services on a reimbursable basis to COPS.

Note 10. Liabilities not Covered by Budgetary Resources

As of September 30, 2011 and 2010

•	2011	2010		
Intragovernmental	_	_		
Accrued FECA Liabilities	\$ 9,780	\$ 9,265		
Other Unfunded Employment Related Liabilities	408	 426		
Total Intragovernmental	10,188	9,691		
With the Public				
Actuarial FECA Liabilities	51,746	50,022		
Accrued Annual and Compensatory Leave Liabilities	181,586	183,120		
Contingent Liabilities (Note 13)	-	4,738		
RECA Liabilities (Note 19)	 535,838	541,784		
Total With the Public	769,170	 779,664		
Total Liabilities not Covered by Budgetary Resources	779,358	789,355		
Total Liabilities Covered by Budgetary Resources	 1,843,349	1,963,442		
Total Liabilities	\$ 2,622,707	\$ 2,752,797		

(Dollars in Thousands, Except as Noted)

Note 11. Leases

The OBDs have no capital leases. The majority of the OBDs equipment leases are for copying machines and computer equipment, which are reported as operating leases. These lease agreements will expire in fiscal year 2015.

Future Noncancelable Operating Lease Payments Due

	Land and	Machinery and	
Fiscal Year	Buildings	Equipment	Total
2012	424	1,480	1,904
2013	-	555	555
2014	-	17	17
2015	-	7	7
Total Future Noncancelable Operating			
Lease Payments	\$ 424	\$ 2,059	\$ 2,483

(Dollars in Thousands, Except as Noted)

Note 12. Other Liabilities

All Other Liabilities are current liabilities. In prior years, the majority of Intragovernmental Other Liabilities were related to miscellaneous receipts of civil and criminal debt collections where Treasury was designated as the recipient of either a portion of a collection or the entire amount. As of September 30, 2010 this amount totaled \$485,769. In FY 2011, OBDs changed its method of reporting for these miscellaneous receipts. As outlined in Note 22, Change in Accounting Principle, these miscellaneous receipts will no longer be reported as Other Liabilities on the Balance Sheet.

As of September 30, 2011 and 2010

	2011	2010		
Intragovernmental				
Employer Contributions and Payroll Taxes Payable	\$ 30,877	\$	27,660	
Other Post-Employment Benefits Due and Payable	989		657	
Other Unfunded Employment Related Liabilities	408		426	
Advances from Others	50,816		57,393	
Liability for Deposit Fund, Clearing				
Account and Undeposited Collections	(457)		(5,071)	
Other Liabilities	959		488,018	
Total Intragovernmental	 83,592		569,083	
With the Public				
Custodial Liabilities	152,987		118,879	
Total Other Liabilities	\$ 236,579	\$	687,962	

Note 13. Contingencies and Commitments

		Accrued	I	Estimated F	ange of Loss			
]	Liabilities		Lower	Upper			
As of September 30, 2011	·							
Probable	\$	-	\$	-	\$	-		
Reasonably Possible				39,580		55,530		
As of September 30, 2010								
Probable	\$	4,738	\$	4,738	\$	5,967		
Reasonably Possible				53,181		65,546		

(Dollars in Thousands, Except as Noted)

Note 14. Earmarked Funds

,	2011						2010					
	U.S	U.S. Trustees Antitrust Earmarked		U.S	. Trustees	Antitrust			Total rmarked			
		Fund		Division		Funds		Fund	I	Division		Funds
Balance Sheet												
Assets												
Fund Balance with U. S. Treasury	\$	14,532	\$	33,106	\$	47,638	\$	4,439	\$	30,210	\$	34,649
Investments, Net		216,029		-		216,029		184,105		-		184,105
Other Assets		58,406		3,152		61,558		20,704		4,894		25,598
Total Assets	\$	288,967	\$	36,258	\$	325,225	\$	209,248	\$	35,104	\$	244,352
Liabilities												
Accounts Payable	\$	8,236	\$	5,949	\$	14,185	\$	11,370	\$	5,652	\$	17,022
Other Liabilities		21,594		15,090		36,684		21,203		15,067		36,270
Total Liabilities	\$	29,830	\$	21,039	\$	50,869	\$	32,573	\$	20,719	\$	53,292
Net Position							-					
Unexpended Appropriations	\$	-	\$	21,727	\$	21,727	\$	-	\$	19,585	\$	19,585
Cumulative Results of Operations		259,137		(6,508)		252,629		176,675		(5,200)		171,475
Total Net Position	\$	259,137	\$	15,219	\$	274,356	\$	176,675	\$	14,385	\$	191,060
Total Liabilities and Net Position	\$	288,967	\$	36,258	\$	325,225	\$	209,248	\$	35,104	\$	244,352
For the Fiscal Years Ended September 30	0, 2011	and 2010		2011						2010		
	-					Total						Total
	U.S	S. Trustees	A	Intitrust	Ea	ırmarked	U.S	. Trustees	A	ntitrust	Ea	rmarked
		Fund		Division		Funds		Fund	I	Division		Funds
Statement of Net Cost					-							
Gross Cost of Operations	\$	234,356	\$	162,760	\$	397,116	\$	229,760	\$	166,135	\$	395,895
Less: Exchange Revenues		314,921		91,636		406,557		289,191		72,958		362,149
Net Cost of Operations	\$	(80,565)	\$	71,124	\$	(9,441)	\$	(59,431)	\$	93,177	\$	33,746
Statement of Changes in Net Position												
Net Position Beginning of Period	\$	176,675	\$	14,385	\$	191,060	\$	116,141	\$	25,734	\$	141,875
Budgetary Financing Sources		1,070		71,420		72,490		319		81,311		81,630
Other Financing Sources		827		538		1,365		784		517		1,301
Total Financing Sources	-	1,897	-	71,958		73,855	-	1,103	-	81,828		82,931
Net Cost of Operations		80,565		(71,124)		9,441		59,431		(93,177)		(33,746)
Net Change		82,462		834	-	83,296		60,534		(11,349)		49,185
Net Position End of Period	\$	259,137	\$	15,219	\$	274,356	\$	176,675	\$	14,385	\$	191,060

The United States Trustees supervise the administration of bankruptcy cases and private trustees in the Federal Bankruptcy Courts. The Bankruptcy Judges, U.S. Trustees and Family Farmer Bankruptcy Act of 1986 (Public Law 99–554) expanded the pilot trustee program to a 21 region, nationwide program encompassing 88 judicial districts. This program collects user fees assessed against debtors, which offset the annual appropriation.

The Antitrust Division administers and enforces antitrust and related statutes. This program primarily involves the investigation of suspected violations of the antitrust laws, the conduct of civil and criminal proceedings in the federal courts, and the maintenance of competitive conditions. The Antitrust Division collects filing fees for premerger notifications and retains these fees for expenditure in support of its programs.

(Dollars in Thousands, Except as Noted)

Note 15. Net Cost of Operations by Suborganization

For the Fiscal Year Ended September 30, 2011

Gross Cost

Less: Earned Revenue Net Cost of Operations

Tor the Tiscur Tear Ended Septe				Suborga	niz	ations				
		LA		NLA		Earmarked	WCF	Eliminations		Consolidated
Goal 1: Prevent Terrorism and P	romote the	Nation's Se	curity							
Gross Cost	\$	204,150	\$	107,750	\$	- \$	234,295	\$ (167,870)	\$	378,325
Less: Earned Revenue		32,425		15,738		-	235,916	(167,870)		116,209
Net Cost of Operations		171,725		92,012		-	(1,621)	-		262,116
Goal 2: Prevent Crime, Enforce	Federal La	ws, and Rep	resen	t the Rights a	nd :	Interests of the Am	erican People			
Gross Cost		3,426,764		2,097,497		402,360	524,079	(591,982)		5,858,718
Less: Earned Revenue		554,587		100,497		411,801	527,706	(591,982)		1,002,609
Net Cost of Operations		2,872,177		1,997,000		(9,441)	(3,627)	-		4,856,109
Goal 3: Ensure the Fair and Effic	cient Admi	nistration of J	ustic	e						
Gross Cost		196,324		2,079,673		-	474,754	(308,832)		2,441,919
Less: Earned Revenue		2,068		32,236		-	478,039	(308,832)		203,511
Net Cost of Operations		194,256		2,047,437		-	(3,285)	-		2,238,408
Net Cost of Operations	\$	3,238,158	\$	4,136,449	\$	(9,441) \$	(8,533)	\$ -	\$	7,356,633
For the Fiscal Year Ended Septe	ember 30, 2	2010								
				Suborga	niz	ations				
		LA		NLA		Earmarked	WCF	Eliminations	C	Consolidated
Goal 1: Prevent Terrorism and P	romote the	Nation's Se	curity							
Gross Cost	\$	192,452	\$	104,820	\$	- \$	232,585	\$ (169,914)	\$	359,943
Less: Earned Revenue		32,447		12,659		-	235,040	(169,914)		110,232
Net Cost of Operations		160,005		92,161		-	(2,455)	-		249,711
Goal 2: Prevent Crime, Enforce	Federal La	ws, and Rep	resen	t the Rights a	nd :	Interests of the Am	nerican People			

Goal 3: Ensure the Fair and Effic	ient Admi	nistration of J	ustice					
Gross Cost		190,747		1,930,077	-	467,604	(318,499)	2,269,929
Less: Earned Revenue		_		26,761	=	472,542	(318,499)	180,804
Net Cost of Operations		190,747		1,903,316	-	(4,938)	-	2,089,125
Net Cost of Operations	\$	3,164,769	\$	3,948,709	\$ 33,428	\$ (12,857) \$	- \$	7,134,049

2,052,254

1,953,232

99,022

3,370,166

556,149

2,814,017

including the Antitrust, Civil, Civil Rights, Criminal, Environment and Natural Resources, and Tax Divisions

Earmarked - Funds identified as earmarked relate specifically to activities of the US Trustees and Antitrust Division

WCF - Working Capital Fund provides a centralized performance of common administrative services for the Department

401,021

367,593

33,428

517,531

522,995

(5,464)

(577,535)

(577,535)

5,763,437

968,224

4,795,213

LA - Legal Activities provides for the legal activities of the U S Department of Justice,

NLA - Non Legal Administration provides the resources for the programs and operations of the Attorney General, the Deputy Attorney General, the Associate Attorney General, their immediate Offices, several senior policy offices, and certain activities of the Justice Management Division

(Dollars in Thousands, Except as Noted)

Note 16. Imputed Financing from Costs Absorbed by Others

Imputed Inter-Departmental Financing Sources are the unreimbursed (i.e. non-reimbursed and underreimbursed) portion of the full costs of goods and services received by the OBDs from a providing entity that is not part of the Department of Justice. In accordance with SFFAS No. 30, Inter-Entity Cost Implementation Amending SFFAS 4, Managerial Cost Accounting Standards and Concepts, the material Imputed Inter-Departmental financing sources recognized by the OBDs are the actual cost of future benefits for the Federal Employees Health Benefits Program (FEHB), the Federal Employees' Group Life Insurance Program (FEGLI), the Federal Pension plans that are paid by other Federal entities, and any un-reimbursed payments made from the Treasury Judgment Fund on behalf of the OBDs. The Treasury Judgment Fund was established by the Congress and funded at 31 U.S.C. 1304 to pay in whole or in part the court judgments and settlement agreements negotiated by the Department on behalf of agencies, as well as certain types of administrative awards. Interpretation of Federal Financial Accounting Standards Interpretation No. 2, Accounting for Treasury Judgment Fund Transactions, requires agencies to recognize liabilities and expenses when unfavorable litigation outcomes are probable and the amount can be estimated and will be paid by the Treasury Judgment Fund.

SFFAS No. 5, Accounting for Liabilities of the Federal Government, requires that employing agencies recognize the cost of pensions and other retirement benefits during their employees' active years of service. SFFAS No. 5 requires OPM to provide cost factors necessary to calculate cost. OPM actuaries calculate the value of pension benefits expected to be paid in the future, and then determine the total funds to be contributed by and for covered employees, such that the amount calculated would be sufficient to fund the projected pension benefits. For employees covered by CSRS, the cost factors are 30.1% of basic pay for regular, 51.1% law enforcement officers, 23.5% regular offset, and 45.6% law enforcement officers offset. For employees covered by FERS, the cost factors are 13.8% of basic pay for regular and 29.8% for law enforcement officers.

The cost to be paid by other agencies is the total calculated future costs, less employee and employer contributions. In addition, the cost of other retirement benefits, which include health and life insurance that are paid by other Federal entities, must also be recorded.

For the Fiscal Years Ended September 30, 2011 and 2010

	 2011	 2010		
Imputed Inter-Departmental Financing				
Treasury Judgment Fund	\$ 40,864	\$ 3,612		
Health Insurance	112,517	107,985		
Life Insurance	452	451		
Pension	 67,778	 51,147		
Total Imputed Inter-Departmental	\$ 221,611	\$ 163,195		

Imputed Intra-Departmental Financing Sources as defined in SFFAS No. 4, *Managerial Cost Accounting Standards and Concepts*, are the unreimbursed portion of the full costs of goods and services received by the OBDs from another component in the Department. The OBDs do not have any imputed intra-departmental financing sources that meet the reporting requirements of the Department.

(Dollars in Thousands, Except as Noted)

Note 17. Information Related to the Statement of Budgetary Resources

Apportionment Categories of Obligations Incurred:

	Direct Obligations	Reimbursable Obligations	Total Obligations Incurred
For the Fiscal Year Ended September 30, 2011			
Obligations Apportioned Under			
Category A	\$ 5,909,049	\$ 2,261,131	\$ 8,170,180
Category B	1,350,261	34,250	1,384,511
Total	\$ 7,259,310	\$ 2,295,381	\$ 9,554,691
For the Fiscal Year Ended September 30, 2010 Obligations Apportioned Under			
Category A	\$ 6,746,230	\$ 2,196,053	\$ 8,942,283
Category B	581,596	22,334	603,930
Total	\$ 7,327,826	\$ 2,218,387	\$ 9,546,213

The apportionment categories are determined in accordance with the guidance provided in, Part 4, "Instructions on Budget Execution" of OMB Circular A-11, *Preparation, Submission and Execution of the Budget*. The majority of the OBDs apportionments were under Category A, which represents resources apportioned for calendar quarters. The apportionments for part of COPS were under Category B, which represents resources apportioned for other time periods, activities, projects, objectives or for a combination thereof.

(Dollars in Thousands, Except as Noted)

Note 17. Information Related to the Statement of Budgetary Resources (continued)

Status of Undelivered Orders:

Undelivered Orders (UDO) represent the amount of goods and/or services ordered, which have not been actually or constructively received. This amount includes any orders which may have been prepaid or advanced but for which delivery or performance has not yet occurred.

2011

As of September 30, 2011 and 2010

	2011	 2010
UDO Obligations Unpaid UDO Obligations Prepaid/Advanced	\$ 3,330,095 96,902	\$ 3,689,725 141,910
ODO Obligations Prepaid/Advanced	 90,902	 141,910
Total UDO	\$ 3,426,997	\$ 3,831,635

Permanent Indefinite Appropriations:

A permanent indefinite appropriation is open-ended as to both its period of availability (amount of time the agency has to spend the funds) and its amount.

The Consolidated Appropriations Act, 2005, provided a permanent indefinite appropriation for the OBDs' Radiation Exposure Compensation Act program beginning FY 2006.

Legal Arrangements Affecting Use of Unobligated Balances:

Unobligated balances represent the cumulative amount of budget authority that is not obligated and that remains available for obligation based on annual legislative requirements and other enabling authorities, unless otherwise restricted. The use of unobligated balances is restricted based on annual legislation requirements and other enabling authorities. Funds are appropriated on an annual, multi-year, and no-year basis. Appropriated funds shall expire on the last day of availability and are no longer available for new obligations. Unobligated balances in unexpired fund symbols are available in the next fiscal year for new obligations unless some restrictions had been placed on those funds by law. Amounts in expired fund symbols are not available for new obligations, but may be used to adjust previously established obligations.

(Dollars in Thousands, Except as Noted)

Note 17. Information Related to the Statement of Budgetary Resources (continued)

Statement of Budgetary Resources vs. the Budget of the United States Government:

The reconciliation as of September 30, 2011 is not presented, because the submission of the Budget of the United States Government (Budget) for FY 2013, which presents the execution of the FY 2011 Budget, occurs after publication of these financial statements. The Department of Justice Budget Appendix can be found on the OMB website (http://www.whitehouse.gov/omb/budget) and is available in early February 2012.

For the Fiscal Year Ended September 30, 2010								
(Dollars in Millions)						ributed		
		dgetary		igations		setting		Net
	Re	sources	In	curred	Re	ceipts	0	utlays
Statement of Budgetary Resources (SBR)	\$	10,476	\$	9,546	\$	692	\$	6,383
Funds not Reported in Budget of the U.S.								
Expired Funds		(172)		(4)		-		-
Redistribution of Clearing Accounts and Certain		-		-		(354)		354
Miscellaneous Receipts								
Special and Trust Fund Receipts								
Earnings on Investments, U.S. Trustees System		-		-		-		1
Fees for Bankruptcy Oversight, U.S. Trustees System		-		-		-		277
Payment from the General Fund, Radiation Exposure								
Compensation Trust Fund		-		-		-		60
Funds not Reported in the SBR								
Supplementals Submission - WCF Additional Recoveries		5		5		-		
Supplementals Submission - Justice Info. Shared Technology		(5)		-		-		-
Other		(2)		1		-		(1)
Budget of the United States Government	\$	10,302	\$	9,548	\$	338	\$	7,074

The Other line includes reconciling items between The Federal Agencies Centralized Trial Balance System II (FACTSII) and the SBR.

A reconciliation with the SF-133, "Report on Budget Execution and Budgetary Resources," was performed and explanations of differences were provided to OMB at the Department consolidated level.

(Dollars in Thousands, Except as Noted)

Note 18. Net Custodial Revenue Activity

The Statement of Custodial Activity (SCA) presents the sources and disposition of non-exchange revenues collected or accrued by the Department on behalf of other recipient entities. In accordance with SFFAS No. 7, *Accounting for Revenue and Other Financing Sources*, non-exchange custodial collections should be measured by the collecting entities, but should be recognized by the entities legally entitled to the revenue; therefore, custodial collections and interest revenue are recognized on the SCA. The SCA is prepared on a modified cash basis and represents two custodial accounts: (1) DCM and (2) French Bank Credit Lyonnais and French company Artemis settlement fund.

Overall, the OBDs custodial collections totaled \$5,260,397 and \$4,822,740 for the fiscal years ended September 30, 2011 and 2010, respectively. The custodial assets and liabilities are presented on the OBDs balance sheet as \$752,797 and \$448,467, as of September 30, 2011 and 2010, respectively.

Debt Collection Management

The primary source of the Office of Debt Collection Management collections consists of civil litigated matters (i.e., student loan defaults, health care fraud, etc.). DCM also processes certain payments on criminal debts as an accommodation for the Bureau of Prisons (BOP), another component of the Department of Justice, and the Clerks of the U.S. District Courts. The BOP aggregates collections of inmate criminal debt by correction facility, and DCM sorts the collections by judicial district and disburses payments to the respective Clerks of the U.S. Court. DCM also accepts wire transfers or other payments on a criminal debt if a Clerk of U.S. Court is unable or unwilling to do so. In addition, other negligible custodial collections occur for interest, fines and penalties. DCM is authorized to perform these actions through the OMB Circular A-129, *Policies for Federal Credit Programs and Non-Tax Receivables*; "Section V. Delinquent Debt Collection-Referrals to the Department of Justice; A. Referral for Litigation".

French bank Credit Lyonnais and French company Artemis settlement fund

During FY 2004, the OBDs collected a total settlement fund of \$560,000, of which French bank Credit Lyonnais and French company Artemis paid \$375,000 and \$185,000, respectively. \$110,000 of the French company Artemis settlement fund was disbursed for compensation of benefits lost. In addition, during FY 2006, \$385,473 (including \$10,473 interest) of the French bank Credit Lyonnais settlement fund was disbursed for the civil settlement cases. The remaining \$75,000 was held in reserve pending the outcome of the French company Artemis lawsuit. By court order, the OBDs were given the investment authority and the settlement funds must be invested. The OBDs invest these funds with the U.S. Department of Treasury, Bureau of the Public Debt. In accordance with court orders, the French bank Credit Lyonnais and French company Artemis settlement fund disbursed earned interest to the public of \$59 and \$81, as of September 30, 2011 and 2010, respectively.

(Dollars in Thousands, Except as Noted)

Note 19. Radiation Exposure Compensation Act

On October 15, 1990, Congress passed the Radiation Exposure Compensation Act (RECA), 42 U.S.C. § 2210, providing for compassionate payments to individuals who contracted certain cancers and other serious diseases as a result of their exposure to radiation released during above-ground nuclear weapons tests or as a result of their exposure to radiation during employment in underground uranium mines. Implementing regulations were issued by the Department and published in the Federal Register on April 10, 1992, establishing procedures to resolve claims in a reliable, objective, and non-adversarial manner, with little administrative cost to the United States or to the person filing the claim. Revisions to the regulations, published in the Federal Register on March 22, 1999, served to greater assist claimants in establishing entitlement to an award.

On July 10, 2000, the Radiation Exposure Compensation Act Amendments of 2000, P.L. 106-245, was enacted. Some of the widespread changes include new claimant populations, additional compensable diseases, lower radiation exposure thresholds, modified medical documentation requirements, and removal of certain disease restrictions. Pursuant to the 2000 Amendments, the Department was directed to issue implementing regulations. The Department published two related rulemakings in the Federal Register to implement the legislation.

Subsequent action by Congress required modification to those rulemakings. Therefore, the Department published a "final" rule in the Federal Register on March 23, 2004, which went into effect on April 22, 2004.

There are now five categories of claimants: uranium miners, uranium millers, ore transporters, downwinders, and on-site participants. Each category requires similar eligibility criteria: if claimants can demonstrate that they contracted a compensable disease after working or residing in a designated location for a specified period of time, they qualify for compensation.

The enactment of two pieces of legislation changed the funding sources for RECA claimants. The National Defense Authorization Act for FY 2005 requires that RECA Section 5 claimants (uranium miners, millers, and ore transporters) be paid out of the Department of Labor's (Labor) Energy Employees Occupational Illness Compensation Fund. The RECA Section 5 liability of \$316,993 as of March 30, 2004, was transferred to Labor during FY 2005. The RECA Fund began exclusively paying RECA Section 4 claimants (downwinders and onsite participants) in FY 2005. The Consolidated Appropriations Act, 2005, contains language that made funding for the RECA Trust Fund mandatory and indefinite beginning in FY 2006.

The OBDs recognized liabilities of \$535,838 and \$541,784 for estimated future benefits payable by the Department as of September 30, 2011 and 2010, respectively, to eligible individuals under the Act through FY 2022. The estimated liability is based on activity between FYs 2006 - 2011. Key factors in determining future liability are trends in the number of claims filed, trends in the percentage of claims adjudicated, and trends in the percentage of claims approved. These estimates are then discounted in accordance with the discount rates set by the Office of Management and Budget.

(Dollars in Thousands, Except as Noted)

Note 20. Reconciliation of Net Cost of Operations (proprietary) to Budget (formerly the Statement of Financing)

For the Fiscal Years Ended September 30, 2011 and 2010

		2011	 2010
Resources Used to Finance Activities			
Budgetary Resources Obligated			
Obligations Incurred	\$	9,554,691	\$ 9,546,213
Less: Spending Authority from Offsetting Collections and Recoveries		2,315,302	2,417,032
Obligations Net of Offsetting Collections and Recoveries	•	7,239,389	7,129,181
Less: Offsetting Receipts		777,312	691,754
Net Obligations		6,462,077	6,437,427
Other Resources			
Transfers-In/Out Without Reimbursement		(53,304)	(83,327)
Imputed Financing from Costs Absorbed by Others (Note 16)		221,611	163,195
Net Other Resources Used to Finance Activities		168,307	79,868
Total Resources Used to Finance Activities		6,630,384	6,517,295
Resources Used to Finance Items not Part of the Net Cost of			
Operations			
Net Change in Budgetary Resources Obligated for Goods, Services,			
and Benefits Ordered but not Yet Provided		374,626	107,989
Resources That Fund Expenses Recognized in Prior Periods (Note 21)		(12,236)	_
Budgetary Offsetting Collections and Receipts That do not			
Affect Net Cost of Operations		446,582	353,737
Resources That Finance the Acquisition of Assets		(97,791)	(76,341)
Total Resources Used to Finance Items not Part of the Net Cost			
of Operations		711,181	 385,385
Total Resources Used to Finance the Net Cost of Operations	\$	7,341,565	\$ 6,902,680

(Dollars in Thousands, Except as Noted)

Note 20. Reconciliation of Net Cost of Operations (proprietary) to Budget (formerly the Statement of Financing) (continued)

For the Fiscal Years Ended September 30, 2011 and 2010

	 2011	2010
Components of Net Cost of Operations That Will not Require or Generate Resources in the Current Period		
Components That Will Require or Generate Resources		
in Future Periods (Note 21)	\$ (43,907)	\$ 208,029
Depreciation and Amortization	48,988	29,939
Other	 9,987	(6,599)
Total Components of Net Cost of Operations That Will not Require or	 _	 _
Generate Resources	58,975	23,340
Total Components of Net Cost of Operations That Will not	 	
Require or Generate Resources in the Current Period	15,068	231,369
Net Cost of Operations	\$ 7,356,633	\$ 7,134,049

(Dollars in Thousands, Except as Noted)

Note 21. Explanation of Differences Between Liabilities not Covered by Budgetary Resources and Components of Net Cost of Operations Requiring or Generating Resources in Future Periods

Liabilities that are not covered by realized budgetary resources and for which there is not certainty that budgetary authority will be realized, such as the enactment of an appropriation, are considered liabilities not covered by budgetary resources. These liabilities totaling \$779,358 and \$789,355 on September 30, 2011 and 2010, respectively, are discussed in Note 10, Liabilities not Covered by Budgetary Resources. Decreases in these liabilities result from current year budgetary resources that were used to fund expenses recognized in prior periods. Increases in these liabilities represent unfunded expenses that were recognized in the current period. These increases, along with the change in the portion of exchange revenue receivables from the public, which are not considered budgetary resources until collected, represent components of current period net cost of operations that will require or generate budgetary resources in future periods. The changes in liabilities not covered by budgetary resources and receivables generating resources in future periods are comprised of the following:

For the Fiscal Years Ended September 30, 2011 and 2010

•		2011		2010
Resources that Fund Expenses Recognized in Prior Periods Decrease in Accrued Annual and Compensatory Leave Liabilities Other	\$	(1,534)	\$	-
Decrease in Contingent Liabilities		(4,738)		_
Decrease in Other Unfunded Employment Related Liabilities		(18)		-
Decrease in RECA Liabilities		(5,946)		
Total Other		(10,702)		_
Total Resources that Fund Expenses Recognized in Prior Periods	\$	(12,236)	\$	-
Components of Net Cost of Operations That Will Require or Generate Resource	es in	Future Per	iods	
Increase in Accrued Annual and Compensatory Leave Liabilities	\$	-	\$	4,855
(Increase)/Decrease in Exchange Revenue Receivable from the Public		(46,146)		(2,509)
Other				
Increase in Actuarial FECA Liabilities		1,724		2,518
Increase in Accrued FECA Liabilities		515		292
Increase in Contingent Liabilities		-		4,738
Increase in Other Unfunded Employment Related Liabilities		-		186
Increase in RECA Liabilities		-		197,949
Total Other		2,239		205,683
Total Components of Net Cost of Operations That Will Require				
or Generate Resources in Future Periods	\$	(43,907)	\$	208,029

The increase in Exchange Revenue Receivable from the Public varies from the balance sheet as a result of the UST Fees Receivable which has no associated budgetary accounts.

(Dollars in Thousands, Except as Noted)

Note 22. Change in Accounting Principle

Based upon guidance received from the U.S. Department of Treasury in FY 2011, the OBDs has changed its method of reporting for Debt Collection Management miscellaneous receipts, which as of September 30, 2011 totaled \$618,814. This change in method of reporting results in a change in accounting principle, which OBDs is applying prospectively beginning with FY 2011. The cumulative amount of miscellaneous receipts from prior years that were reported as Other Liabilities (Note 12) will no longer be reported in the Consolidated Balance Sheet, and will be reflected in the Statement of Custodial Activity as Transfers to the Treasury General Fund.

This page intentionally left blank.

Required Supplementary Information Unaudited

For the Fiscal Year Ended Septmember 30, 2011 Combining Statements of Budgetary Resources Required Supplementary Information Offices, Boards and Divisions U. S. Department of Justice

Dollars in Thousands		ΓA	NLA	Earmarked	WCF	Combined
Budgetary Resources						
Unobligated Balance, Brought Forward, October 1	-	233,698 \$	411,540 \$	20,859 \$	263,856 \$	929,953
Recoveries of Prior Year Unpaid Obligations		128,668	73,951	3,864	•	206,483
Budget Authority Appropriations Received		3,170,634	3,794,365	290,996		7,255,995
Spending Authority from Offsetting Collections Examely Collected Collected		561 253	120 568	205 504	1 308 781	2 005 106
Conceins Receivables from Federal Sources		29,262	35,236	1,286	(22,148)	43,636
Clauge in Ominica Coucas Advance Received from Federal Sources Without Advance from Federal Sources		(1,684)	(6,466)	- (110)	- 10 343	(8,150)
Subtotal Budget Authority		3,784,571	3,895,510	387,757	1,296,976	9,364,814
Nonexpenditure Transfers, Net, Anticipated and Actual		(4,573)	(183,249)		113,734	(74,088)
Temporarily not Available Pursuant to Public Law		•		(439)		(439)
Permanently not Available		(13,842)	(17,541)	(326)	(26,000)	(57,709)
Total Budgetary Resources	€	4,128,522 \$	4,180,211 \$	411,715 \$	1,648,566 \$	10,369,014

LA - Legal Activities provides for the legal activities of the US Department of Justice, including the Antitrust, Civil, Civil Rights, Criminal, Environment and Natural Resources, and Tax Divisions NLA - Non Legal Administration provides the resources for the programs and operations of the Attorney General, the Deputy Attorney General, the Associate Attorney General, their immediate Offices,

several senior policy offices, and certain activities of the Justice Management Division

Earmarked - Funds identified as earmarked relate specifically to activities of the US Trustees and Antitrust Division

WCF - Working Capital Fund provides a centralized performance of common administrative services for the Department

U. S. Department of Justice
Offices, Boards and Divisions
Required Supplementary Information
Combining Statements of Budgetary Resources (continued)
For the Fiscal Year Ended Septmember 30, 2011

Dollars in Thousands		ГА	NLA	Earmarked	WCF	Combined
Status of Budgetary Resources						
Obligations Incurred Diagram	€	3,186,295 \$	3,779,439 \$	293,576 \$. 000	7,259,310
Nethrousaobe Total Obligations Incurred		3,852,601	3,970,670	390,512	1,340,908	9,554,691
Unobligated Balance - Available Apportinged Tracklismed Polymore Available		139,269	153,502	3,786	257,463	554,020
Chongaeu balance not Avanable Total Status of Budgetary Resources	€	4,128,522 \$	4,180,211 \$	411,715 \$	1,648,566 \$	10,369,014
Change in Obligated Balance						
Obligated Balance, Brought Forward, October 1 Umaid Oblications	€.	883 299	3 520 245 \$	\$ 62.739	428 178 \$	4 874 461
Less: Uncollected Customer Payments from Federal Sources	+					794,774
Total Unpaid Obligated Balance, Brought Forward, October 1		555,219	3,345,938	39,890	138,640	4,079,687
Obligations Incurred, Net		3,852,601	3,970,670	390,512	1,340,908	9,554,691
Less: Gross Outlays		3,673,230	4,215,266	389,640	1,380,384	9,658,520
Less: Recoveries of Prior Year Unpaid Obligations, Actual		128,668	73,952	3,863		206,483
Change in Uncollected Customer Payments from Federal Sources		(54,368)	21,957	(1,167)	11,805	(21,773)
Obligated Balance, Net - End of Period		034	3 201 606	90.740	300	2 5 6 4 140
Uess: Uncollected Customer Payments from Federal Sources		382,448	152.349	4.016	277.734	816.547
Total Unpaid Obligated Balance, Net - End of Period	ዏ	551,554 \$	3,049,347 \$	35,732 \$	110,969 \$	3,747,602
Net Outlays						
Gross Outlays	↔	3,673,230 \$	4,215,266 \$	389,640 \$	1,380,384 \$	9,658,520
Less: Offsetting Collections Less: Distributed Offsettine Receipts		559,568	123,103	95,594	1,308,781	2,087,046
Total Net Outlays	∽	3,113,662 \$	4,025,169 \$	26,315 \$	(370,984) \$	6,794,162

For the Fiscal Year Ended Septmember 30, 2010 Combining Statements of Budgetary Resources Required Supplementary Information Offices, Boards and Divisions U. S. Department of Justice

Dollars in Thousands		ГА	NLA	Earmarked	WCF	Combined
Budgetary Resources						
Unobligated Balance, Brought Forward, October 1	↔	213,894 \$	148,538 \$	35,922 \$	255,630 \$	653,984
Recoveries of Prior Year Unpaid Obligations		108,684	67,226	2,645	47,084	225,639
Budget Authority						
Appropriations Received Spending Authority from Offsetting Collections		3,102,094	4,178,309	309,562		7,589,965
Collected		588,424	194.080	75.968	1.277.160	2.135.632
Change in Receivables from Federal Sources		6,032	(6,611)	2,133	(46,263)	(44,709)
Advance Received		4,388	3,132		•	7.520
Without Advance from Federal Sources		(6,706)	105,356	82	(5,782)	92,950
Subtotal Budget Authority		3,694,232	4,474,266	387,745	1,225,115	9,781,358
Nonexpenditure Transfers, Net, Anticipated and Actual		(11,083)	(198,526)		75,097	(134,512)
Permanently not Available		(849)	(40,020)	(9,434)		(50,303)
Total Budgetary Resources	€	4,004,878 \$	4,451,484 \$	416,878 \$	1,602,926 \$	10,476,166

LA - Legal Activities provides for the legal activities of the U S Department of Justice,

including the Antitrust, Civil, Civil Rights, Criminal, Environment and Natural Resources, and Tax Divisions NLA - Non Legal Administration provides the resources for the programs and operations of the Attorney General,

the Deputy Attorney General, the Associate Attorney General, their immediate Offices,

several senior policy offices, and certain activities of the Justice Management Division

Earmarked - Funds identified as earmarked relate specifically to activities of the US Trustees and Antitrust Division

WCF - Working Capital Fund provides a centralized performance of common administrative services for the Department

^{- 80 -}

U. S. Department of Justice
Offices, Boards and Divisions
Required Supplementary Information
Combining Statements of Budgetary Resources (continued)
For the Fiscal Year Ended Septmember 30, 2010

Dollars in Thousands		ΓĄ	NLA	Earmarked	WCF	Combined
Status of Budgetary Resources						
Obligations Incurred Direct	5 6	3.159.040 \$	3.851.006	317.780 \$	5	7.327.826
Reimbursable	÷				1,339,070	2,218,387
Total Obligations Incurred		3,771,180	4,039,944	396,019	1,339,070	9,546,213
Unobigated balance - Available Apportioned		97,943	354,452	3.574	211,447	667,416
Unobligated Balance not Available		135,755	57,088	17,285	52,409	262,537
Total Status of Budgetary Resources	æ	4,004,878 \$	4,451,484 \$	416,878 \$	1,602,926 \$	10,476,166
Change in Obligated Balance						
Obligated Balance, Brought Forward, October 1						
Unpaid Obligations	\$	851,763 \$	3,422,339 \$	48,977 \$	448,523 \$	4,771,602
Less: Uncollected Customer Payments from Federal Sources		328,755	75,562	634	341,582	746,533
Total Unpaid Obligated Balance, Brought Forward, October 1		523,008	3,346,777	48,343	106,941	4,025,069
Obligations Incurred, Net		3,771,180	4,039,944	396,019	1,339,070	9,546,213
Less: Gross Outlays		3,630,960	3,874,814	399,611	1,312,330	9,217,715
Less: Recoveries of Prior Year Unpaid Obligations, Actual		108,685	67,225	2,645	47,084	225,639
Change in Uncollected Customer Payments from Federal Sources		674	(98,745)	(2,215)	52,045	(48,241)
Obligated Balance, Net - End of Period						
Unpaid Obligations		883,299	3,520,242	42,740	428,180	4,874,461
Less: Uncollected Customer Payments from Federal Sources		328,082	174,305	2,849	289,538	794,774
Total Unpaid Obligated Balance, Net - End of Period	æ	555,217 \$	3,345,937 \$	39,891 \$	138,642 \$	4,079,687
Net Outlays						
Gross Outlays	↔	3,630,961 \$	3,874,814 \$	399,611 \$	1,312,329 \$	9,217,715
Less: Offsetting Collections		592,812	197,213	75,968	1,277,159	2,143,152
Less: Distributed Offsetting Receipts		1	52,142	278,016	361,596	691,754
Total Net Outlays	€	3,038,149 \$	3,625,459 \$	45,627 \$	(326,426) \$	6,382,809
•						